

# Courses Recommendation System

أكاديمية منشآت

منشآت  
monsha'at  
الهيئة العامة للمنشآت الصغيرة والمتوسطة  
Small & Medium Enterprises General Authority

# Outlines:

- Introduction.
- Approach.
- The result.
- Challenges.



# Introduction

The explosive growth in the amount of available information, and the number of visitors to the Internet has created a potential challenge of information overload which hinders timely access to items of interest. This has increased the demand for recommender systems more than ever before.



# Introduction




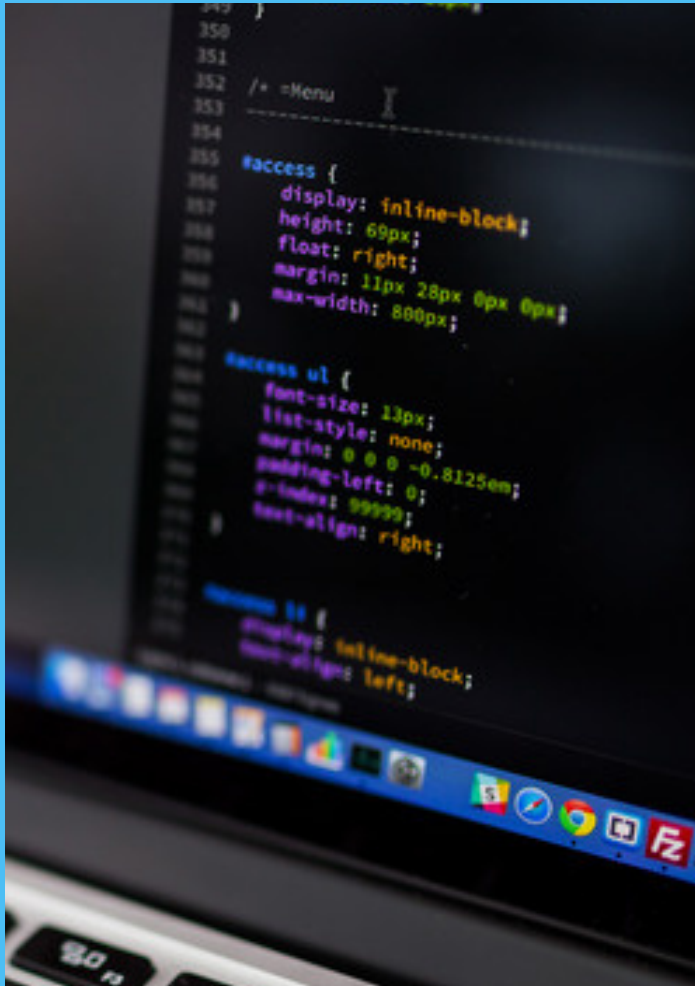
Recommender systems are information filtering systems that deal with the problem of information overload by filtering vital information fragment out of a large amount of dynamically generated information according to the user's preferences, interest, or observed behaviour about the item.



# Problem statement

The students may face difficulties to choose appropriate courses or search for courses based on their interest, and this may time consuming.

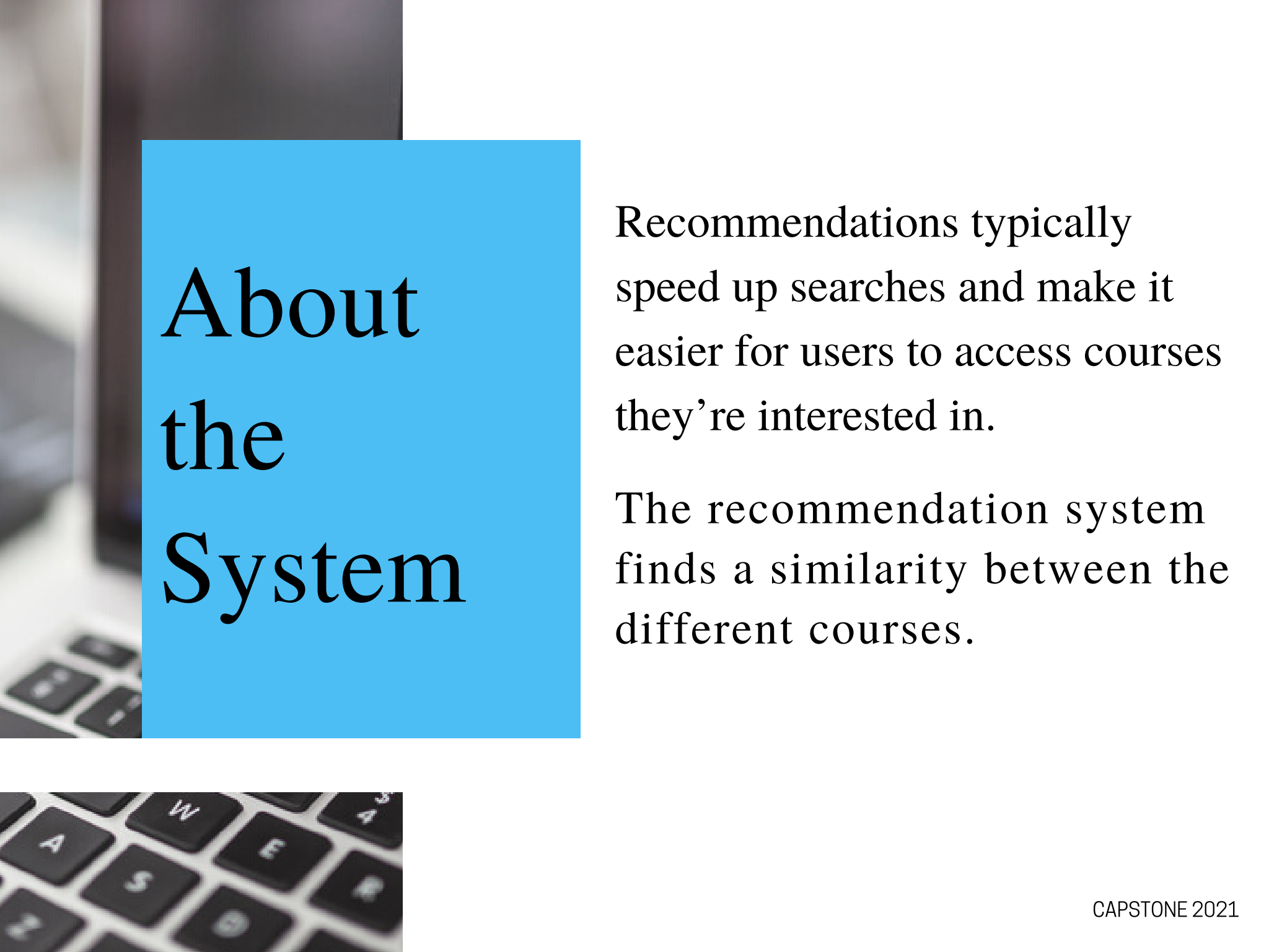




# Solution

To cope with this issue, the solution is recommender system helps the student by provides a finding the relevant suggestions to the students.

This process done through a filtering based on the student interests.

The background of the slide features a blurred image of a laptop. The top left shows the dark screen, and the bottom left shows the white keys of the keyboard, including the 'A', 'S', 'W', 'E', 'R', and 'P' keys.

# About the System

Recommendations typically speed up searches and make it easier for users to access courses they're interested in.

The recommendation system finds a similarity between the different courses.

# Work Approach



## Step 1: Organizing the Data

- Monshaat Academy Dataset

## Step 2: Cleaning the data

- selecting the relevant columns
- filter the dataset
- drop duplicates
- There are no missing values so we didn't have the deal with that

## Step 3: EDA

- Explore dataset
- Understanding data using visualization

## Step 4: Modeling

- Used different models
- The best model is the LightFM

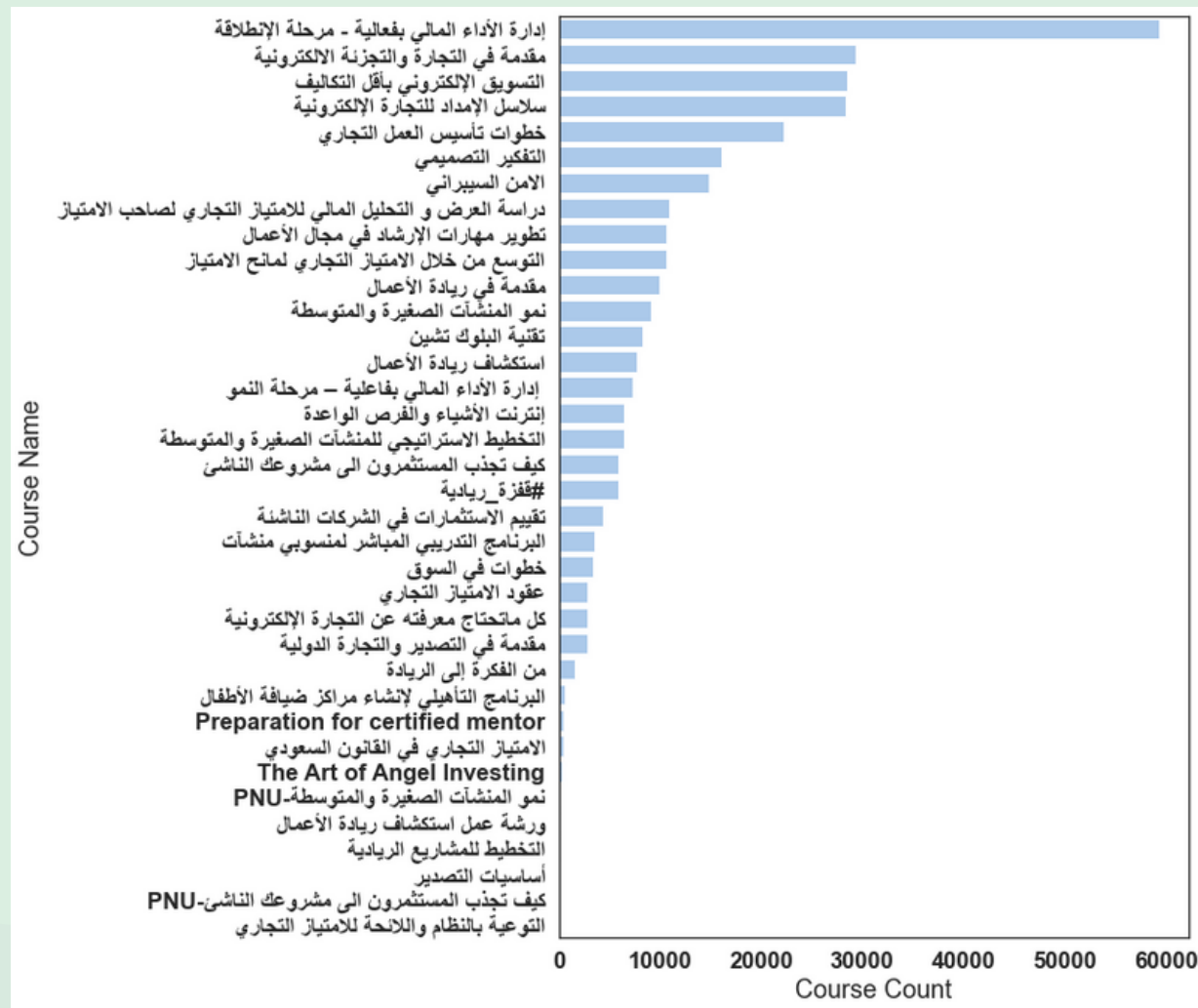
## Step 5: Building the Recommender System

- Present our model result as a web application

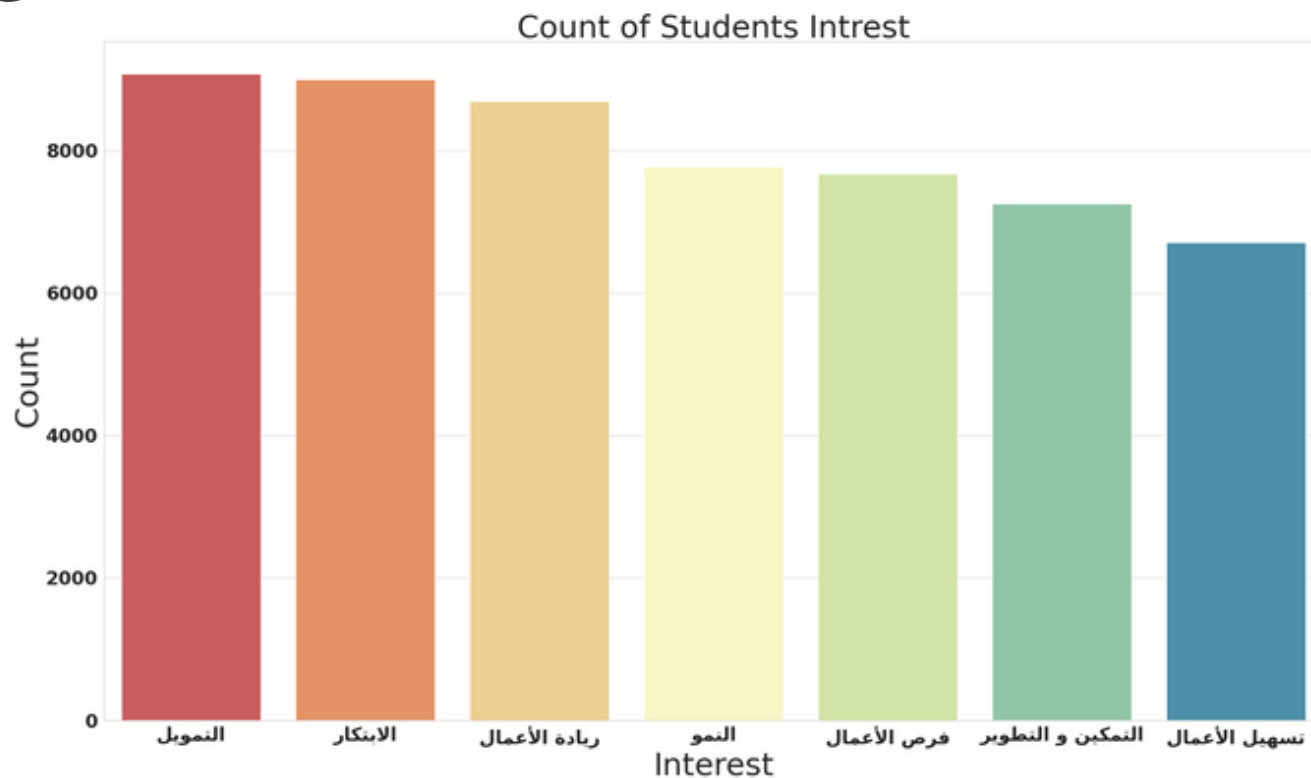


# DATA VISUALIZATION

## UNDERSTANDING MONSHAAT ACADEMY DATASET IN STEP 3 EDA AS FOLLOWING:

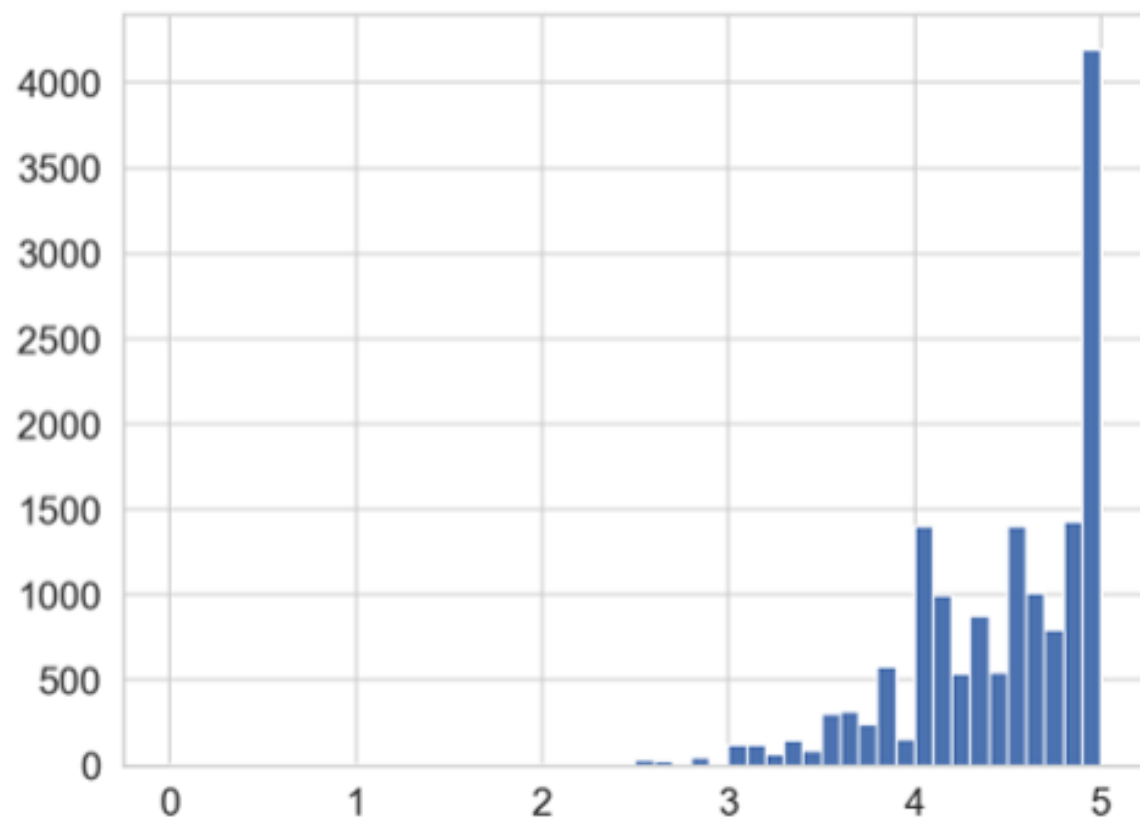


# Student Interest



# Rate Score

The Avrage of Number Rate Score





# Model

Find the best recommendation model

- *k-mean clustering*
- *User-based Collaborative Filtering using Nearest Neighbors*
- *LightFM*

# LightFM

- LightFM is a hybrid model that incorporates both content-based recommendations and the transfer learning of collaborative filtering methods.
- In this hybride model, we don't need to use Evaluate Matrix

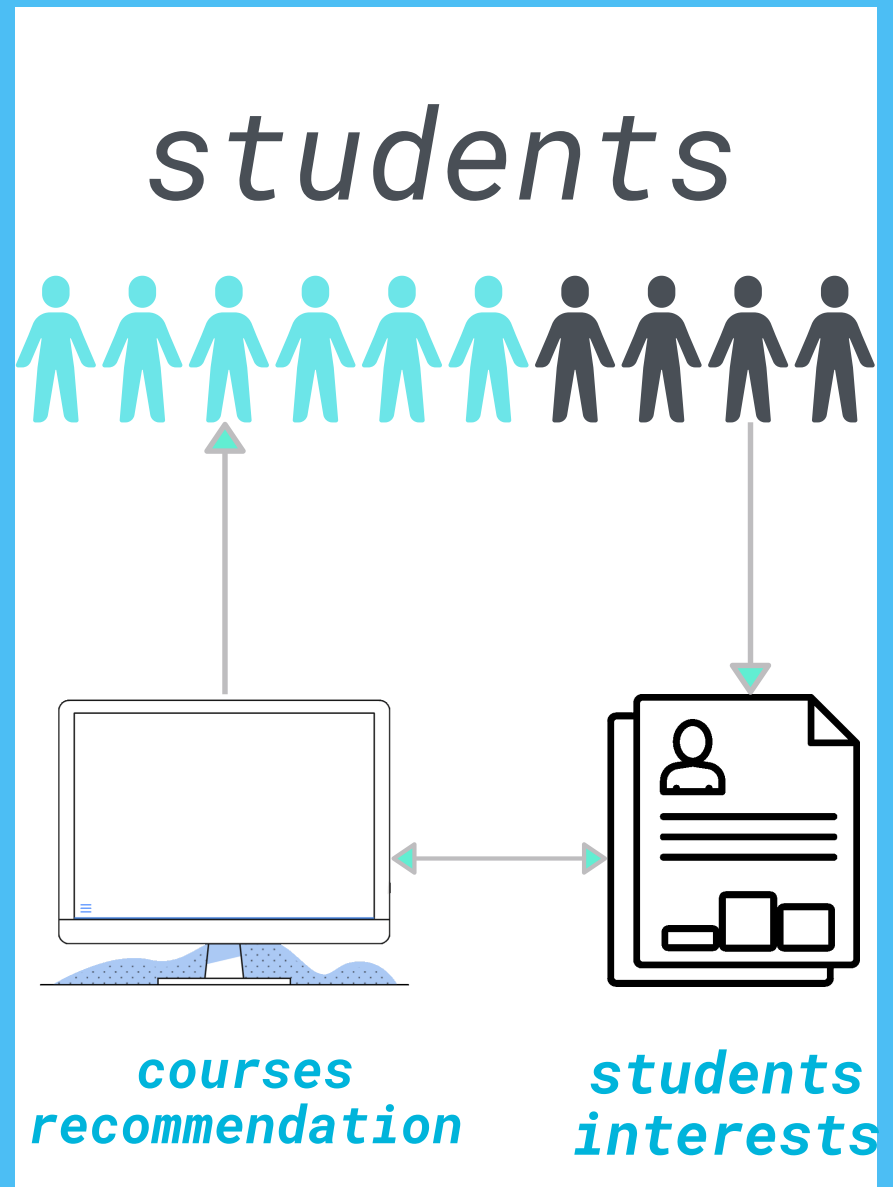


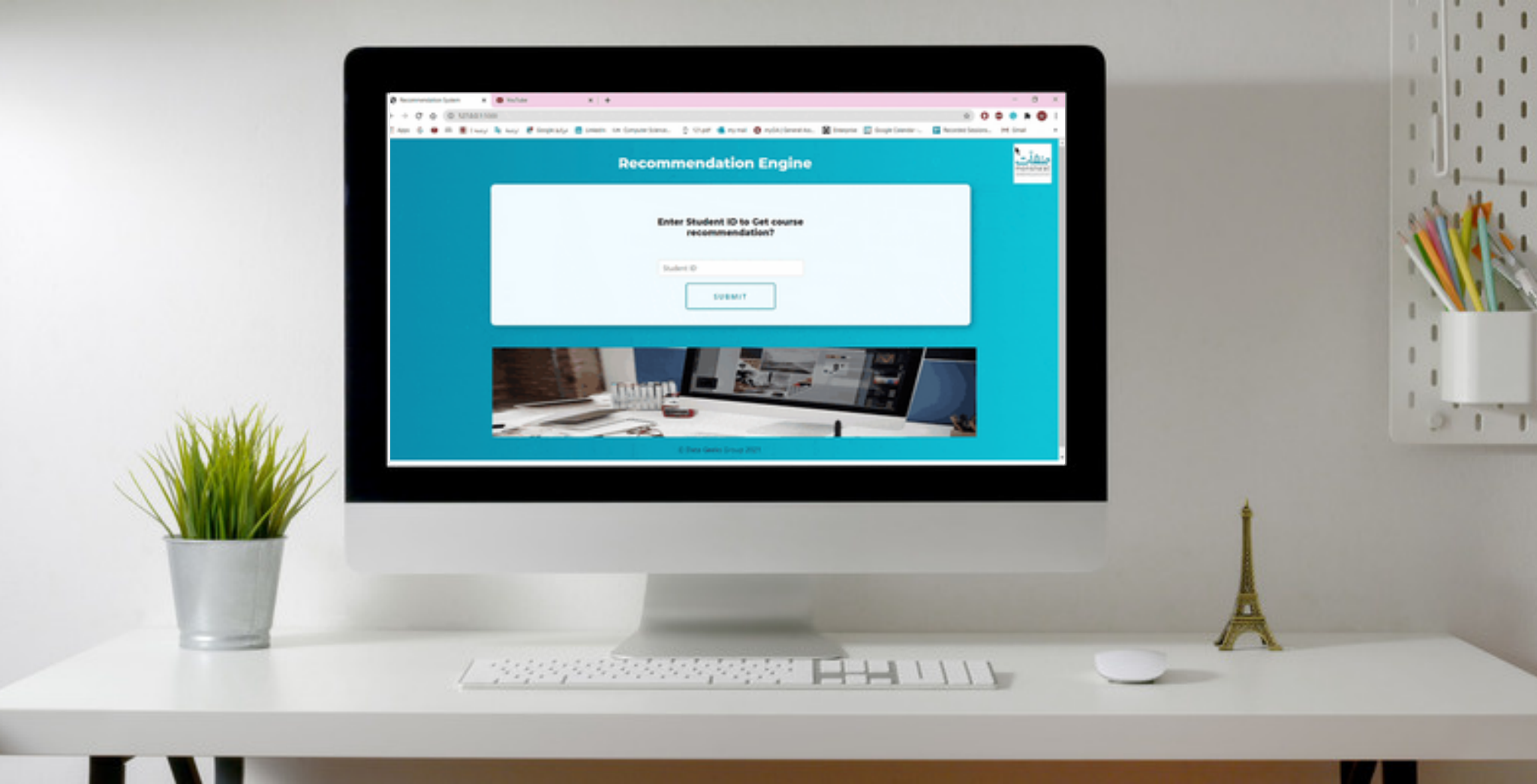


# Building Recommender System Web Application

## Based on Students interest

- create an application using Flask to be deployed in the cloud.





# DEMO

Our Recommender Engine Search by Student ID to recommend 5 Courses name related to his/her Interest

# Challenges:

1. Converting interests from words to numbers
2. Evaluate the model
3. Dealing with flask



## Converting interests from words to numbers

the Interests wrote in word, But the model deals with numbers only. we searched for a tool to give each interest an ID and we find `LabelEncoder()` from sklearn library

## Evaluate the model

LightFM is a hybrid model. This means it's difficult to evaluate it, But we tried to see some student interest and what's the model recommends to them and evaluate the result.

# Dealing with flask

when we work on flask, we faced some problems. like :

We encountered a problem with linking the site to the form, but with research and learning, we were able to solve the problem.

When we try to refresh the page, it goes to another student without us asking to enter an ID.

We also noticed that the entry "Student ID" accepts letters, and we've solved JavaScript to confirm that the entry is a number.







# Future Work

The future work will be dedicated to improved techniques and algorithms for the recommendation. In addition to that using more data and features including more information to help in courses suggestion to the students.

A grayscale photograph of a desk setup. In the foreground, a white computer keyboard is visible. To the left of the keyboard is a white mug. A hand is resting on the desk to the right of the keyboard. A thin blue vertical bar is positioned to the left of the text. The text "THANK YOU" is written in large, bold, white capital letters across the center of the image.

**THANK YOU**

# About Us



## Group Members

Name: Modhi Almannaa

Email: modhi.18@hotmail.com

Name: Shahad Almangor

Email: shtm7windows@gmail.com

Name: Rehab Alharbi

Email: rehab-alharbi@outlook.com