

# ROAD ACCIDENT ANALYSIS

Road Surface Conditions  
All

Weather Conditions  
All



CY Accident

144K

-11.70%

CY Casualties

196K

-11.89%

CY Fatal Casualties

3K

-33.29%

CY Serious Casualties

27K

-16.18%

CY Slight Casualties

166K

-10.65%

## Casualties by Vehicle Type



Agricultural

399



Bike

15610



Bus

6573



Car

155804



Others

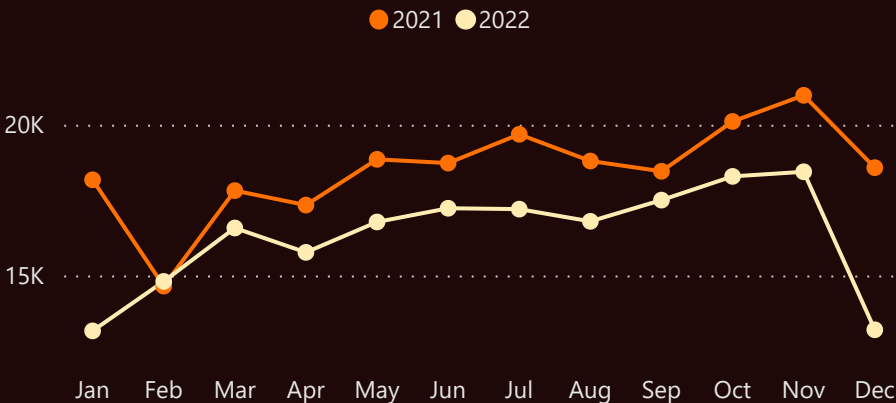
1446



Van

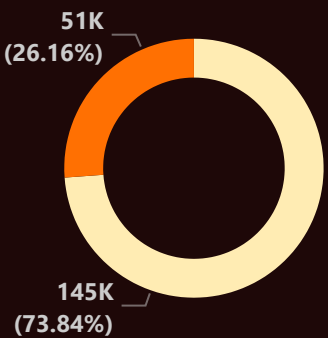
15905

## CY Casualties vs PY Casualties Monthly Trend

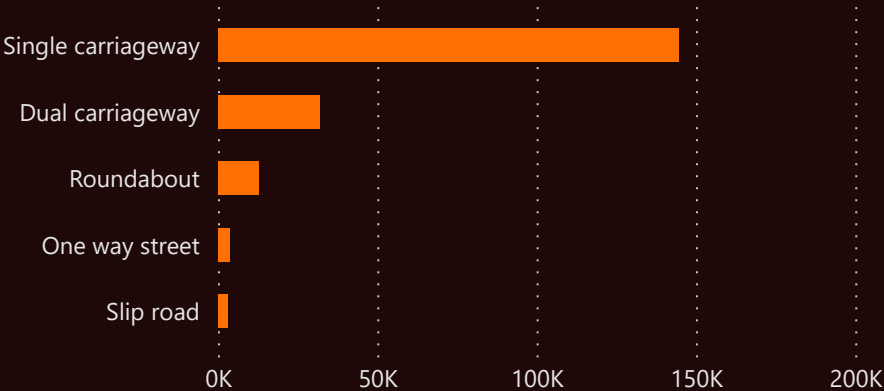


## Casualties by Light Condition

● Daylight ● Dark

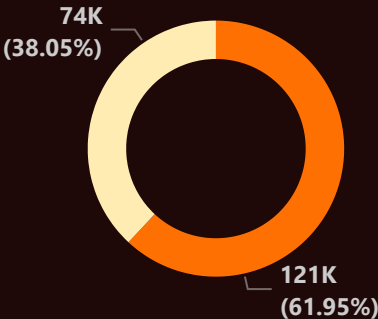


## Casualties by Road Type



## Casualties by Urban/Rural

● Urban ● Rural



## Casualties by Location

