

blinKit

India's Last Minute App

FILTER PANEL

Outlet Location Type

All

Outlet Size

All

Item Type

All



\$1.20M

TOTAL SALES



3.9

AVG RATING



\$141

AVG SALES



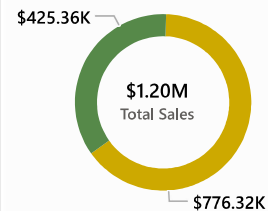
8523

NO OF ITEMS



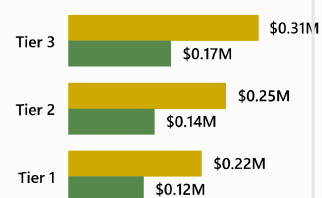
FAT CONTENT

Low Fat Regular

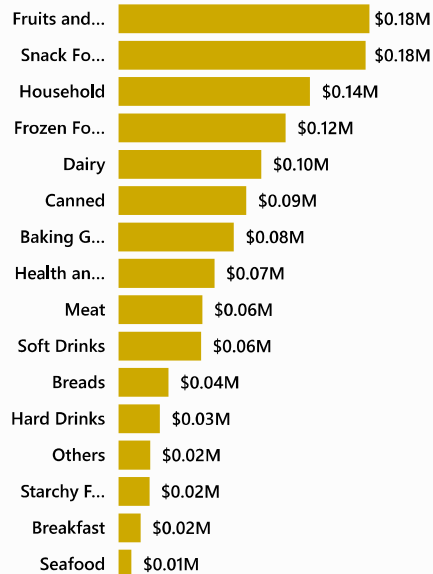


FAT BY OUTLATE

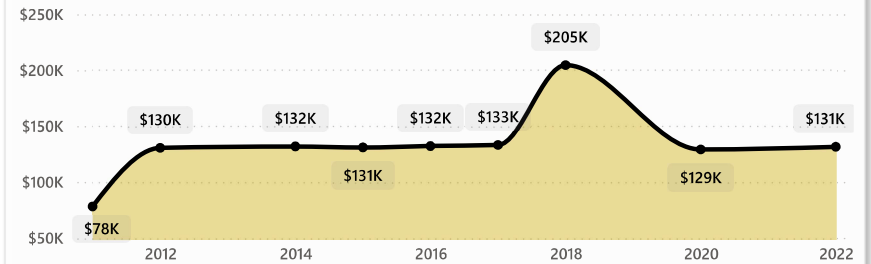
Low Fat Regular



ITEM TYPE

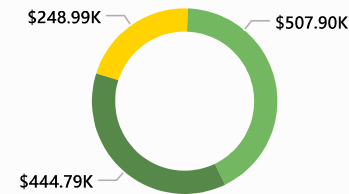


OUTLET ESTABLISHMENT

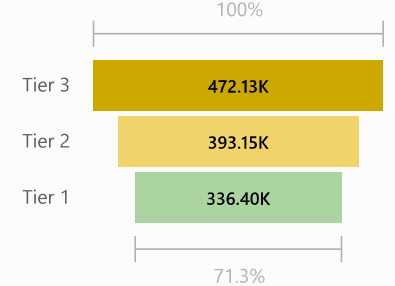


OUTLET SIZE

Medium Small High



OUTLET LOCATION



OUTLET TYPE

Outlet Type	Total Sales	Avg Sales	No of Items	Avg Rating	Item Visibility
Grocery Store	\$151.94K	\$140	1083	4	0.10
Supermarket Type1	\$787.55K	\$141	5577	4	0.06
Supermarket Type2	\$131.48K	\$142	928	4	0.06
Supermarket Type3	\$130.71K	\$140	935	4	0.06