

Super Store Sales Dashboard

Region

Central

East

South

West

Sales

1.6M

Profit

175K

Quantity

22K

Avg. Delivery

4

Sum of Sales by Month and Year

Year ● 2019 ● 2020

Sum of Sales

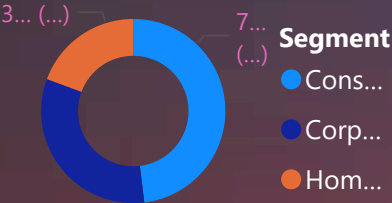
January February March April May June July August September October November December

Sum of Profit by State


NORTH AMERICA

Microsoft Bing © 2024 Microsoft Corporation

Sum of Sales by Segment



Sum of Sales by Category




Sum of Profit by Month and Year

Year ● 2019 ● 2020

Sum of Profit

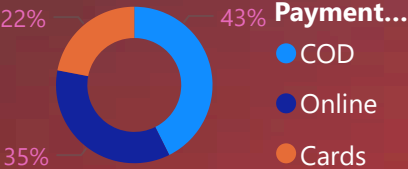
January February March April May June July August September October November December

Sum of Sales by Sub-Category

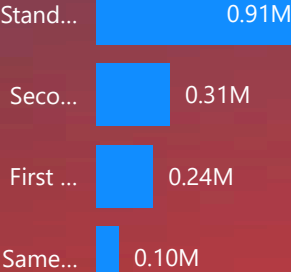


Sum of Sales

Sum of Sales by Payment Mode



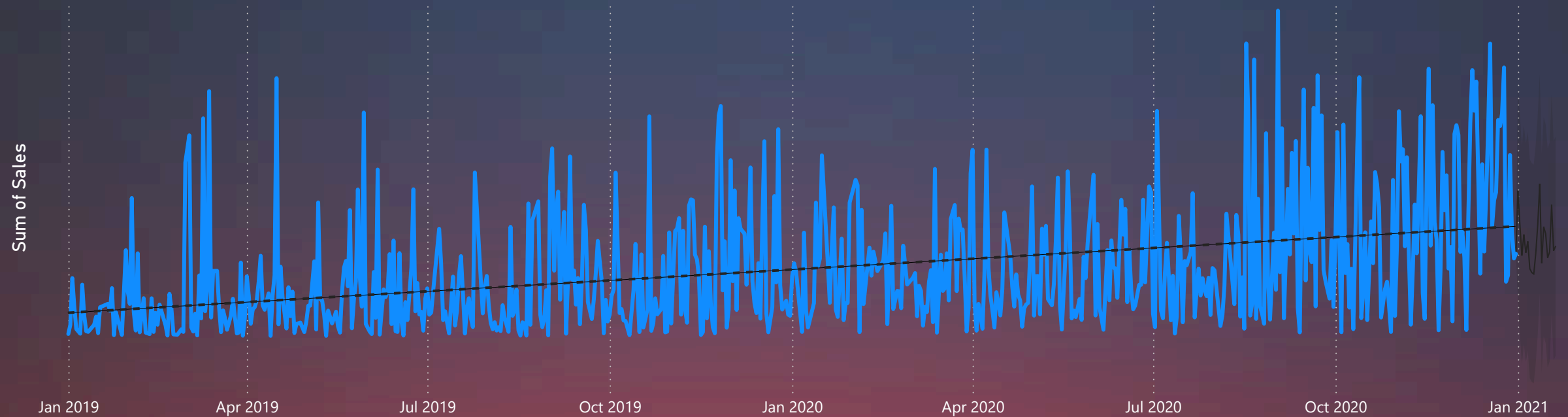
Sum of Sales by Ship Mode



Sum of Sales

Forecast in the basis of past Analysis

Sum of Sales by Order Date



Sum of Total Sales by Order Date

