

Credit Card Transaction Report

Revenue
55M

Transaction Amt
45M

Total Interest
7.84M

Trans Count
656K

Q4

Q3

Q2

Q1

week_start_date

All

Silver

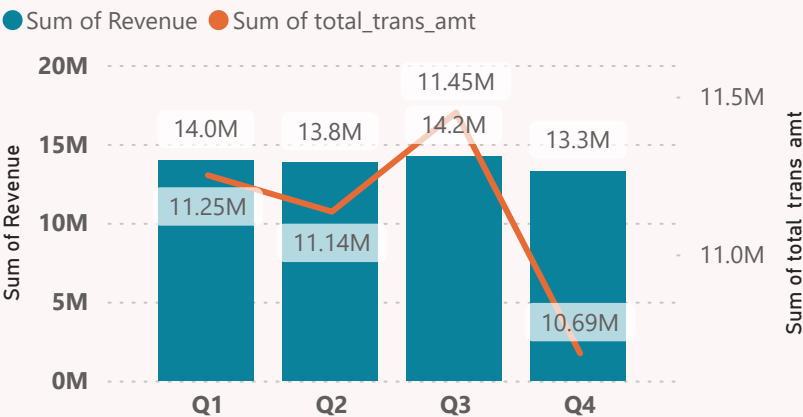
Blue

Gold

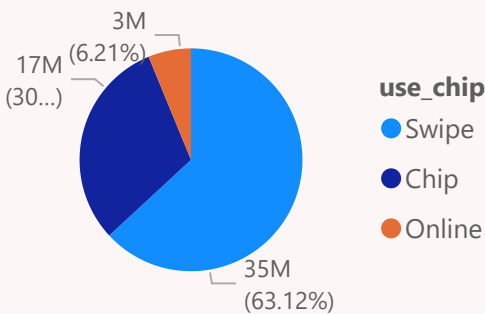
Platinum

card_category	Sum of Revenue	Sum of total_trans_amt	Sum of interest_earned
Blue	46139398	36957875	64,95,887.74
Silver	5586332	4586746	8,12,081.28
Gold	2454072	2024078	3,73,784.16
Platinum	1135608	953314	1,61,629.05
Total	55315410	44522013	78,43,382.23

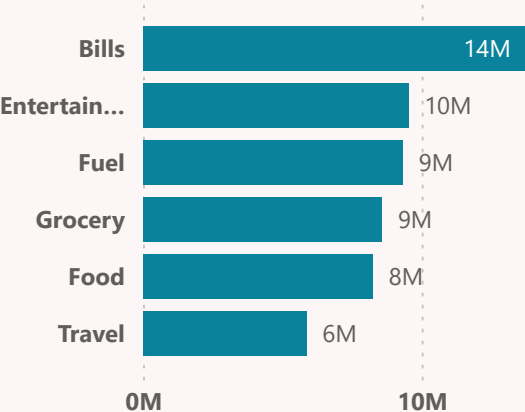
QTR Revenue and total trans count



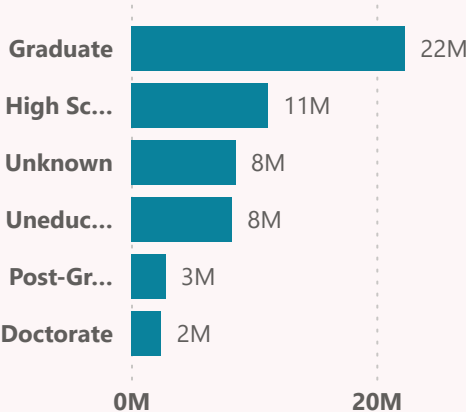
Revenue by job_type



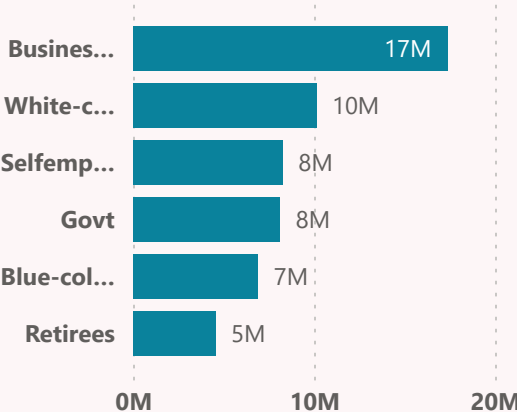
Revenue by exp_type



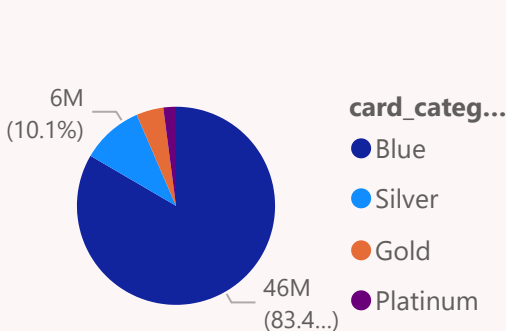
Revenue by edu_type



Revenue by job_type



Revenue by Card_type



Credit Card Customer Report

Revenue
55M

Transaction Amt
45M

Total Income
576M

CSS
3.19

Q4

Q3

Q2

Q1

week_start_date

All

M

30M

F

25M

Silver

Blue

Gold

Platinum

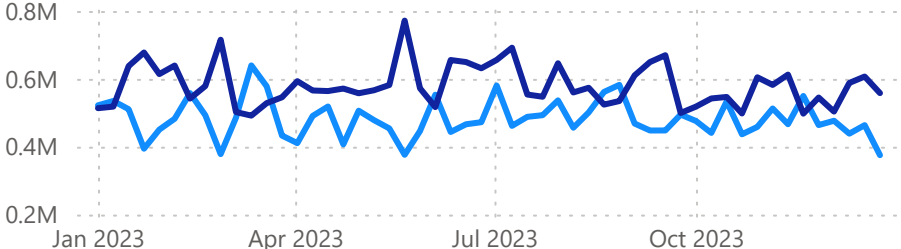
Swipe

Online

Chip

Sum of Revenue by Year, Month, Day and gender

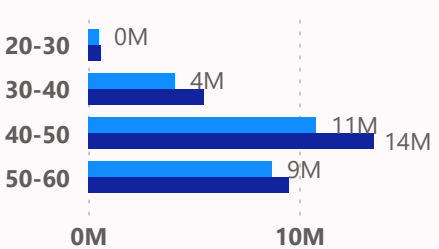
gender ● F ● M



customer_job	Sum of Revenue	Sum of interest_earned	Sum of income
Blue-collar	6904279	9,52,800.57	72262158
Businessman	17387832	25,39,390.31	186959919
Govt	8111701	11,60,016.37	88773989
Retirees	4535184	6,30,359.24	48675030
Selfemployeed	8261758	11,19,741.81	75313288
White-collar	10114656	14,41,073.93	103930055
Total	55315410	78,43,382.23	575914439

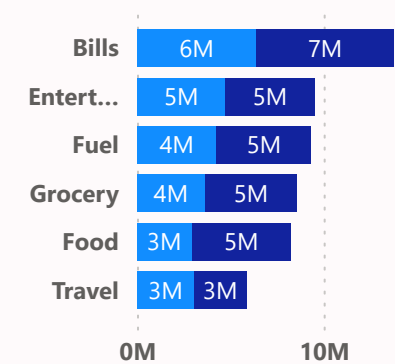
Revenue by Age_grp

● F ● M



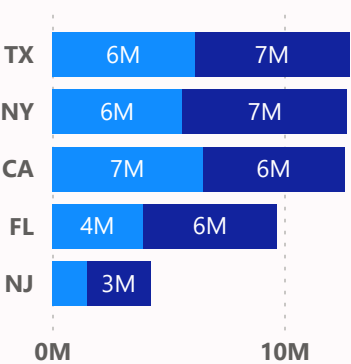
Revenue by exp_type

● F ● M



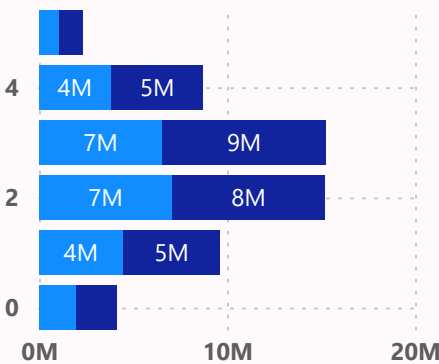
Revenue by state

● F ● M



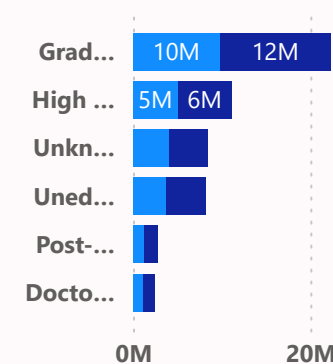
Dependent Cnt

● F ● M



Revenue by edu

● F ● M



Revenue by Marital Status

● F ● M

