

# Credit Card Transaction Report

55.32M

Sum of Revenue

7.84M

Sum of Intere...

45M

Sum of Total\_...

656K

Sum of Total\_...

Card_Category	Sum of Interest_Earned	Sum of Total_Trans_Amt	Sum of Revenue
Blue	64,95,887.74	36957875	46139521
Silver	8,12,081.28	4586746	5586343
<b>Total</b>	<b>78,43,382.23</b>	<b>44522013</b>	<b>55315545</b>

Silver

Blue

Gold

Platinum

Q4

Q3

Q2

Q1

Week\_Start\_Date

All

Swipe

Online

Chip

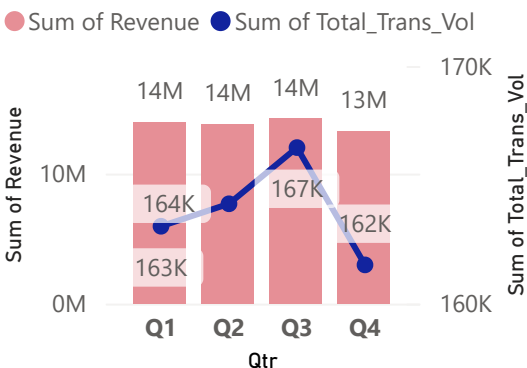
Silver

Blue

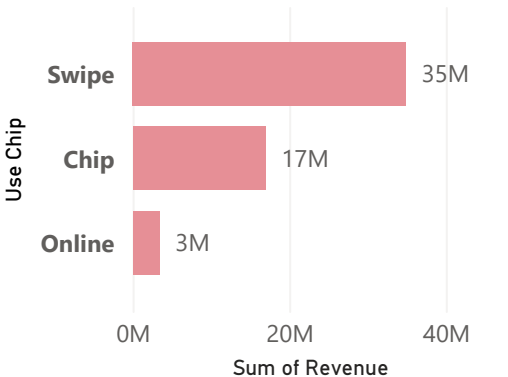
Gold

Platinum

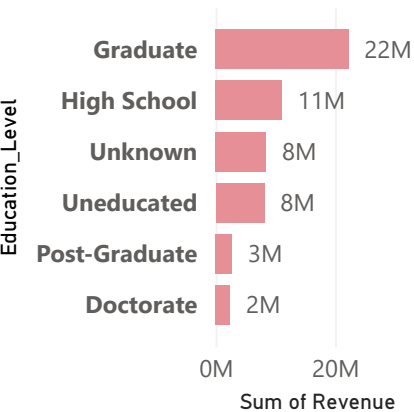
Sum of Revenue and Sum of Total\_Trans\_Vol by Qtr



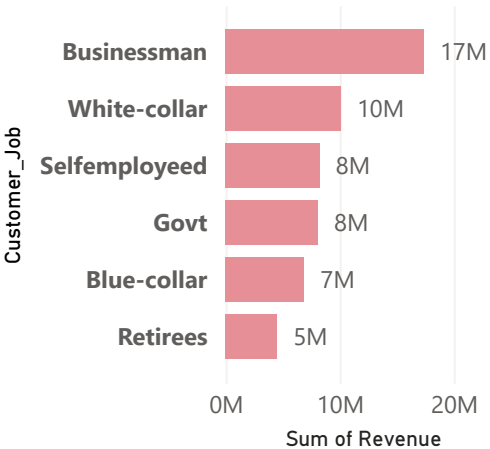
Sum of Revenue by Use Chip



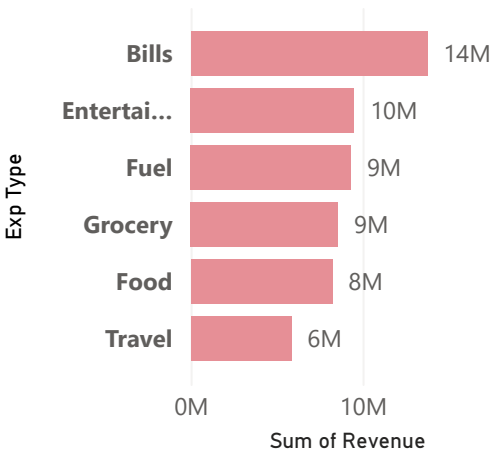
Sum of Revenue by Education\_Level



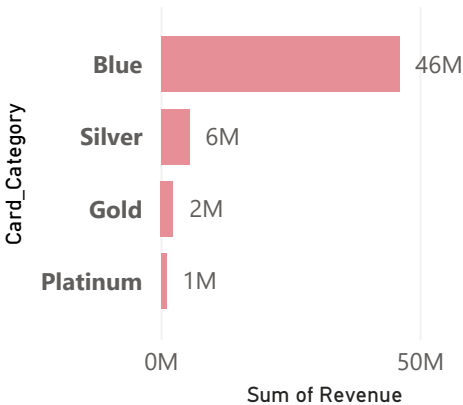
Sum of Revenue by Customer\_Job



Sum of Revenue by Exp Type



Sum of Revenue by Card\_Category



# Credit Card Customer Report

55M

Sum of Revenue

8M

Sum of Interest\_Earned

576M

Sum of Income

3.19

Average of Cust\_...

M

F

Silver

Blue

Gold

Platinum

Q4

Q3

Q2

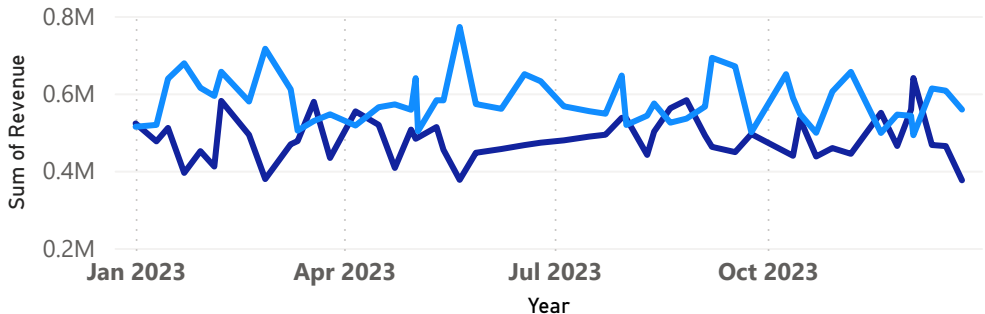
Q1

Week\_Start\_Date

All

### Sum of Revenue by Year, Month, Day and Gender

Gender ● F ● M



### Sum of Revenue by Marital\_Status

Marital\_Status

Married

Single

Unkn...

0M

20M

Sum of Revenue

Customer_Job	Sum of Income	Sum of Revenue	Sum of Interest_Earned
Blue-collar	72262158	6904307	9,52,800.57
Businessman	186959919	17387850	25,39,390.31
Govt	88773989	8111727	11,60,016.37
Retirees	48675030	4535195	6,30,359.24
Selfemployed	75313288	8261781	11,19,741.81
White-collar	103930055	10114685	14,41,073.93
<b>Total</b>	<b>575914439</b>	<b>55315545</b>	<b>78,43,382.23</b>

### Sum of Revenue by Education\_Level

Education\_Level

Graduate

High Sch...

Unknown

Uneducat...

Post-Gra...

Doctorate

0M

20M

Sum of Revenue

### Sum of Revenue by Age\_group

Age\_group

40-50

50-60

30-40

60+

20-30

0M

20M

Sum of Revenue

### Sum of Revenue by state\_cd

state\_cd

TX

NY

CA

FL

NJ

IL

MI

IA

0M

10M

Sum of Revenue

### Sum of Revenue by income\_group

income\_group

HIGH

MED

LOW

0M

20M

Sum of Revenue