

Credit Card Customer Report

Average of client_num by qtr

Q4	Q3	Q2	Q1
806.45M	734.04M	715.38M	710.63M

week_start_d... 

All 

57M

Total Interest

7.98M

Total Income

588M

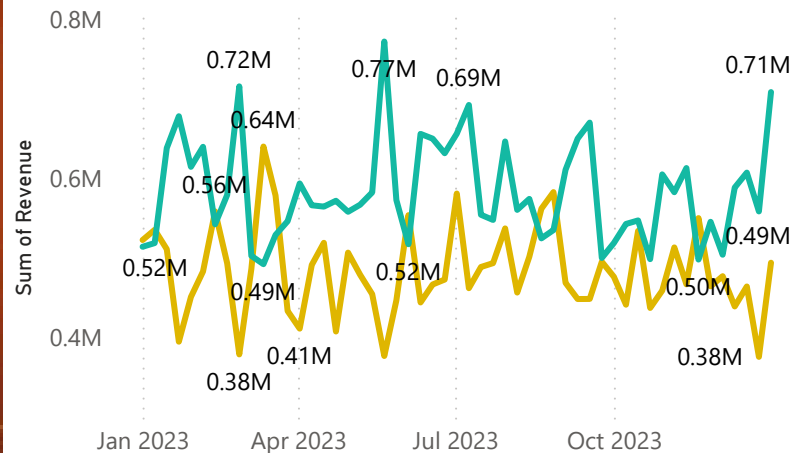
CSS

3.19

M
31M

F
26M

Revenue Vs Gender



Sum of income	customer_job	Sum of Revenue	Sum of interest_earned
---------------	--------------	----------------	------------------------

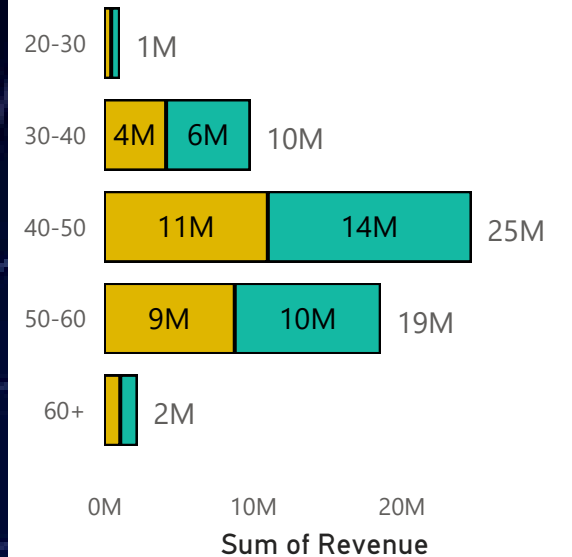
105618475	White-collar	10283124	14,64,690.92
77659931	Selfemployed	8542826	11,41,510.40
49619308	Retirees	4617448	6,41,692.22
90834727	Govt	8335534	11,82,230.84
190350431	Businessman	17697472	25,84,604.01

587599783

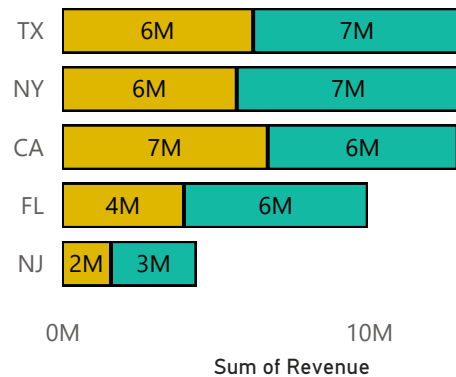
56517011

79,82,479.81

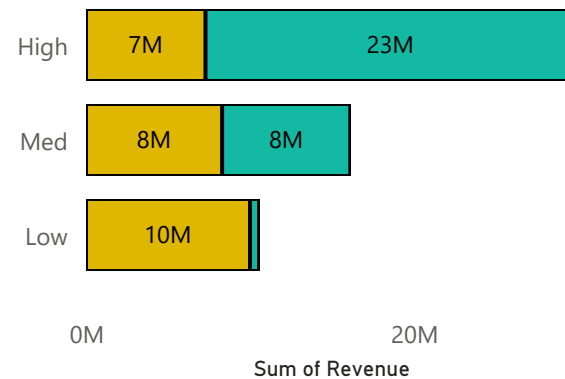
Revenue by Age Group



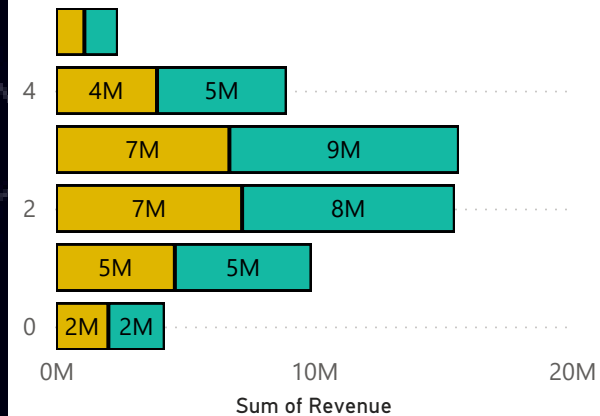
Top 5 State



Salary Group



Dependent Count



Marital Status

