

Power Hitters/ Openers

Qualifier

Super 12

Combined Performance

20.16

Batting Avg

117.08

Strike rate

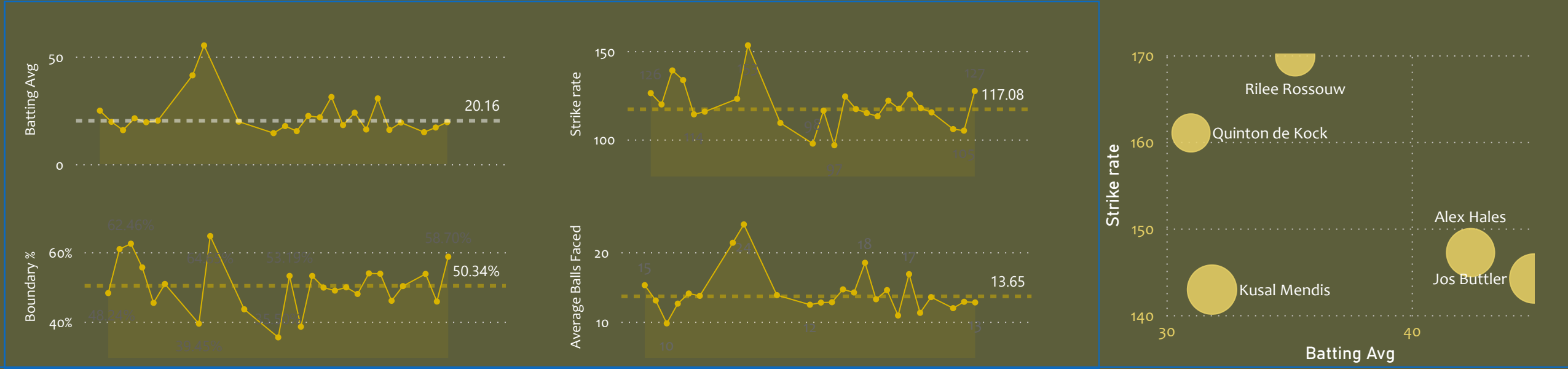
50.34%

Boundary %

13.65

Average Balls Faced

| Name | Team | Batting Style | Total Innings Batted | Total Runs | Total balls faced | Strike rate | Batting Avg | Batting Position | Boundary % |
|-----------------|--------------|----------------|----------------------|------------|-------------------|-------------|-------------|------------------|------------|
| Jos Buttler | England | Right hand Bat | 6 | 225 | 156 | 144.23 | 45.00 | 1 | 61.33% |
| Kusal Mendis | Sri Lanka | Right hand Bat | 8 | 223 | 156 | 142.95 | 31.86 | 2 | 57.40% |
| Alex Hales | England | Right hand Bat | 6 | 212 | 144 | 147.22 | 42.40 | 2 | 64.15% |
| Rilee Rossouw | South Africa | Left hand Bat | 4 | 141 | 83 | 169.88 | 35.25 | 3 | 63.83% |
| Quinton de Kock | South Africa | Left hand Bat | 5 | 124 | 77 | 161.04 | 31.00 | 2 | 75.81% |



Anchors/Middle Order

Qualifier

Super 12

117.08

Strike rate

13.65

Average Balls Faced

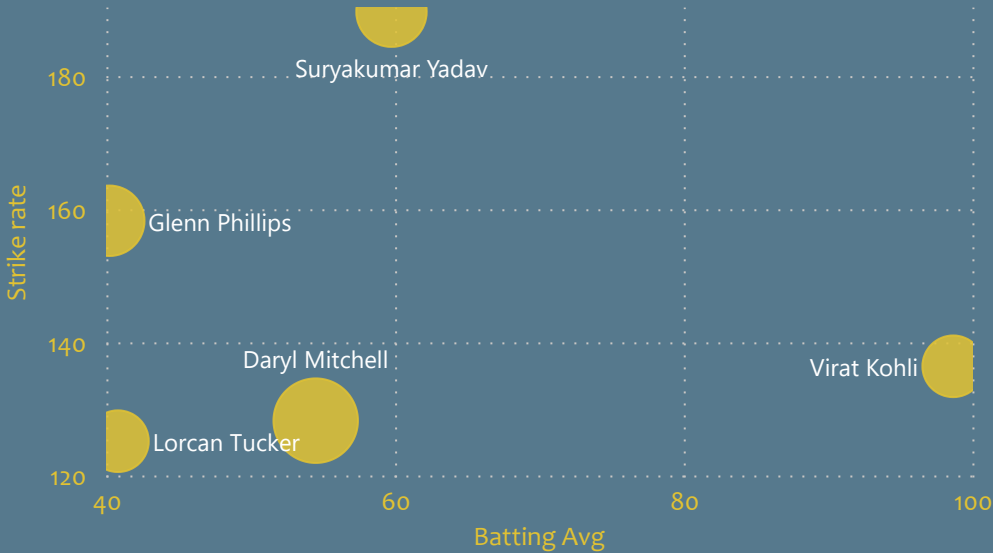
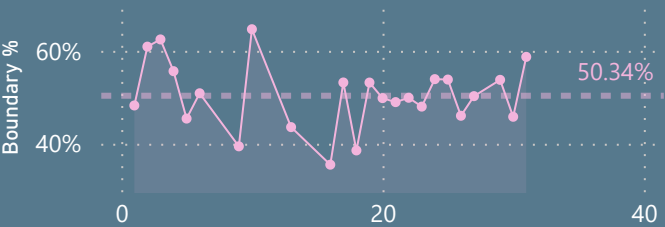
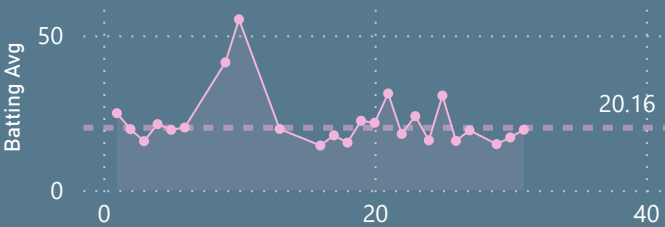
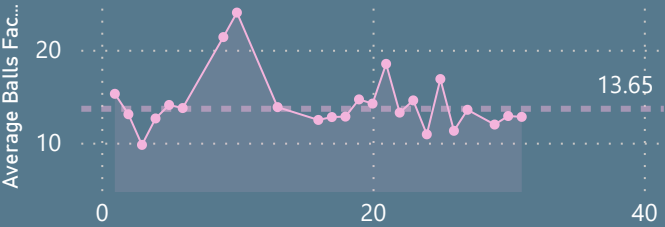
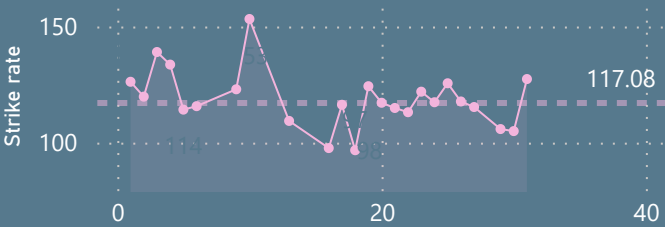
20.16

Batting Avg

50.34%

Boundary %

| Name | Team | Batting Style | Total Innings Batted | Total Runs | Average Balls Faced | Strike rate | Batting Avg | Batting Position | Boundary % |
|------------------|-------------|----------------|----------------------|------------|---------------------|-------------|-------------|------------------|------------|
| Virat Kohli | India | Right hand Bat | 6 | 296 | 36.17 | 136.41 | 98.67 | 3 | 50.00% |
| Suryakumar Yadav | India | Right hand Bat | 6 | 239 | 21.00 | 189.68 | 59.75 | 4 | 66.11% |
| Lorcan Tucker | Ireland | Right hand Bat | 7 | 204 | 23.29 | 125.15 | 40.80 | 3 | 49.02% |
| Glenn Phillips | New Zealand | Right hand Bat | 5 | 201 | 25.40 | 158.27 | 40.20 | 4 | 61.69% |
| Daryl Mitchell | New Zealand | Right hand Bat | 4 | 109 | 21.25 | 128.24 | 54.50 | 6 | 23.85% |



Power Hitters

Anchors

Finishers

All Rounders

Fast Bowlers

Qualifier

Super 12

20.16

Batting Avg

18.43

Bowling Strik...

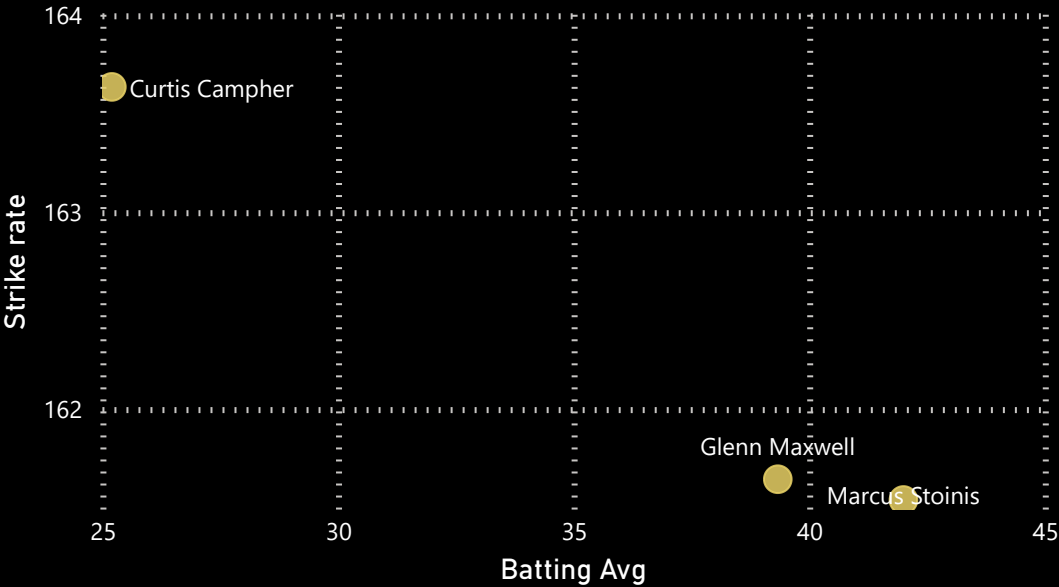
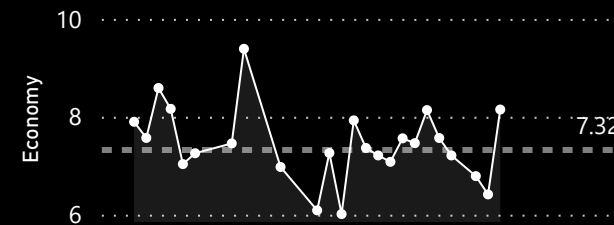
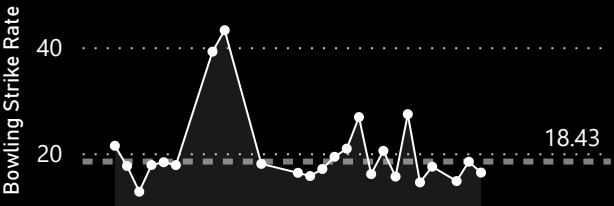
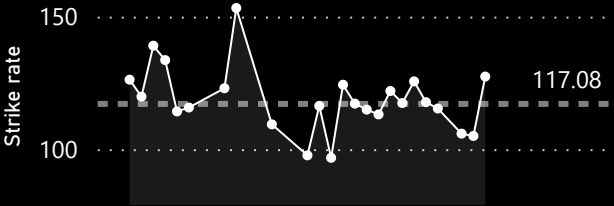
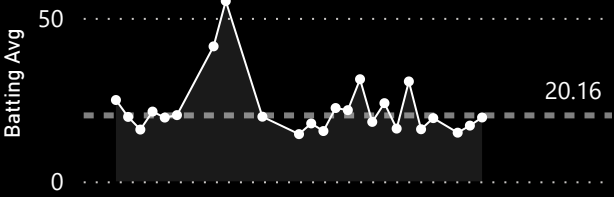
117.08

Strike rate

7.32

Economy

| Name | Team | Batting Style | BowlingStyle | Total Innings Batted | Total Runs | Total balls faced | Strike rate | Batting Avg | Batting Position | Boundary % | wicket s | Economy | Balls Bowled | Bowling Strike Rate | Average Balls Faced |
|----------------|-----------|----------------|-----------------------|----------------------|------------|-------------------|-------------|-------------|------------------|------------|----------|---------|--------------|---------------------|---------------------|
| Marcus Stoinis | Australia | Right hand Bat | Right arm Medium | 4 | 126 | 78 | 161.54 | 42.00 | 5 | 65.08% | 1 | 9.67 | 54 | 54.00 | 19.50 |
| Glenn Maxwell | Australia | Right hand Bat | Right arm Offbreak | 4 | 118 | 73 | 161.64 | 39.33 | 5 | 67.80% | 3 | 6.00 | 19 | 6.33 | 18.25 |
| Sikandar Raza | Zimbabwe | Right hand Bat | Right arm Offbreak | 8 | 219 | 148 | 147.97 | 27.38 | 5 | 59.36% | 10 | 6.50 | 144 | 14.40 | 18.50 |
| Curtis Campher | Ireland | Right hand Bat | Right arm Medium fast | 6 | 126 | 77 | 163.64 | 25.20 | 6 | 47.62% | 2 | 9.25 | 48 | 24.00 | 12.83 |



Player Analysis

Final 11

Power Hitters

Achors

Finisher

All Rounders

Fast Bowlers

Qualifier

Super 12

Combined
Performance

117.08

Strike rate

20.16

Batting Avg

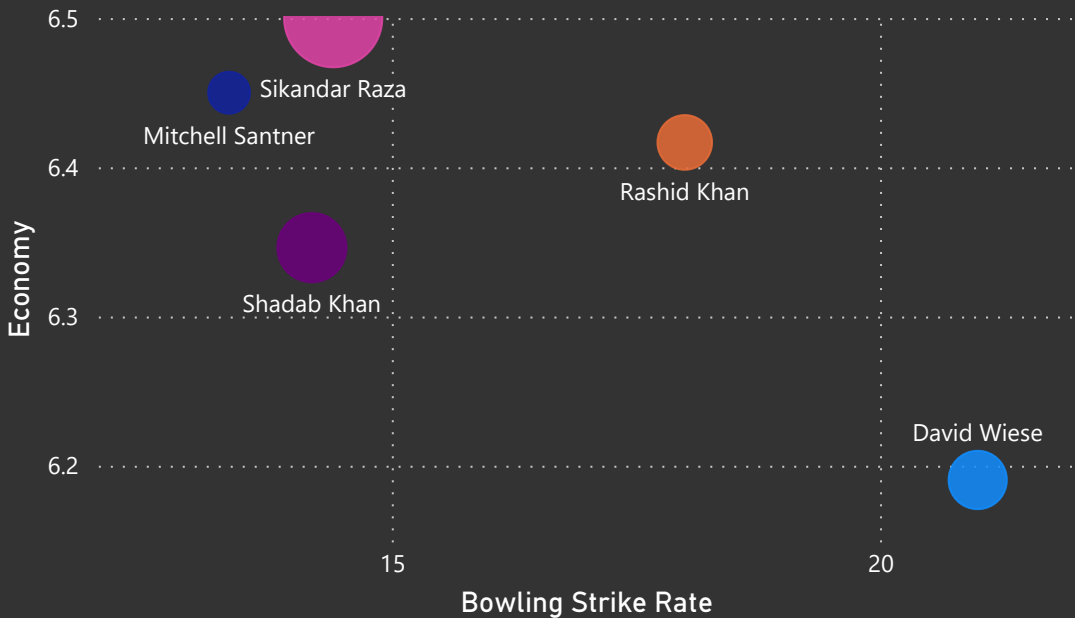
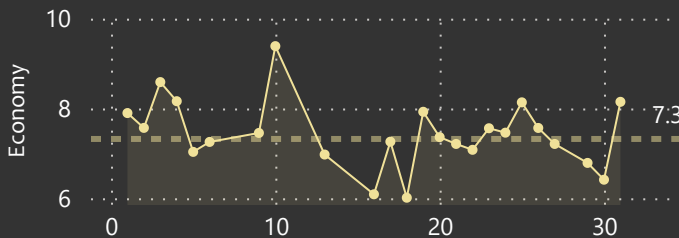
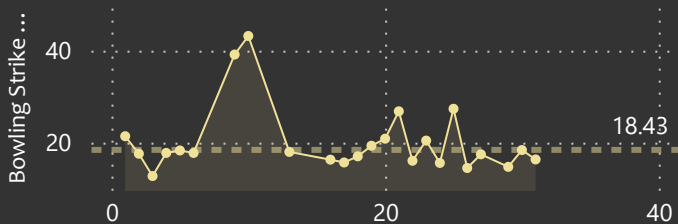
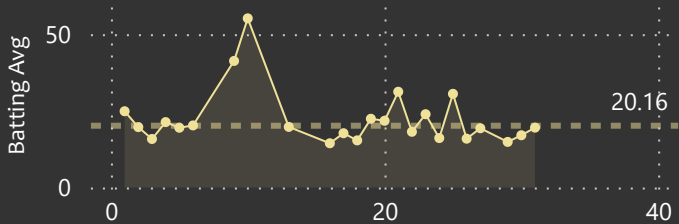
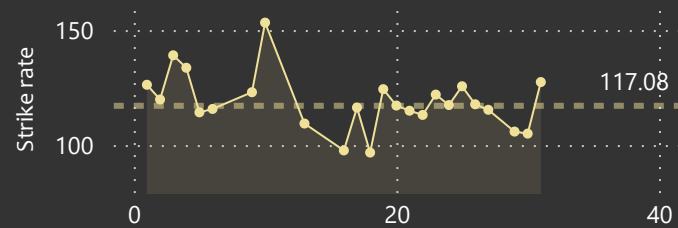
18.43

Bowling Stri...

7.32

Economy

| Name | Team | Batting Style | Bowling Style | Total Innings Batted | Total Runs | Total Innings Bowled | Strike rate | Batting Avg | Wickets | Economy | Balls Bowled | Bowling Strike Rate | Maiden Overs |
|------------------|-------------|----------------|------------------------|----------------------|------------|----------------------|-------------|-------------|---------|---------|--------------|---------------------|--------------|
| Rashid Khan | Afghanistan | Right hand Bat | Legbreak Googly | 3 | 57 | 3 | 178.13 | 28.50 | 4 | 6.42 | 72 | 18.00 | 0 |
| Shadab Khan | Pakistan | Right hand Bat | Legbreak | 6 | 98 | 7 | 168.97 | 24.50 | 11 | 6.35 | 156 | 14.18 | 0 |
| Mitchell Santner | New Zealand | Left hand Bat | Slow Left arm Orthodox | 3 | 27 | 5 | 168.75 | 27.00 | 9 | 6.45 | 120 | 13.33 | 0 |
| Sikandar Raza | Zimbabwe | Right hand Bat | Right arm Offbreak | 8 | 219 | 8 | 147.97 | 27.38 | 10 | 6.50 | 144 | 14.40 | 0 |



Power Hitters

Achors

Finisher

All Rounders

Fast Bowlers

Qualifier

Super 12

Combined
Performance

18.43

Bowling Strike Rate

22.50

Bowling Average

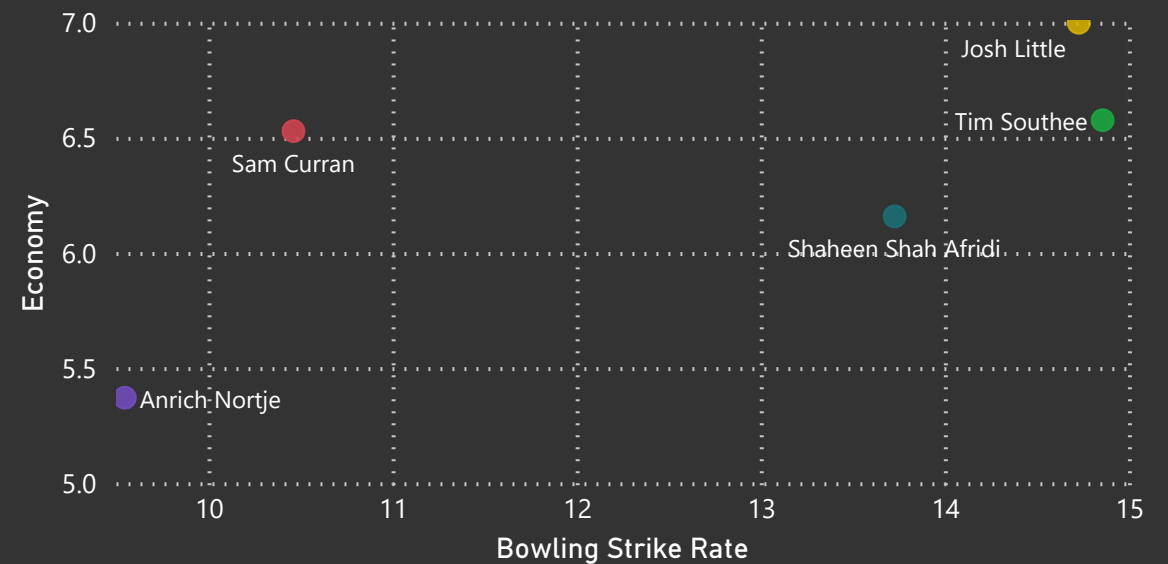
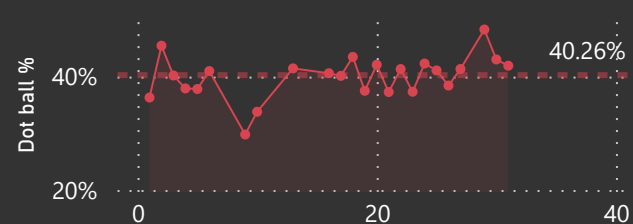
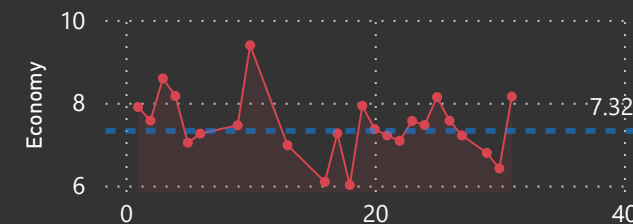
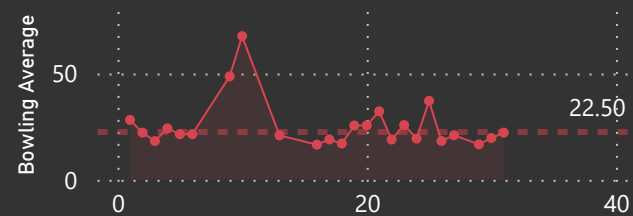
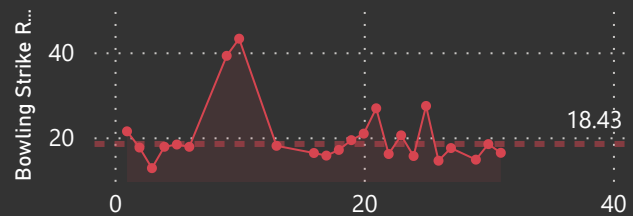
7.32

Economy

40.26%

Dot ball %

| Name | Team | Bowling Style | Total Innings Bowled | Runs Conceded | Wickets | Bowling Average | Balls Bowled | Economy | Bowling Strike Rate | Dot ball % |
|---------------------|--------------|-----------------------|----------------------|---------------|---------|-----------------|--------------|---------|---------------------|------------|
| Anrich Nortje | South Africa | Right arm Fast | 5 | 94 | 11 | 8.55 | 105 | 5.37 | 9.55 | 55.24% |
| Tim Southee | New Zealand | Right arm Medium fast | 5 | 114 | 7 | 16.29 | 104 | 6.58 | 14.86 | 50.00% |
| Sam Curran | England | Left arm Medium fast | 6 | 148 | 13 | 11.38 | 136 | 6.53 | 10.46 | 48.53% |
| Shaheen Shah Afridi | Pakistan | Left arm Fast | 7 | 155 | 11 | 14.09 | 151 | 6.16 | 13.73 | 46.36% |
| Josh Little | Ireland | Left arm Fast medium | 7 | 189 | 11 | 17.18 | 162 | 7.00 | 14.73 | 41.98% |



Final 11

- Search
- ☐
- ☐

Aaron Finch
- ☐

Aayan Afzal Kh...
- ☐

Adam Zampa
- ☐

Adil Rashid
- ☐

Afif Hossain
- ☐

Ahmed Raza
- ☐

Aiden Markram
- ☐

Akeal Hosein
- ☐

Alex Hales
- ☐

Alishan Sharafu
- ☐

Alzarri Joseph
- ☐

Andy Balbirnie
- ☐

Anrich Nortje
- ☐

Arshdeep Singh
- ☐

Aryan Lakra
- ☐

Ashton Agar
- ☐

Asif Ali
- ☐

Axar Patel
- ☐

Azmatullah Om

| Name | Image | Team | Playing Role | Batting Style | Batting Avg | Strike rate | Bowling Style | Economy | Bowling Strike Rate | Bowling Average |
|------------------|---|-------------|---------------------|----------------|-------------|-------------|--------------------------------------|---------|---------------------|-----------------|
| Marcus Stoinis |  | Australia | Batting Allrounder | Right hand Bat | 42.00 | 161.54 | Right arm Medium | 9.67 | 54.00 | 87.00 |
| Jos Buttler |  | England | Wicketkeeper Batter | Right hand Bat | 45.00 | 144.23 | | | | |
| Sam Curran |  | England | Allrounder | Left hand Bat | 12.00 | 85.71 | Left arm Medium fast | 6.53 | 10.46 | 11.38 |
| Suryakumar Yadav |  | India | Batter | Right hand Bat | 59.75 | 189.68 | Right arm Medium, Right arm Offbreak | | | |
| Virat Kohli |  | India | Top order Batter | Right hand Bat | 98.67 | 136.41 | Right arm Medium | | | |
| Finn Allen | | New Zealand | Top order Batter | Right hand Bat | 19.00 | 186.27 | | | | |
| Glenn Phillips |  | New Zealand | Wicketkeeper Batter | Right hand Bat | 40.20 | 158.27 | Right arm Offbreak | | | |
| Total | | | | | 38.05 | 156.45 | | 6.66 | 13.93 | 15.46 |