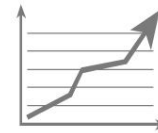




FINANCIAL REPORT
YOUTH INDIA FOUNDATION
2020-2021
(July - April)

MONTHLY PERFORMANCE



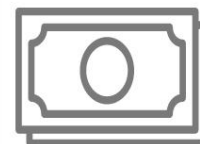
The highest income was recorded in the month of September amounting to Rs. 1,82,442



Net earnings for the year accounted to Rs. 2,03,448



The month of September witnessed the highest Net earnings of Rs.1,00,197



The month of March witnessed the lowest level of income of Rs. 8,204

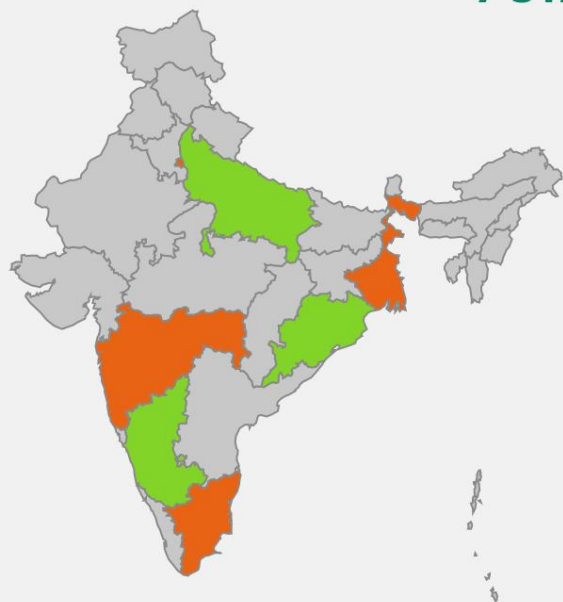


Though the trend in the income is downwards over the months the associated expenditure were reduced to a greater extent in most of the months depicting the efficiency of the organisation throughout the year.

STATE PERFORMANCES



7 STATES IN YOUTH INDIA FOUNDATION



Delhi



Uttar Pradesh



West Bengal



Odisha



Tamil Nadu



Karnataka

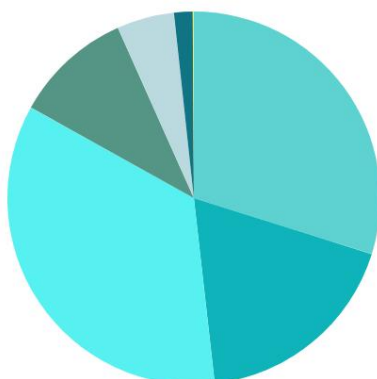


Maharashtra



STATES - INCOME CONTRIBUTION

- Maharashtra (29.85%)
- Tamil Nadu (18.37%)
- Odisha (34.86%)
- Delhi (10.25%)
- West Bengal (4.96%)
- Karnataka (1.62%)
- Uttar Pradesh (0.09%)



KEY HIGHLIGHTS

- Maharashtra has contributed the most to the net earnings of the organization which amounts to Rs. 1,24,399. They have performed with high level of efficiency by maximizing the income with minimum cost.
- Tamil Nadu has contributed 22% towards the net earnings. Followed by the same Delhi has contributed 17% towards the net earnings of the organization.
- The state of Odisha has contributed the highest towards the income with a contribution rate of 34.86%

SOURCES OF INCOME AND EXPENDITURE



Primary Sources of Income

Sponsorships

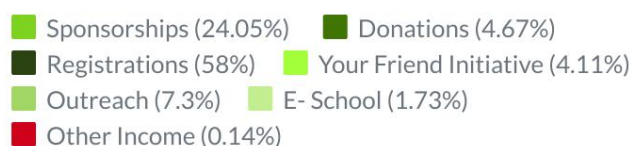
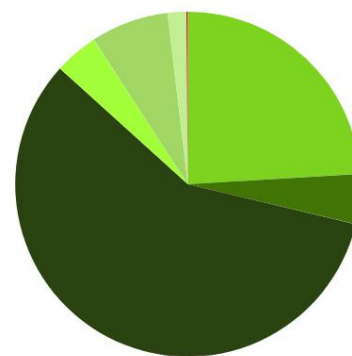
Donations

Registrations

Outreach

Your Friend Initiative

E- School



Primary Sources of Expenditure

Prize money

Remuneration

Donation

Your Friend Initiative

Outreach

Refund, incentive & commission

Other Initiatives

