


# HR ANALYTICS DASHBOARD

Home

Employees

Analysis Dashboard



# Employees

[Home](#)[Employees](#)[Analysis Dashboard](#)

EmpID



All



Attrition



All



Department



All



RM001

Department: **Sales**

Job Role: Sales Executive

Education: Life Sciences

Attrition: Yes

RM002

Department: **Research & Development**

Job Role: Research Scientist

Education: Life Sciences

Attrition: No

RM003

Department: **Research & Development**

Job Role: Laboratory Technician

Education: Other

Attrition: Yes

RM004

Department: **Research & Development**

Job Role: Research Scientist

Education: Life Sciences

Attrition: No

RM005

Department: **Research & Development**

Job Role: Laboratory Technician

Education: Medical

Attrition: No

RM006

Department: **Research & Development**

Job Role: Laboratory Technician

Education: Life Sciences

Attrition: No

# HR ANALYTICS

Department

All

Home

Employees

Analysis Dashboard

1470

Emp Count

238

Attrition

16.1%

AttritionRate

37

Average Age emp

6.5K

Average of Income

7.0

Average of Years...

Attrition by Gender

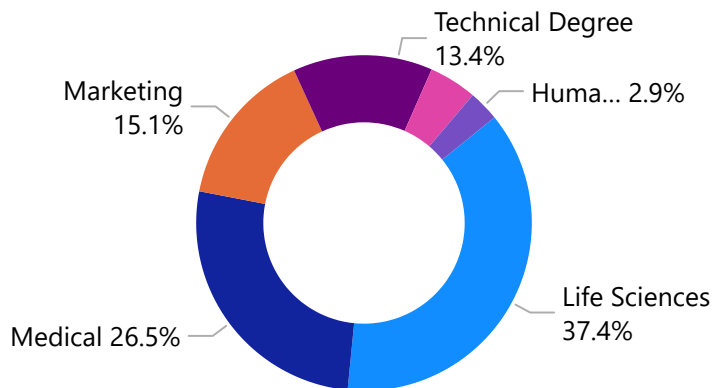
Male

141

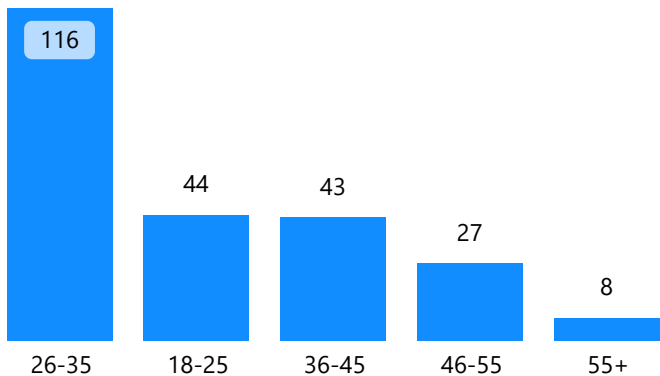
Female

79

Attrition by EducationField



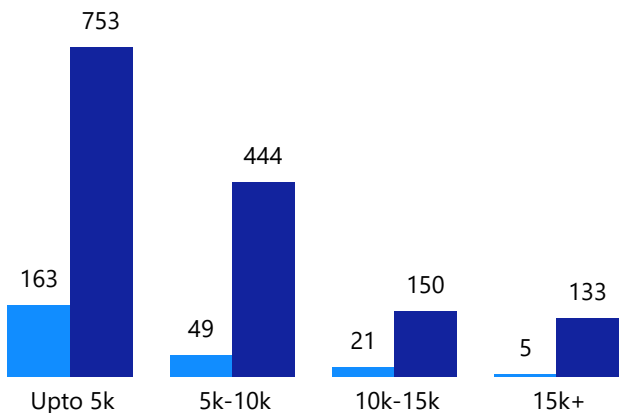
Attrition by Age Group



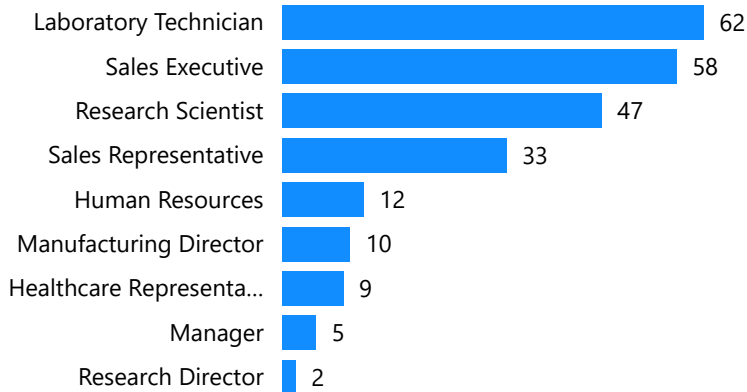
JobRole

	1	2	3	4	Total
Healthcare Representative	2	2	1	4	9
Human Resources	5	2	3	2	12
Laboratory Technician	20	8	21	13	62
Manager	1	2	1	1	5
Manufacturing Director	2	2	4	2	10
Research Director	0	1	1	0	2
Research Scientist	13	10	15	9	47
Sales Executive	17	9	18	14	58
Sales Representative	7	10	9	7	33
Total	67	46	73	52	238

Attrition by Salary Slab



Attrition by Job Role



Attrition by Year at Company

