

7332  
No. of Policies

2.16bn  
Total Annual Premium

39.10bn  
Total Premium Amou...

10.69bn  
Total Premium Paid

28.41bn  
Total premium payable

38.66M  
Underwriting expenses

Policy Type

All

Policy Name

All

Sales Agent

All

State

All

Policy Type

All

Year

All

Customer ID	Policy Holder Name	Tenure (Years)	Payment Duration	Premium Amount	Total Annual Premium	Total Premium Amount	Total Premium Paid	Total premium pay
CUST-100128	Anika Ranganathan	20	4	96,625.15	11,59,501.80	23190036.00	46,38,007.20	1,85,52,028
CUST-100371	Prerak Chaudhari	10	5	9,178.36	1,10,140.32	1101403.20	5,50,701.60	5,50,701
CUST-100422	Charvi Iyengar	10	2	74,057.15	2,96,228.60	2962286.00	5,92,457.20	23,69,828
CUST-100613	Mehul Grover	10	3	63,604.34	2,54,417.36	2544173.60	7,63,252.08	17,80,921
CUST-101321	Tara Kannan	20	10	46,992.27	5,63,907.24	11278144.80	56,39,072.40	56,39,072
CUST-101432	Myra Guha	10	5	28,986.81	1,15,947.24	1159472.40	5,79,736.20	5,79,736
CUST-101520	Ivana Tailor	12	2	16,293.49	1,95,521.88	2346262.56	3,91,043.76	19,55,218
CUST-101521	Hunar Iyer	20	3	79,475.89	9,53,710.68	19074213.60	28,61,132.04	1,62,13,081
CUST-101582	Suhana Char	10	6	93,058.45	93,058.45	930584.50	5,58,350.70	3,72,233
CUST-101607	Aaryahi Chaudhary	20	1	5,096.90	20,387.60	407752.00	20,387.60	3,87,364
CUST-101730	Tara Konda	20	4	29,951.85	3,59,422.20	7188444.00	14,37,688.80	57,50,751
CUST-101848	Kaira Mand	10	7	17,766.82	17,766.82	177668.20	1,24,367.74	53,300
CUST-102138	Raunak Bahri	20	6	13,444.23	1,61,330.76	3226615.20	9,67,984.56	22,58,630
CUST-102257	Amani Swamy	20	2	30,540.66	1,22,162.64	2443252.80	2,44,325.28	21,98,921
CUST-102412	Adah Chatterjee	20	9	5,360.40	21,441.60	428832.00	1,92,974.40	2,35,851
CUST-102469	Vanya Trivedi	25	2	44,146.80	44,146.80	1103670.00	88,293.60	10,15,370
Total		133593	36028	38,30,23,302.71	2,16,16,03,005.28	39096583752.39	10,68,63,48,042.97	28,41,02,35,709

7332  
No. of Policies

2.16bn  
Total Annual Premium

39.10bn  
Total Premium Amou...

10.69bn  
Total Premium Paid

30.13%  
% Premium Paid

69.87%  
% Premium Payble

Policy Type  
All

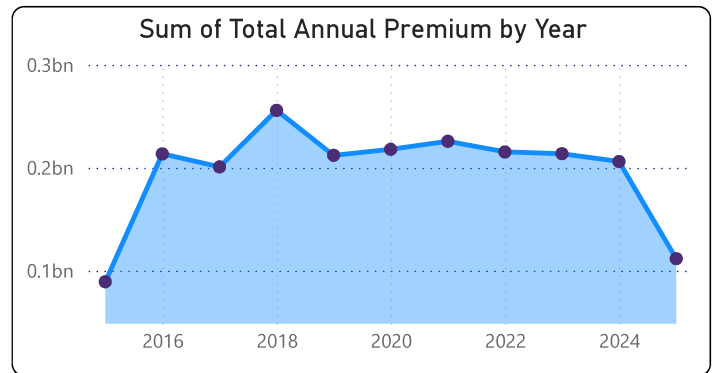
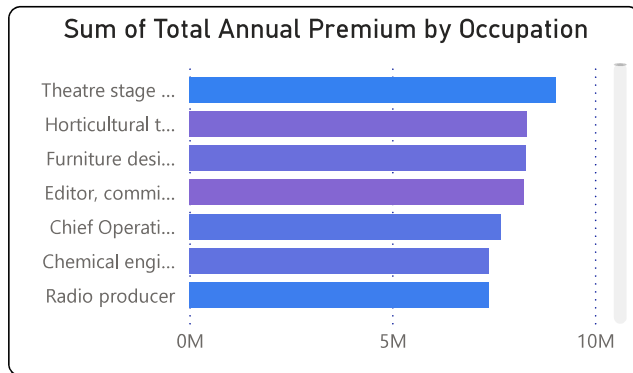
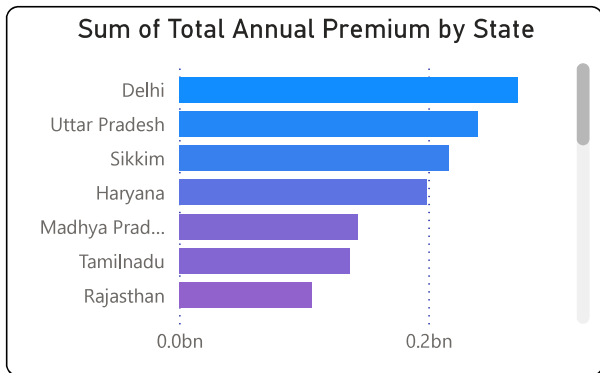
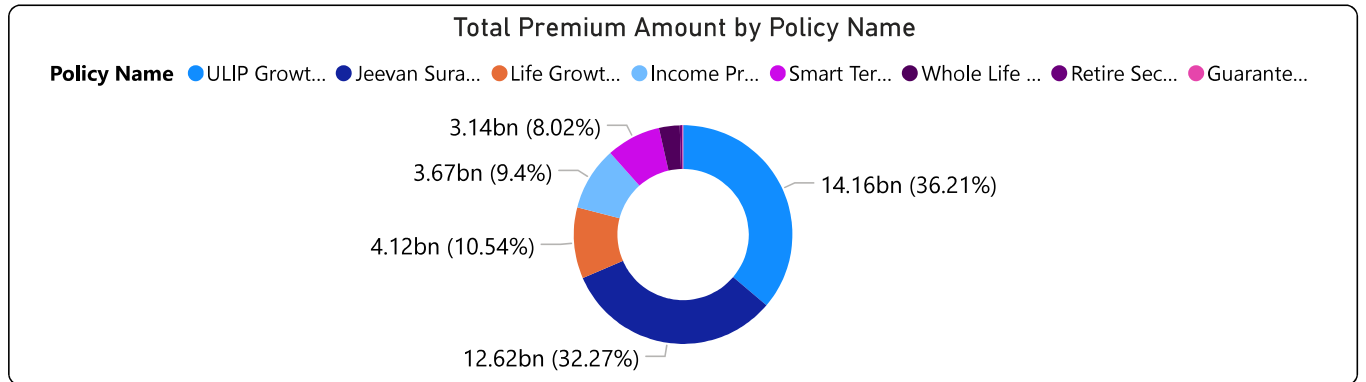
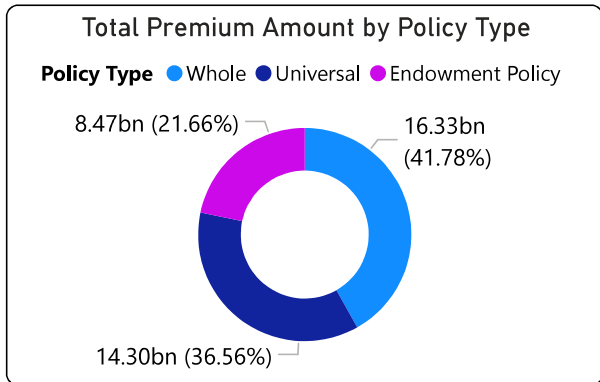
Policy Name  
All

Sales Agent  
All

State  
All

Policy Type  
All

Year  
All



Policy Type

All

Policy Name

All

Sales Agent

All

State

All

Policy Type

All

Year

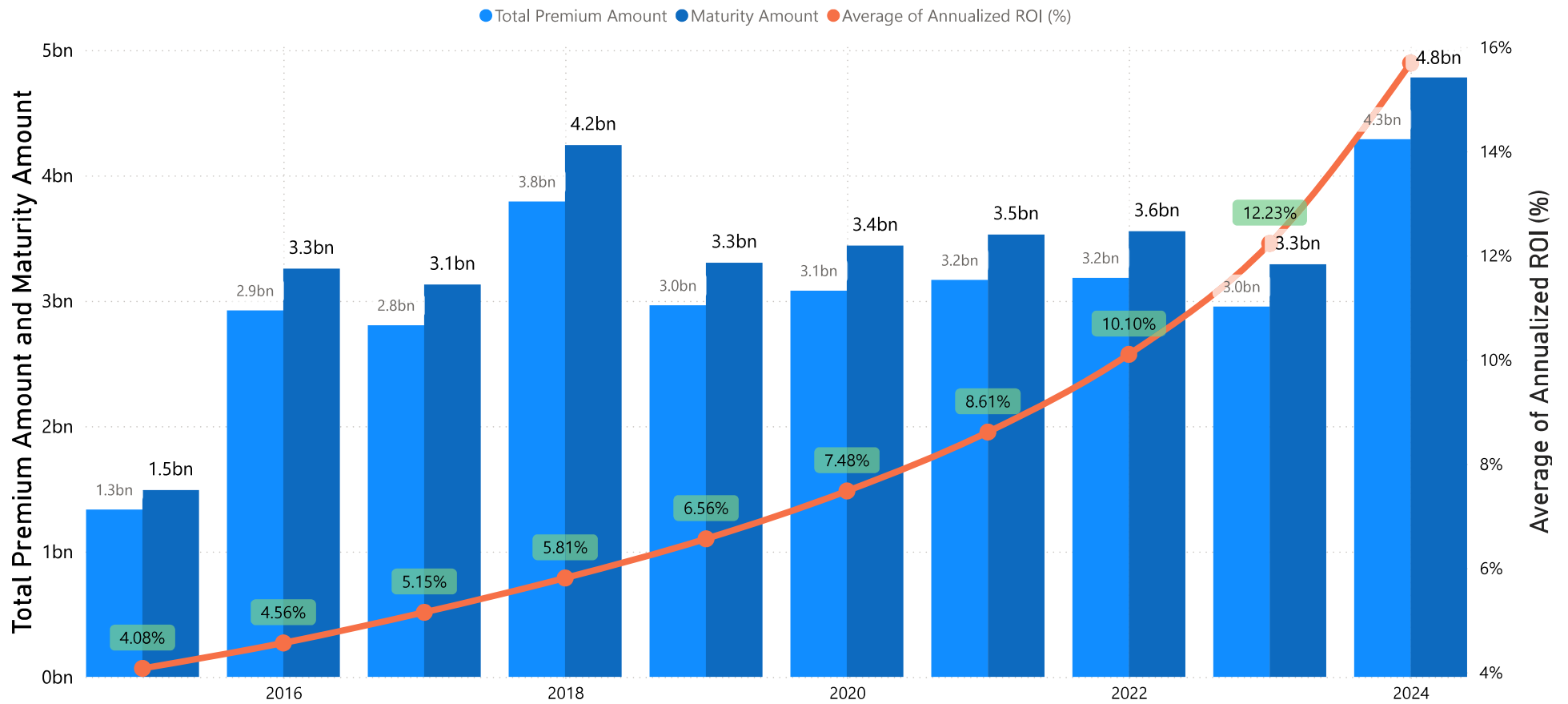
All

Tenure (Years)

20

25

Total Premium Amount, Maturity Amount and Average of Annualized ROI (%) by Year



Policy Type

All

Policy Name

All

Sales Agent

All

State

All

Policy Type

All

Year

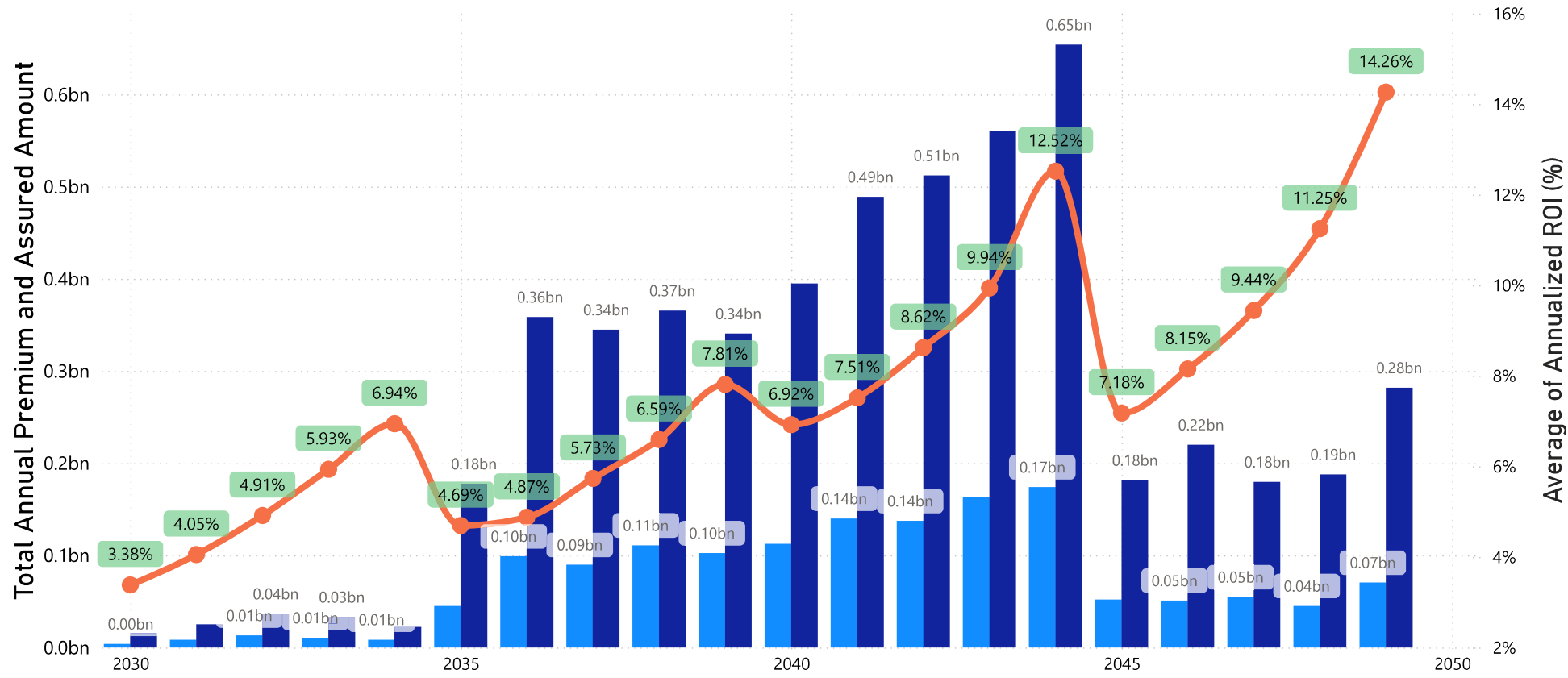
All

Tenure (Years)

1525

Total Annual Premium, Assured Amount and Average of Annualized ROI (%) by Year

Total Annual Premium Assured Amount Average of Annualized ROI (%)



Policy Type

All

Policy Name

All

Sales Agent

All

State

All

Policy Type

All

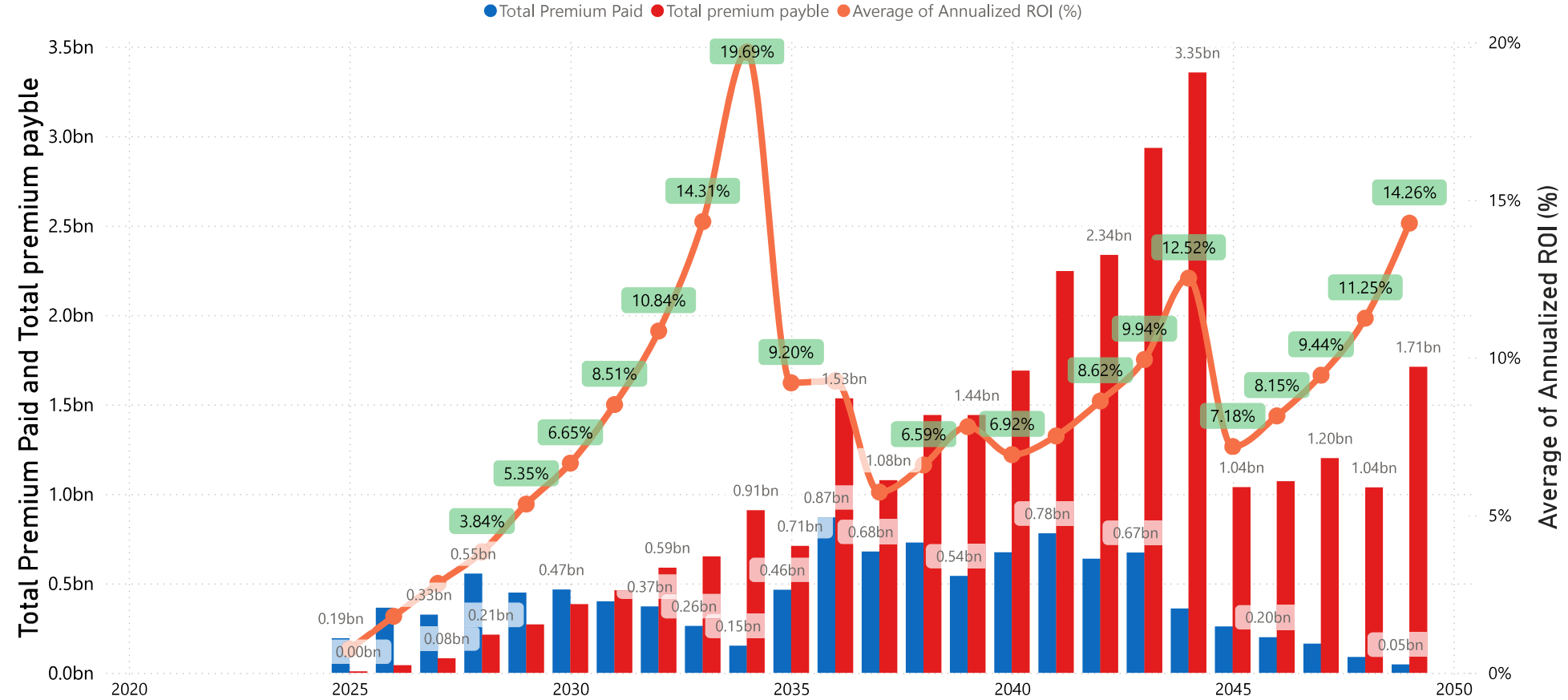
Year

All

Year, Tenure (Years)

All

Total Premium Paid, Total premium payable and Average of Annualized ROI (%) by Year



Policy Type

All

Policy Name

All

Sales Agent

All

State

All

Policy Type

All

Year

All

Year, Tenure (Years)

All

Zonal Manag...

State

Policy Type

💡 Policy Name

💡 Gender

