

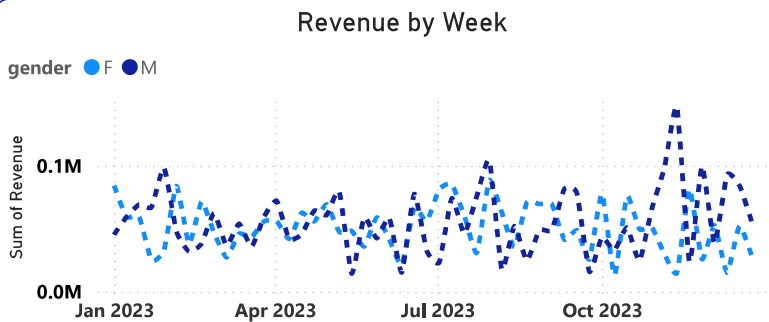
Credit Card Customer Report

Revenue
5.59M

CSS
3.22

Income
57.97M

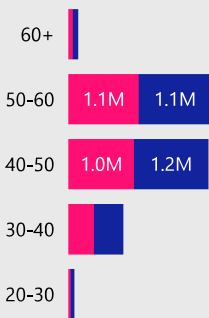
Interest
812.0...



week_start_date
All

M F

Card Usage by Age



Blue

Gold

Platinum

Silver

Q4

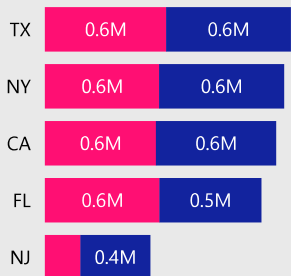
Q3

Q1

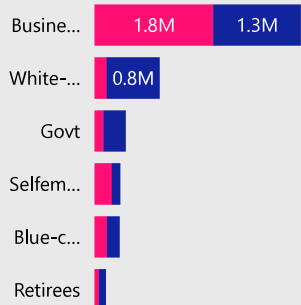
Q2

customer_job	Sum of Revenue	Sum of interest_earned	Sum of income
Blue-collar	3,81,953.28	51,360.28	38,19,352.00
Businessman	31,62,453.14	4,64,922.14	3,44,80,181.00
Govt	4,78,495.27	77,076.27	49,69,021.00
Retirees	1,72,306.82	22,819.82	18,49,102.00
Selfemployeed	3,92,966.30	53,870.30	34,01,549.00
White-collar	9,98,157.47	1,42,032.47	94,51,041.00
Total	55,86,332.28	8,12,081.28	5,79,70,246.00

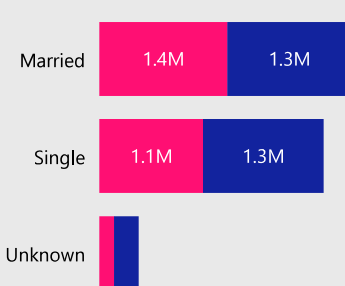
Credit Card Usage Across State



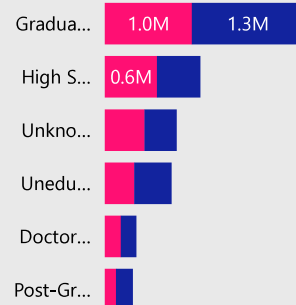
Credit Card Usage Across Job



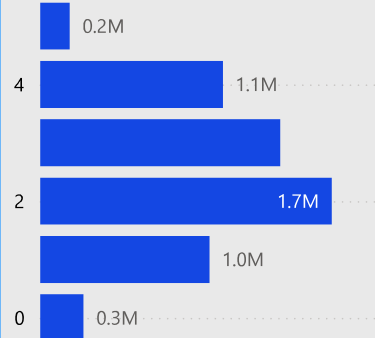
Revenue by Marital Status



Card Use by Education Level



Revenue by Dependent





Credit_Card_Transaction_Report

Q2

Q3

Q1

Q4

F

M

Interest
7.84M

Revenue
55.32M

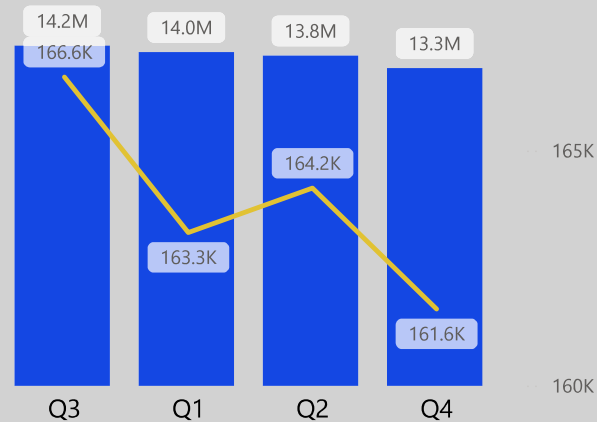
Count
656K

Amount
44.52M

card_category	Sum of interest_earned	Sum of total_trans_amt	Sum of Revenue
Blue	64,95,887.74	3,69,57,875.00	4,61,39,397.74
Gold	3,73,784.16	20,24,078.00	24,54,072.16
Platinum	1,61,629.05	9,53,314.00	11,35,608.05
Silver	8,12,081.28	45,86,746.00	55,86,332.28
Total	78,43,382.23	4,45,22,013.00	5,53,15,410.23

QTR Revenue and total trans count

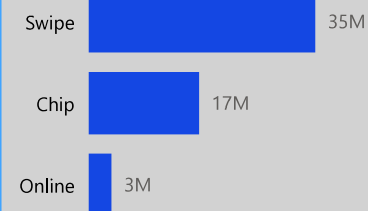
Sum of Revenue Sum of total_trans_vol



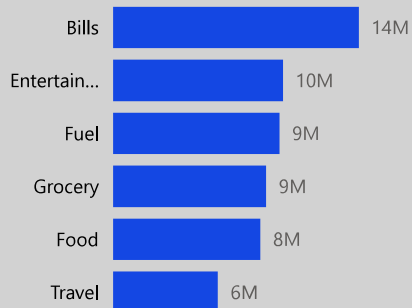
week_start_date

Multiple selections

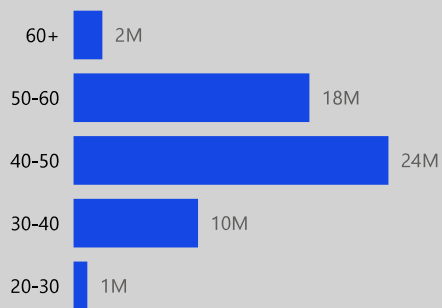
Transaction Mode



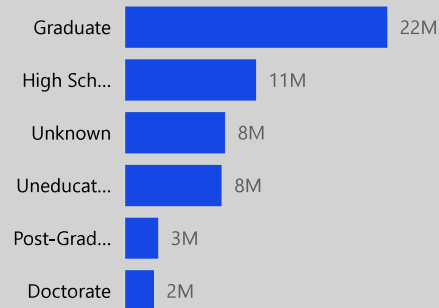
Credit Card Usage



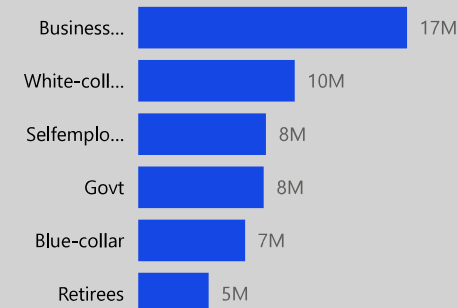
Card Usage by Age



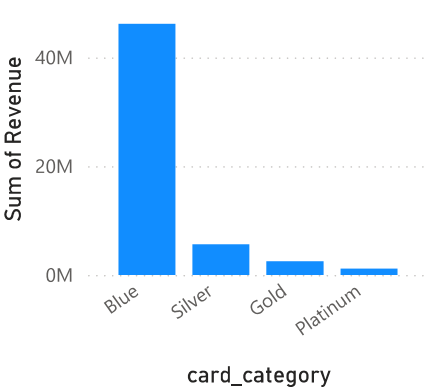
Card Use by Education Level



Card Usage Across Jobs



Sum of Revenue by card_category



Week2	previous_week_revenue	current_week_revenue	wow_revenue
52	10,70,439.10	9,33,134.43	-12.8%
51	10,26,549.11	10,70,439.10	4.3%
50	9,80,152.37	10,26,549.11	4.7%
49	10,08,776.60	9,80,152.37	-2.8%
48	10,47,120.33	10,08,776.60	-3.7%