



Credit_Card_Transaction_Report

Interest
7.98M

Revenue
56.52M

Count
667K

Amount
45.53M

card_category	Sum of interest_earned	Sum of total_trans_amt	Sum of Revenue
Blue	66,14,172.62	3,78,40,749.00	4,71,88,611.62
Gold	3,84,755.16	20,91,362.00	25,33,682.16
Platinum	1,61,629.05	9,53,314.00	11,35,608.05
Silver	8,21,922.98	46,47,596.00	56,59,108.98
Total	79,82,479.81	4,55,33,021.00	5,65,17,010.81

Q4

Q2

Q3

Q1

F

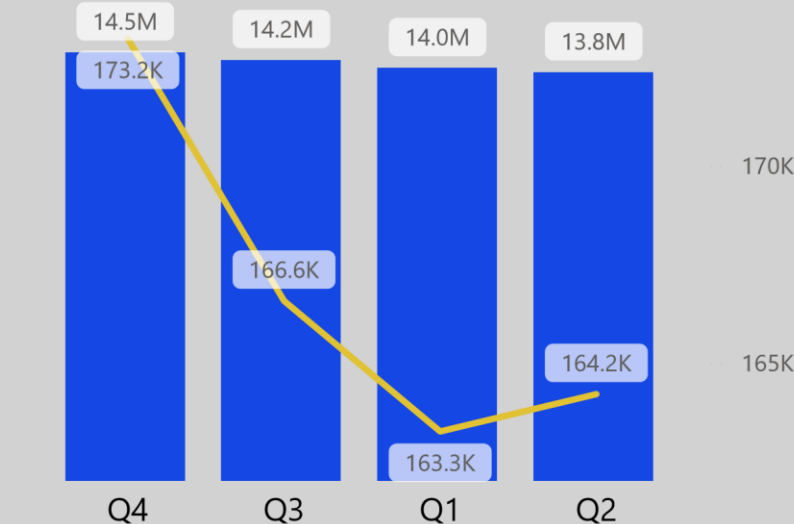
M

week_start_date

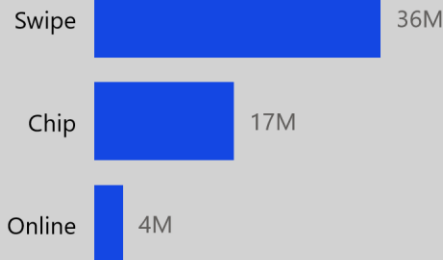
All

QTR Revenue and total trans count

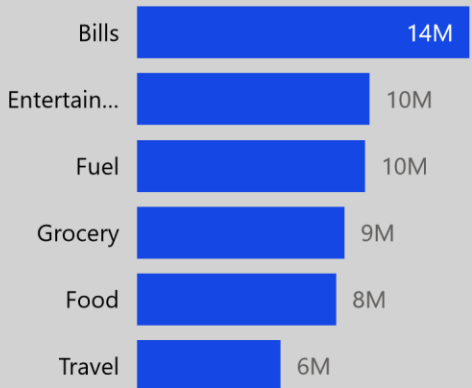
Sum of Revenue Sum of total_trans_vol



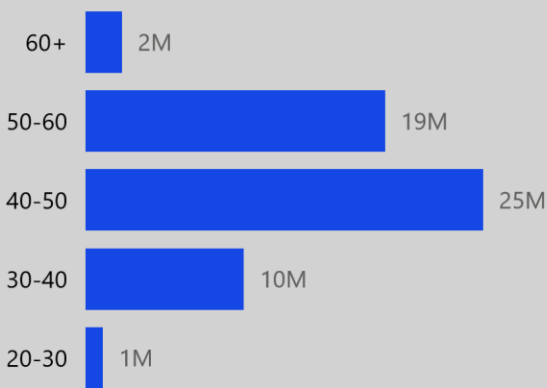
Transaction Mode



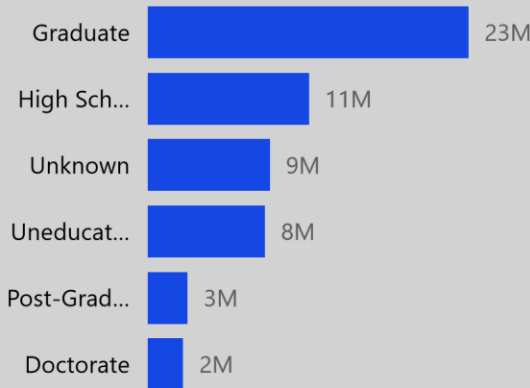
Credit Card Usage



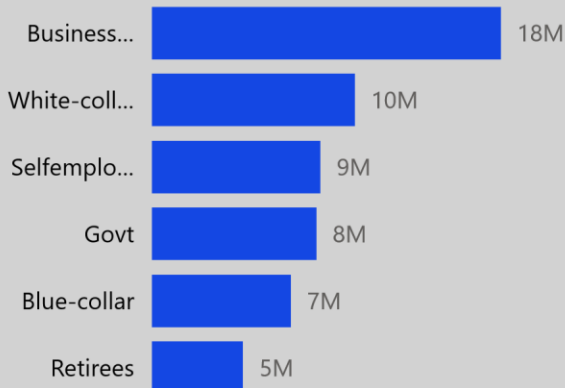
Card Usage by Age



Card Use by Education Level



Card Usage Across Jobs



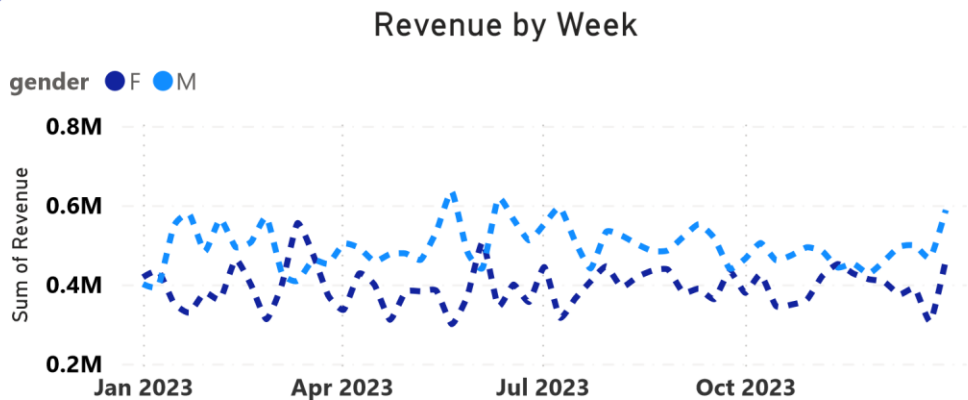
Credit Card Customer Report

Revenue
47.19M

CSS
3.20

Income
488.9...

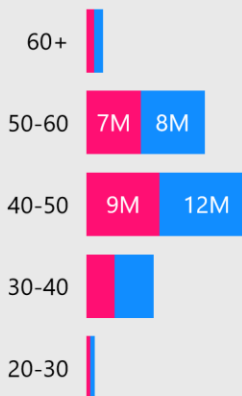
Interest
6.61M



week_start_date
All

M F

Card Usage by Age



Blue

Gold

Platinum

Silver

Q4

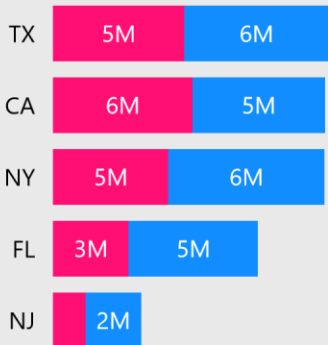
Q2

Q3

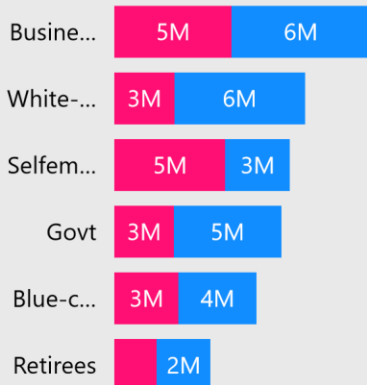
Q1

customer_job	Sum of Revenue	Sum of interest_earned	Sum of income
Blue-collar	65,35,212.38	8,97,034.38	6,83,78,542.00
Businessman	1,17,48,783.02	17,03,759.02	12,45,79,516.00
Govt	76,65,469.87	10,78,669.87	8,37,19,447.00
Retirees	44,18,053.11	6,15,506.11	4,73,61,139.00
Selfemployed	80,66,716.38	10,77,857.38	7,36,36,104.00
White-collar	87,54,376.86	12,41,345.86	9,12,50,267.00
Total	4,71,88,611.62	66,14,172.62	48,89,25,015.00

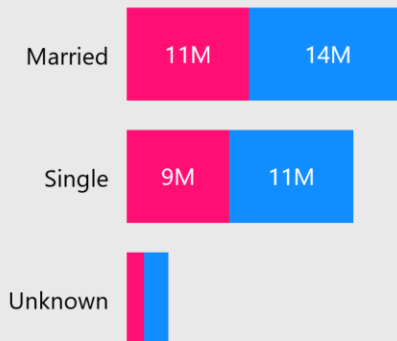
Credit Card Usage Across State



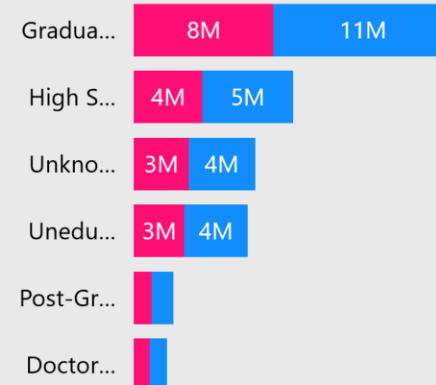
Credit Card Usage Across Job



Revenue by Martial Status



Card Use by Education Level



Revenue by dependent

