



Overall



Vehicle Type



Revenue



Cancellation



Ratings

DATE

Date

01-07-2024

30-07-2024

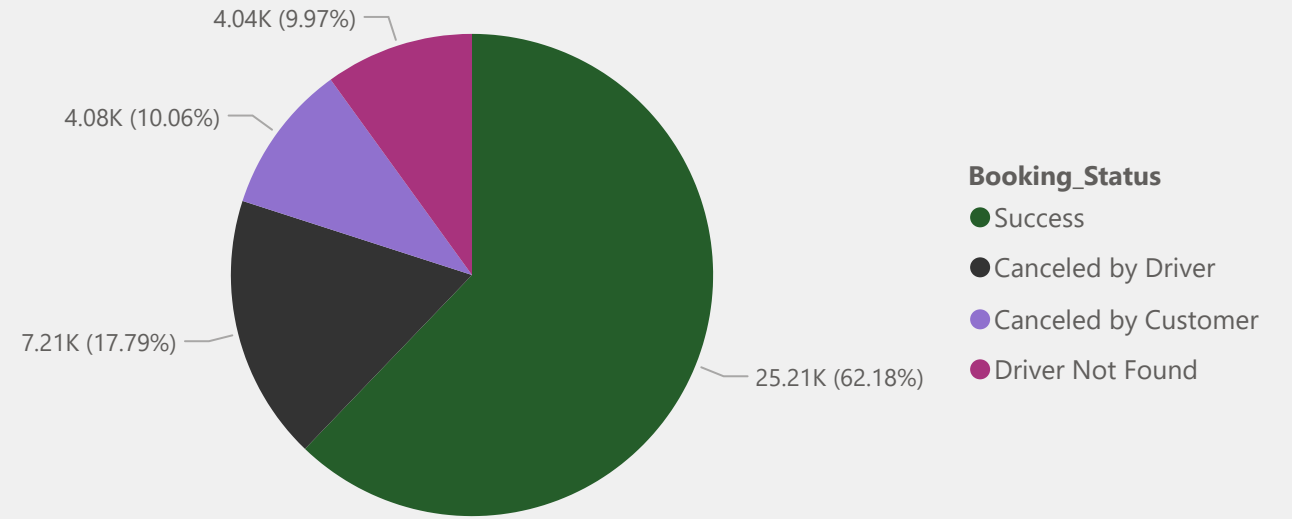
40.54K

Bookings

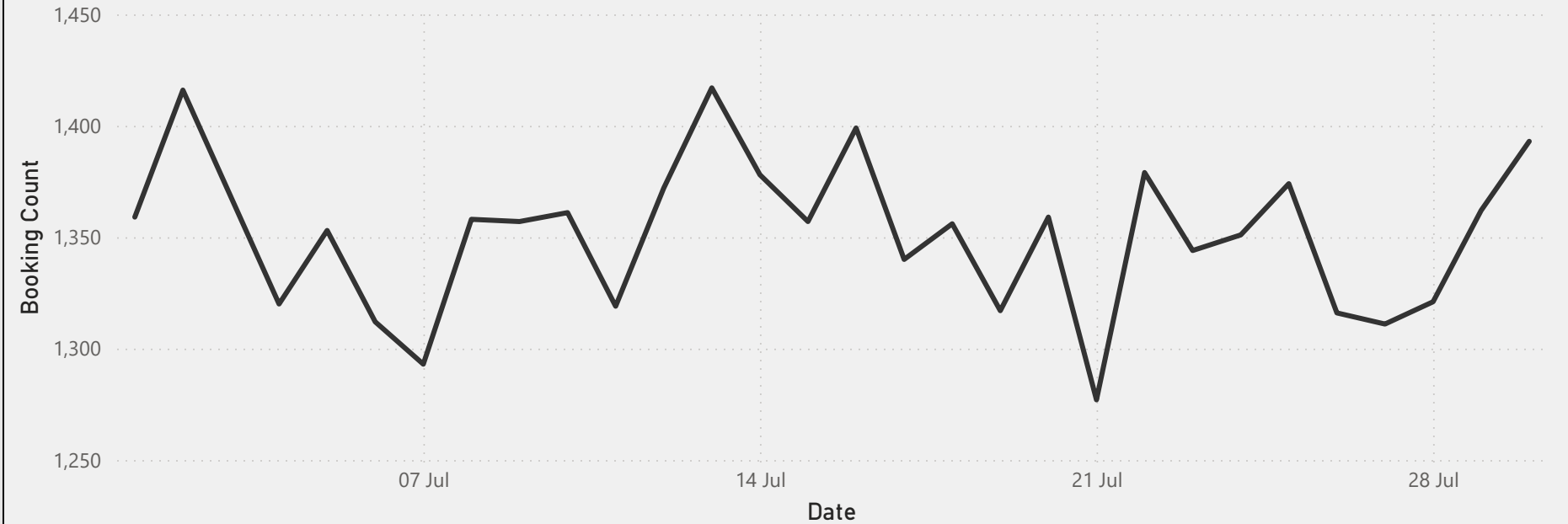
14M

Booking Value

Booking Status Breakdown



Ride Volume Over Time





Overall



Vehicle Type



Revenue



Cancellation



Ratings

Vehicle Type	Total Booking Value	Success Booking Value	Avg. Distance Travelled	Total Distance Travelled
 Prime Sedan	3.28M	2.05M	15.66	91.00K
 Prime SUV	6.45M	1.95M	15.30	89.69K
 Prime Plus	6.39M	1.91M	15.22	86.44K
 Mini	6.36M	1.91M	15.50	87.42K
 Auto	6.41M	1.97M	6.21	35.92K
 Bike	6.48M	2.00M	15.88	93.32K
 E-Bike	6.49M	1.97M	15.74	92.58K



Overall



Vehicle Type



Revenue

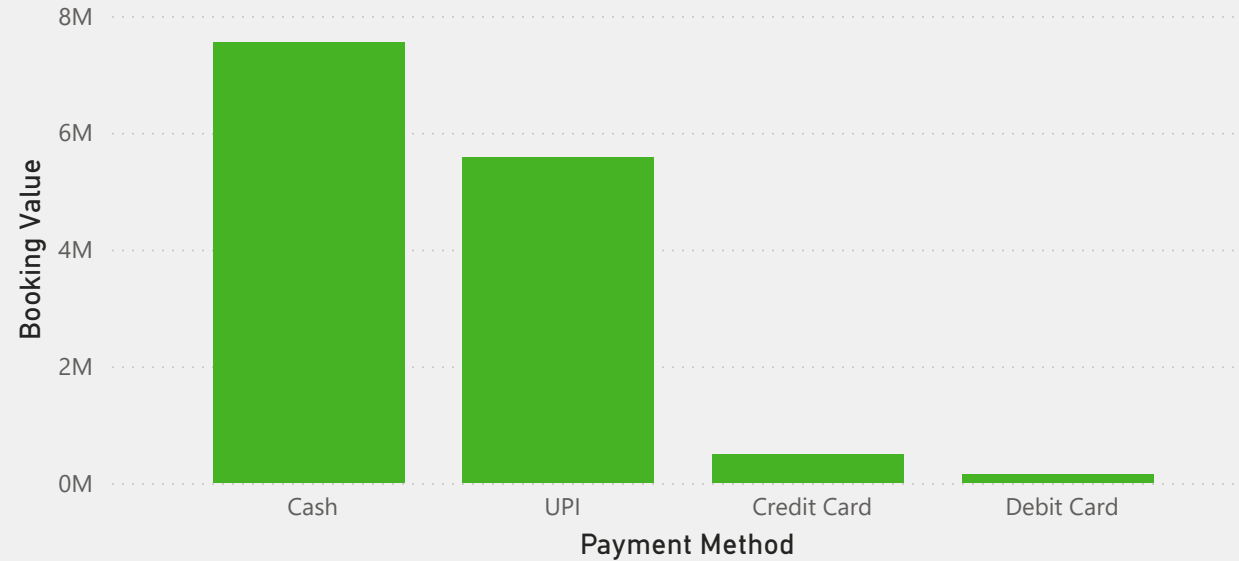


Cancellation



Ratings

Revenue Distribution over Payment Method



01-07-2024

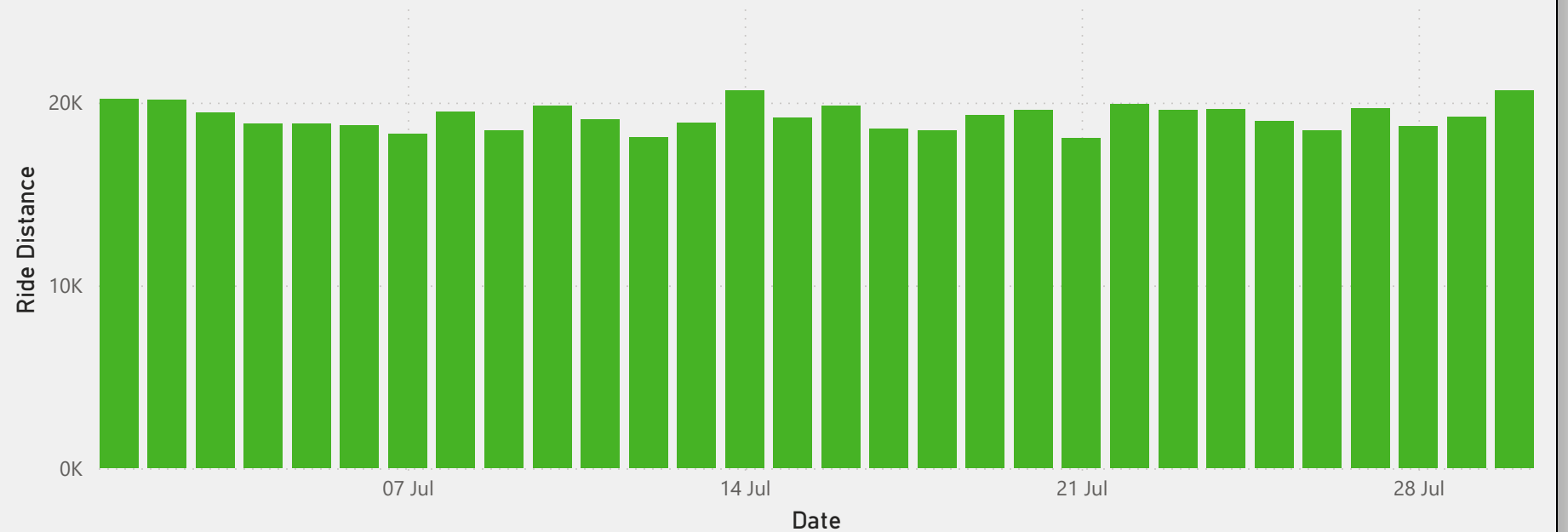


30-07-2024



Customer_ID	Sum of Booking_Value
CID159493	3748
CID219102	3783
CID688426	3760
CID792698	4457
CID836942	3757
Total	19505

Revenue Distribution over Payment Method





Overall



Vehicle Type



Revenue



Cancellation



Ratings

01-07-2024



30-07-2024



40.54K

TOTAL BOOKINGS

25.21K

BOOKING SUCCEEDED

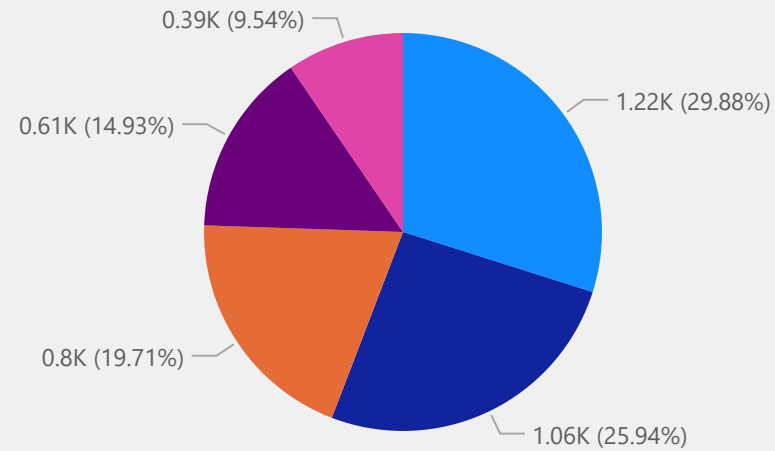
4079

CUSTOMER CANCELLATIONS

7212

DRIVER CANCELLATIONS

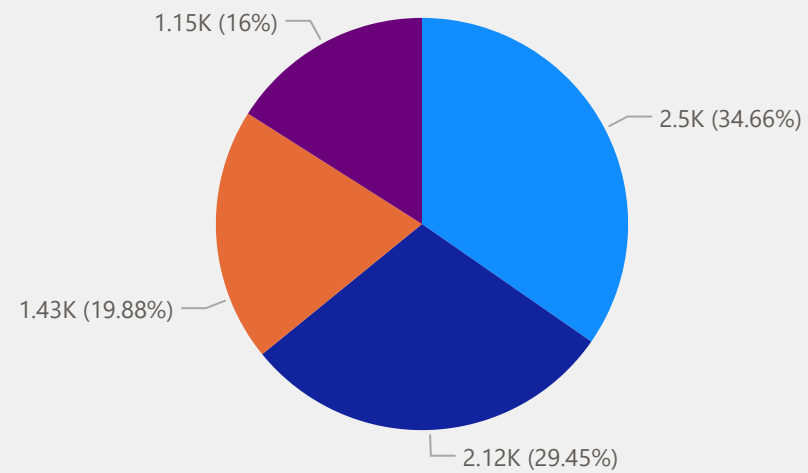
Booking Status Breakdown



Canceled\_Rides\_by\_Customer

- Driver is not moving toward...
- Driver asked to cancel
- Change of plans
- AC is Not working
- Wrong Address

Booking Status Breakdown



Canceled\_Rides\_by\_Driver

- Personal & Car related issue
- Customer related issue
- Customer was coughing/sick
- More than permitted people...