



Maven Roasters Coffee Shop Sales Analysis



Astoria

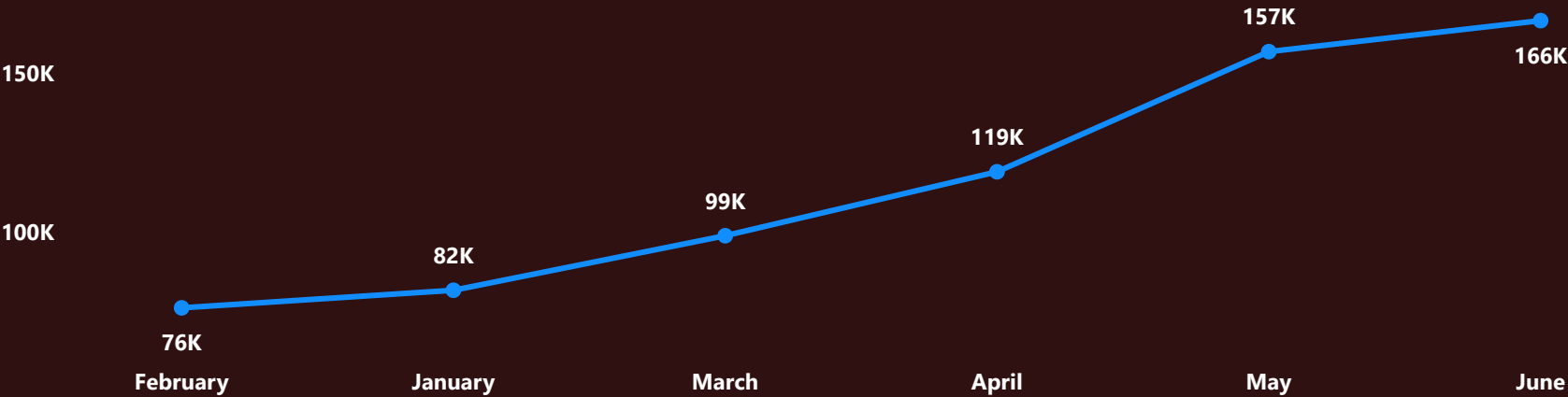
Hell's Kitchen

Lower Manhattan

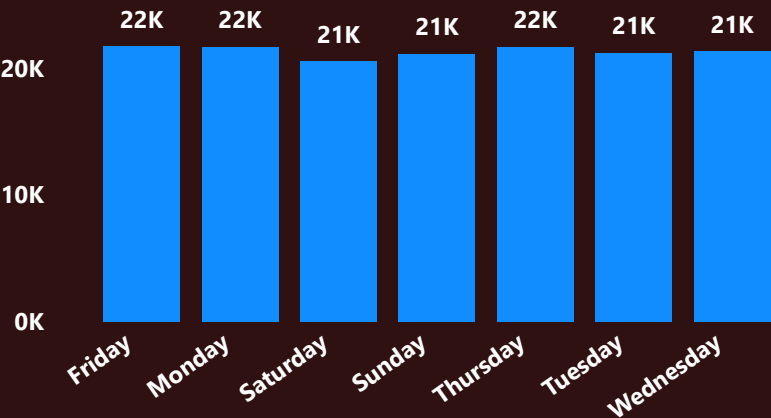
Total Revenue

698.8K

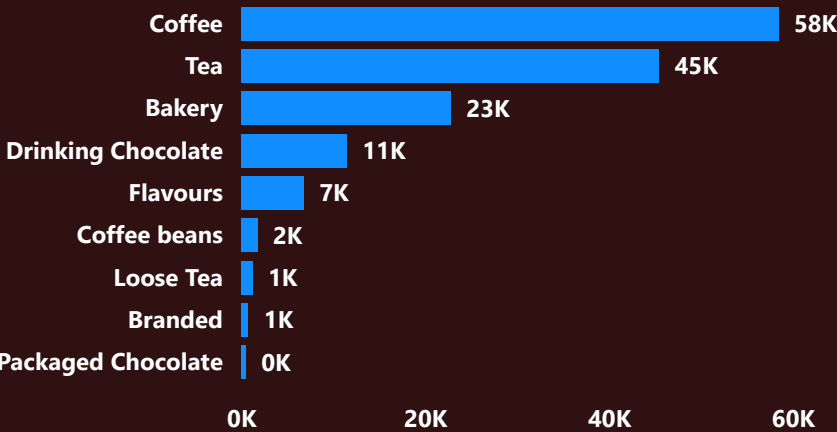
How does Revenue Fluctuate Monthly



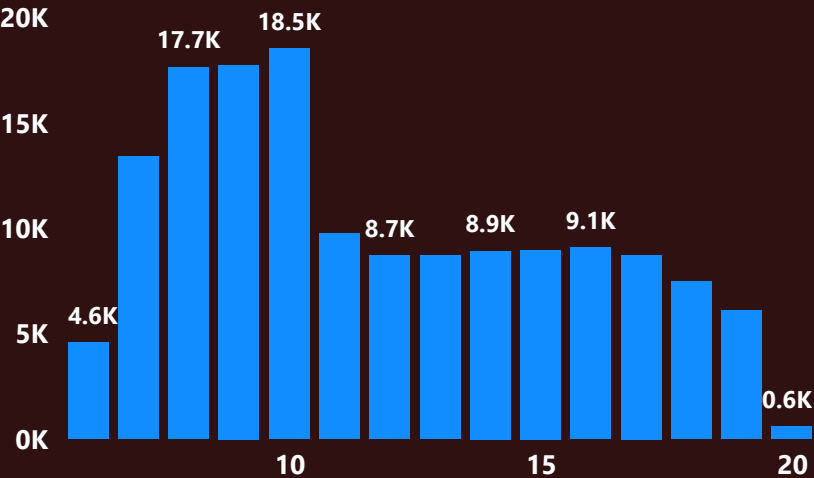
Transaction Frequency Across days of the Week



Transaction Volume per Product Category



Hourly Transaction Distribution Throughout the Day



Top 10 Product Type : Transactions & Revenue Summary

product_type	Count of transaction_id	Sum of Revenue
Barista Espresso	16403	91,406.20
Brewed Chai tea	17183	77,081.95
Hot chocolate	11468	72,416.00
Gourmet brewed coffee	16912	70,034.60
Brewed Black tea	11350	47,932.00
Brewed herbal tea	11245	47,539.50
Premium brewed coffee	8135	38,781.15
Organic brewed coffee	8489	37,746.50
Scone	10173	36,866.12
Drip coffee	8477	31,984.00
Total	119835	5,51,788.02