

# Road Accident Analysis

Road Surface

All

Weather Conditions

All

Total CV Casualties

195.7K

-11.9%

Total CV Accidents

144.4K

-11.7%

CY Fatal Casualties

2.9K

-33.3%

CY Serious Casualties

27.0K


-16.2%

CY slight Casualties


165.8K

-10.6%


Casualties by Vehicle Type

Agricultural


399

Bike


15610

Bus


6573

Car

155804

Other

1446

Van

15905

