

# Credit Card Transaction Report

Revenue

55M

Amount

45M

Total interest

7.8M

Count

656K

Card_Category	Sum of Revenue	Sum of Total_Trans_Amt	Sum of Interest_Earned
Blue	4,61,39,397.74	36957875	64,95,887.74
Silver	55,86,332.28	4586746	8,12,081.28
Gold	24,54,072.16	2024078	3,73,784.16
Platinum	11,35,608.05	953314	1,61,629.05
Total	5,53,15,410.23	44522013	78,43,382.23

Q4

796.68M

Q3

734.04M

Q2

715.38M

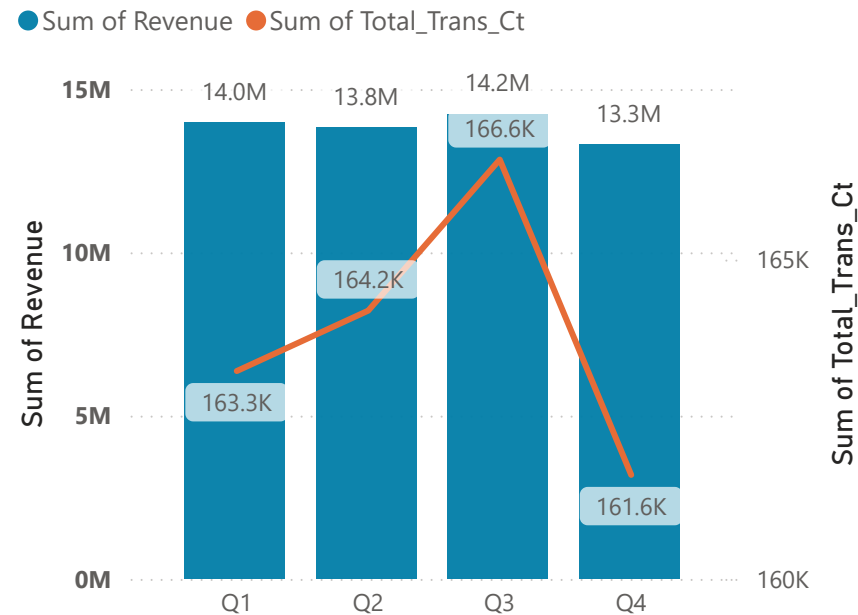
Q1

710.63M

Week\_Start\_Date

All

QTR Revenue and total Trans count



F

M

Silver

Gold

Pla...

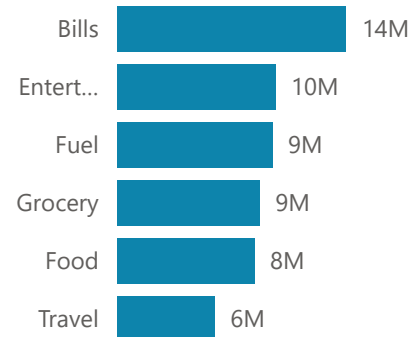
Blue

Med

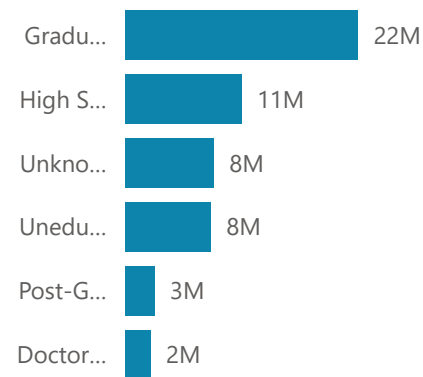
Low

High

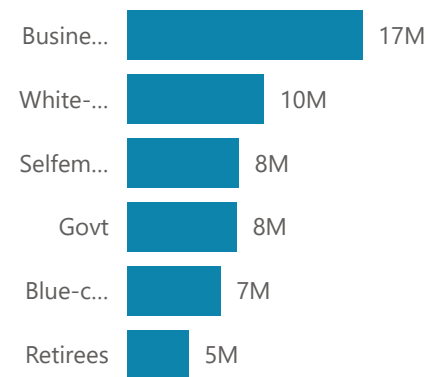
Revenue by Expenditure type



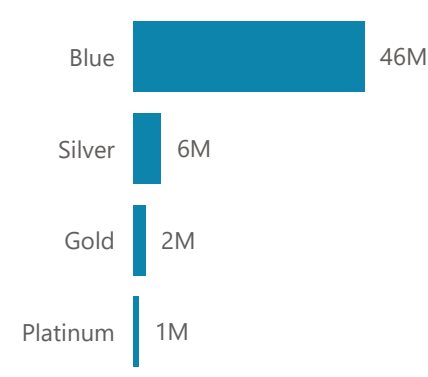
Revenue by Education\_level



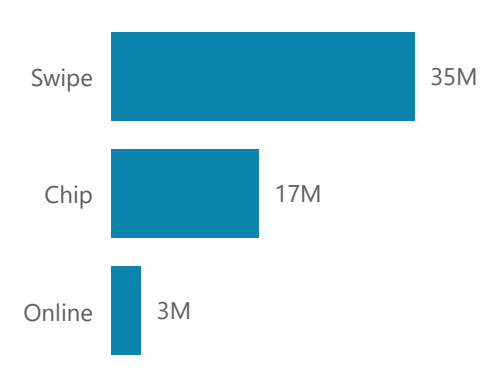
Revenue by Customer\_Job



Revenue by Card\_Category



Revenue by Use\_Chip



# Credit Card Customer Report

Q4

796.68M

Q3

734.04M

Q2

715.38M

Q1

710.63M

Week\_Start\_Date

All

Revenue

55M

Income

576M

Total interest

7.8M

cc score

3.19

M

30.22M

F

25.09M

Silver

Blue

Gold

Platinum

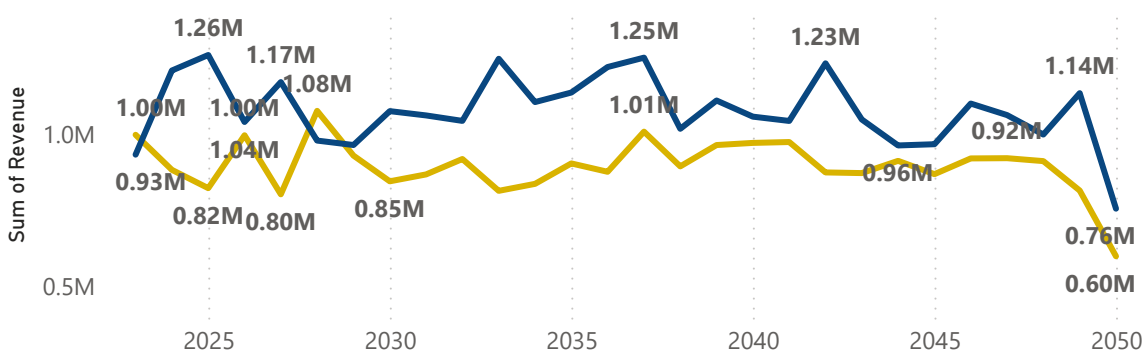
Swipe

Online

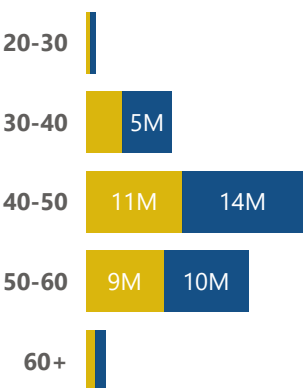
Chip

Sum of Revenue by Year and Gender

Gender ● F ● M

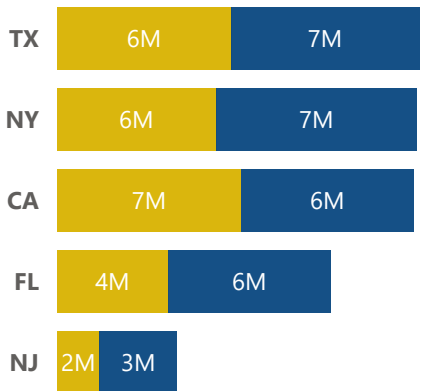


Revenue by Age group

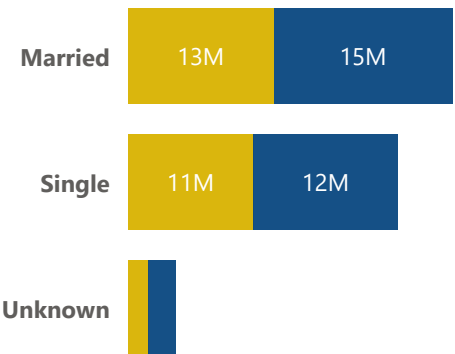


Customer_Job	Sum of Revenue	Sum of Interest_Earned	Sum of Income
Businessman	1,73,87,832.31	25,39,390.31	186959919
White-collar	1,01,14,655.93	14,41,073.93	103930055
Selfemployeed	82,61,757.81	11,19,741.81	75313288
Govt	81,11,701.37	11,60,016.37	88773989
Blue-collar	69,04,278.57	9,52,800.57	72262158
Retirees	45,35,184.24	6,30,359.24	48675030
Total	5,53,15,410.23	78,43,382.23	575914439

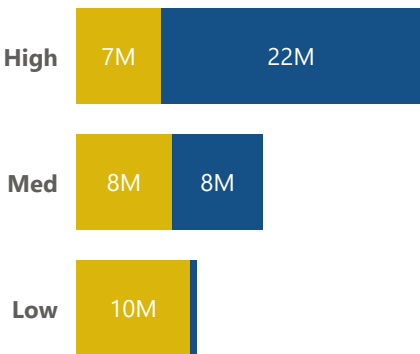
Top 5 Revenue state



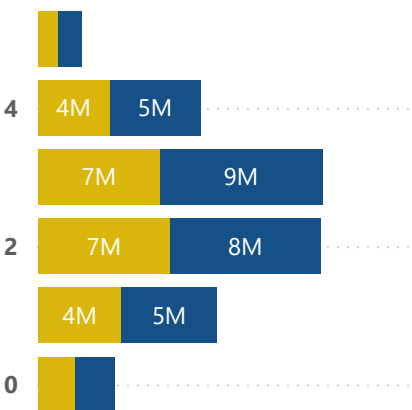
Revenue by Marital Status



Revenue by Income group



Revenue by Dependent count



Revenue by Education level

