

HR Analytic Dashboard

Human Resources

Research &
Development

Sales

Attrition by Gender

Male

Female

1423

Count of EmpID

230

Sum of AttritionCount

37

Average of Age

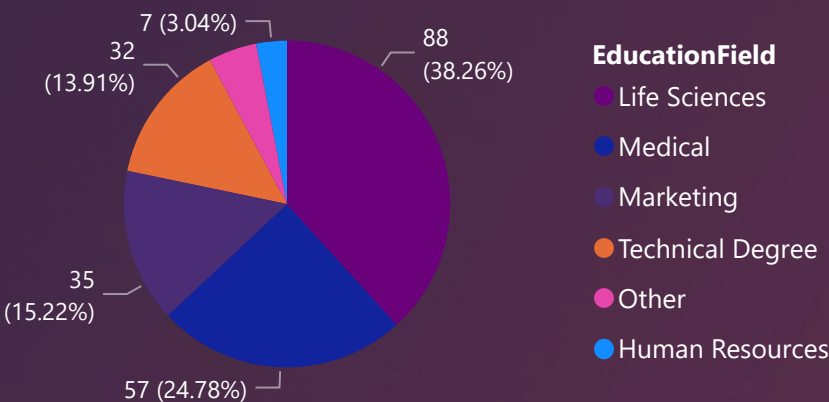
16.2%

attrition_rate

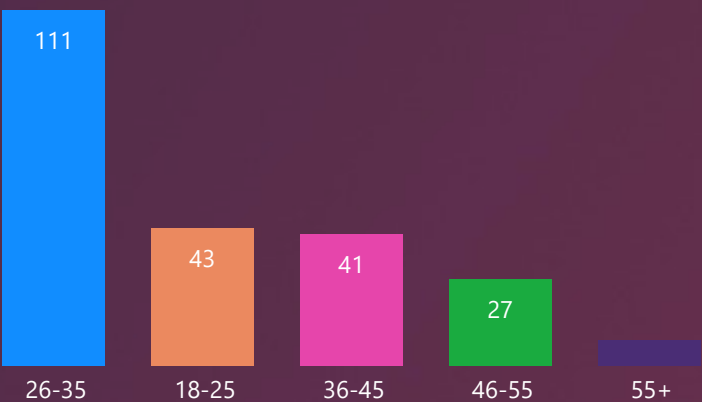
6.52K

Average of MonthlyIncome

Attrition vs EducationField




Attrition vs Age group




JobRole	1	2	3	4	Total
Sales Representative	7	10	9	7	33
Sales Executive	17	9	18	12	56
Research Scientist	11	10	14	9	44
Research Director	0	1	1	0	2
Manufacturing Director	2	2	3	2	9
Manager	1	2	1	1	5
Laboratory Technician	18	8	21	13	60
Human Resources	5	2	3	2	12
Healthcare Representative	2	2	1	4	9
Total	63	46	71	50	230

Attrition vs salary



Attrition vs Job role



Attrition vs % salary hike

