

ELECTRIC VEHICLE DATA ANALYSIS



CAFV Eligibility

EV Type
AllModel
All

State
All

Total Vehicles
150,413

150,413

Average Electric Range
67.83 Miles

67.83 Miles

Total BEV Vehicles
116,745
% of Total: 77.6%

116,745

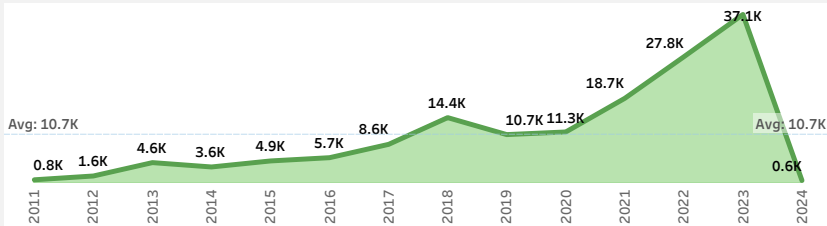
% of Total: 77.6%

Total PHEV Vehicles
33,668
% of Total: 22.4%

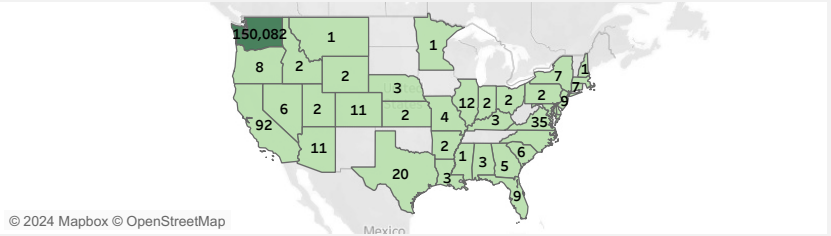
33,668

% of Total: 22.4%

Total Vehicles by Model Year



Total Vehicles by State

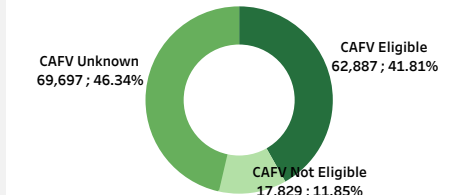


Top 5 Total Vehicles by Make Top N 5

Top N 5

TESLA	68,939 ; 63.54%
NISSAN	13,497 ; 12.44%
CHEVROLET	12,024 ; 11.08%
FORD	7,601 ; 7.01%
BMW	6,439 ; 5.93%

Total Vehicles by CAFV Eligibility



Total Vehicles by Model

Model	Make	EV Type	Total Vehicles	% of Total
MODEL Y	TESLA	BEV	28,501	18.95%
MODEL 3	TESLA	BEV	27,708	18.42%
LEAF	NISSAN	BEV	13,187	8.77%
MODEL S	TESLA	BEV	7,609	5.06%
BOLT EV	CHEVROLET	BEV	5,732	3.81%
MODEL X	TESLA	BEV	5,114	3.40%
VOLT	CHEVROLET	PHEV	4,890	3.25%