

ECOMMERCE SALES DASHBOARD

Segment

Select all

Consumer

Corporate

Home Office

YTD Sales

\$11.53M

-0.83% ▼

YTD Profit

\$1.34M

4.50% ▲

YTD Quantity

107.2 K

-7.29% ▼

Profit Margin

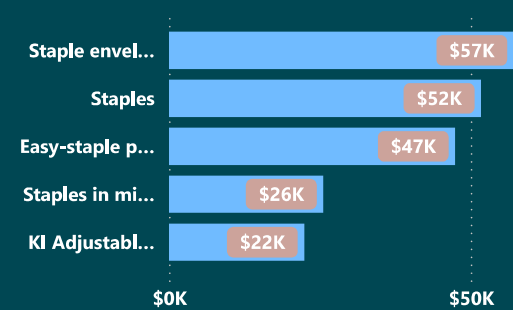
11.58%

5.37% ▲

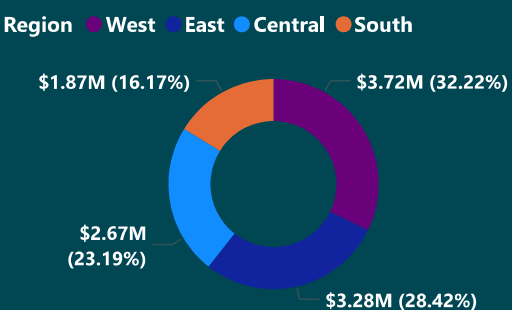
Sales by Category

Category	YTD Sales	PYTD Sales	YoY Sale	Sales Trend
Office Supplies	\$6.92M	7.00M	-1.22%	▼
Furniture	\$2.52M	2.50M	0.73%	▲
Technology	\$2.10M	2.13M	-1.37%	▼

TOP 5 Products by YTD Sales

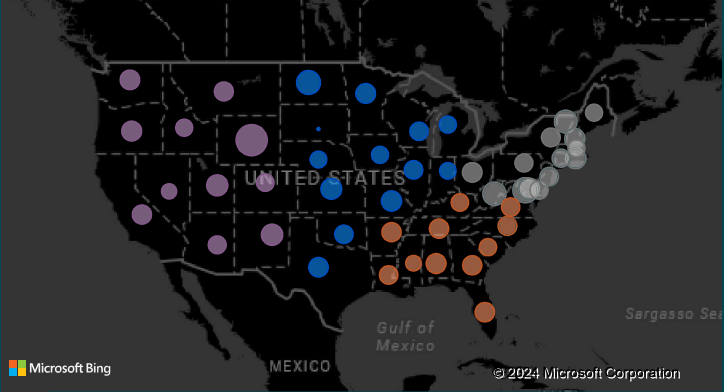


YTD Sales by Region

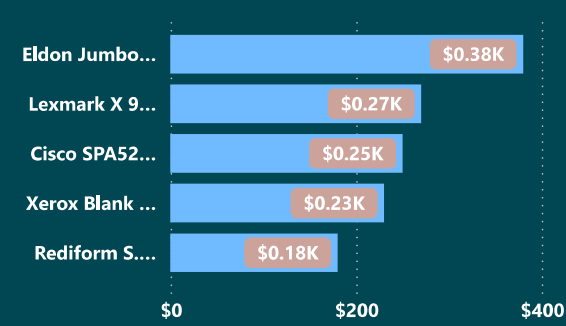


Sales by States

customer_region ● Central ● East ● South ● West



BOTTOM 5 Products by YTD Sales



YTD Sales by Shipping Type

