

HR.ATTRITION DASHBOARD



Total Employees

2,925

Female

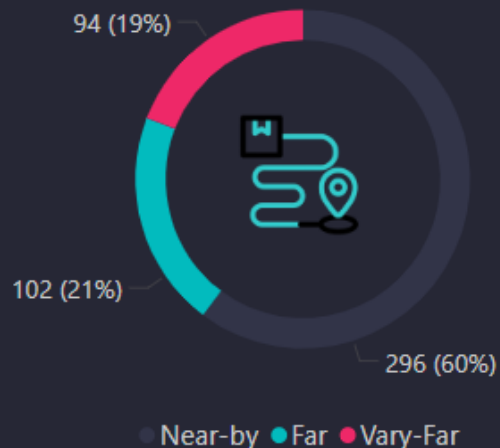
HR


R&D

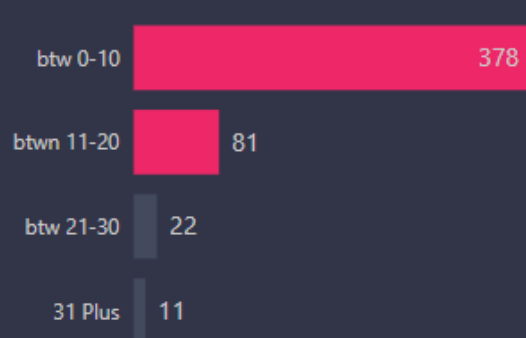
Sales

Male

Attrition by Distance to work



Attrition by Working  Group



Attrition by Job Satisfaction Status



Total Attrition

492

Attrition Rate

17%

Attrition By
by Department



Female Attrition

180



Male Attrition

312



HR.ATTRITION DASHBOARD



Total Employees

2,925

Female

HR

R&D

Sales

Male

Attrition by Business Travel

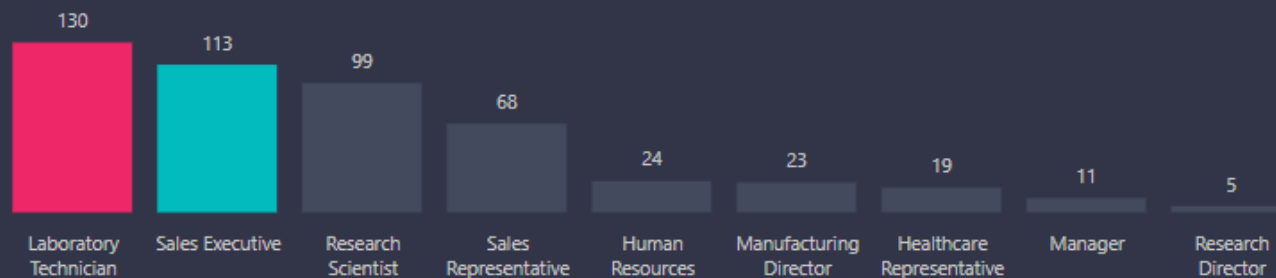
- Travel Rarely **325**
- Travel Frequently **141**
- Non-Travel **26**



Attrition by Job Role

Attrition Rate

17%



Attrition by Employees Education



Associates Degree

93



Master Degree

120



High School

65



Doctoral Degree

130



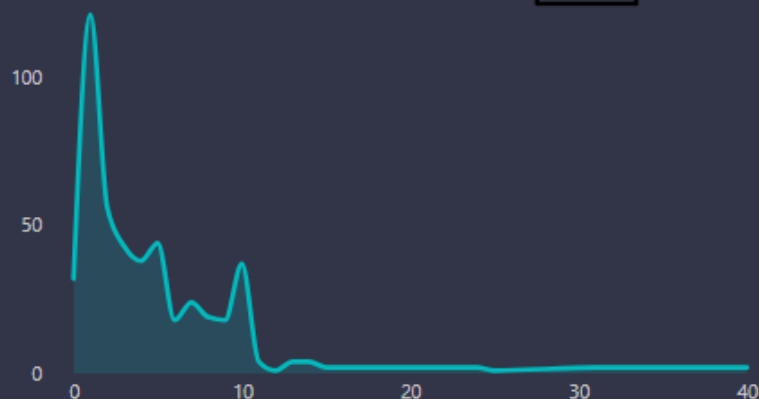
Bachelor

204

HR.ATTRITION DASHBOARD

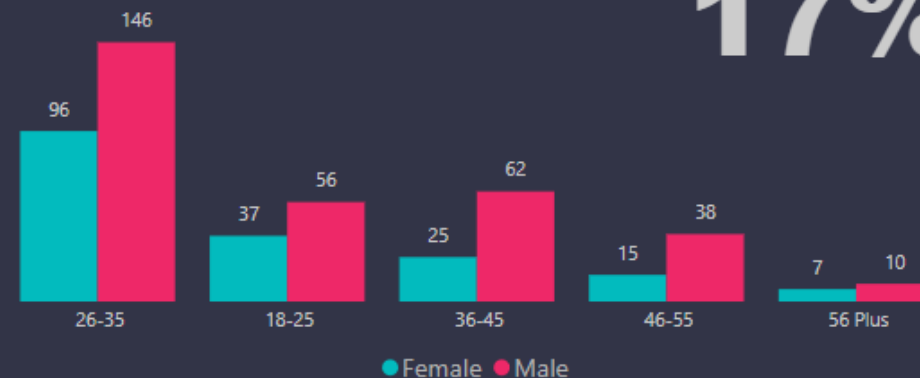


Attrition by YearsAt Company



Attrition by Age Bucket and Gender

Attrition Rate
17%



Dept

Gender

Total Employees
2,925

HR

R&D

Sales

Female

Male



Attrition by Employees with Low Performance

79



Attrition by Employees with High Performance

413

