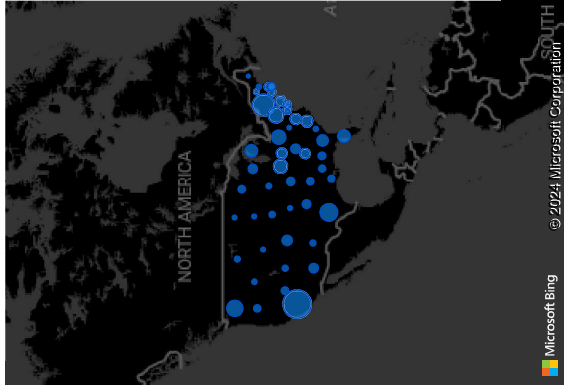


SuperMarket Sales Dashboard

Sum of Sales and Sum of Profit by State



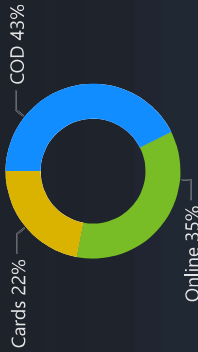
Central

East

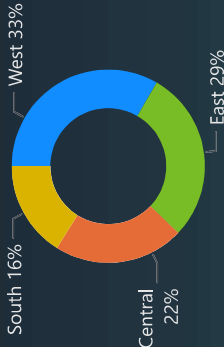
South

West

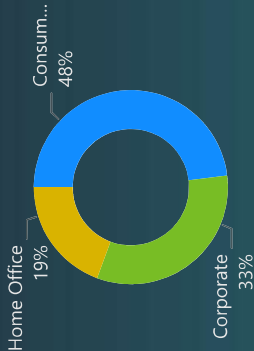
Sales by Payment Mode



Sales by Region



Sales by Segment



22K

Sum of Quantity

175K

Sum of Profit

1.57M

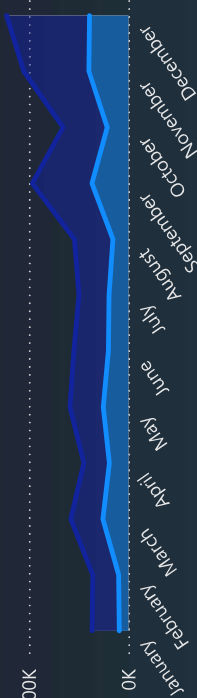
Sum of Sales

4


Average of Ship Days

Sales by Year

Year ● 2019 ● 2020

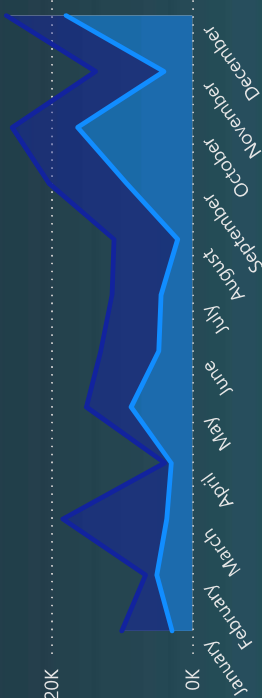


Sales by Category

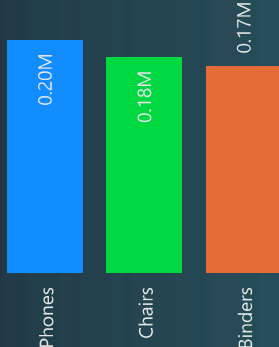


Profit by Year

Year ● 2019 ● 2020



Sales by Sub-Category



Sales by Ship Mode

