

# College Fest


---

## NOTE

- This Spring MVC application, after running it on the server, can be accessed at the URL <http://localhost:8080/CollegeFest/students/list> where 8080 is the port number of the Tomcat Server. If your port number is different than 8080 kindly replace the 8080 in URL with your Tomcat Port Number
- A screen recorded demonstration of all CRUD operations and the responsiveness of the web pages is available on the README render.

## SCREENSHOTS

### 1. The list of all the Students




[Add Student](#)

LIST OF ALL STUDENTS

NAME	DEPARTMENT	COUNTRY	ACTION	
Harry Potter	Defence Against Dark Arts	England	<a href="#">UPDATE</a>	<a href="#">DELETE</a>
Jack Reacher	Criminology	USA	<a href="#">UPDATE</a>	<a href="#">DELETE</a>
Geeta Vishwas	Journalism	India	<a href="#">UPDATE</a>	<a href="#">DELETE</a>
T'Challa	Metallurgy	Wakanda	<a href="#">UPDATE</a>	<a href="#">DELETE</a>

## 2. The blank Student Form to save the Student Details

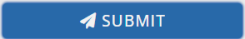
 College Fest

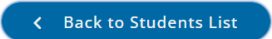
ADD A NEW STUDENT

Name


Department

Country

 SUBMIT

 < Back to Students List

## 3. The validation on the Student Form

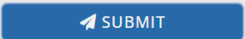
 College Fest

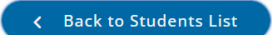
ADD A NEW STUDENT

Name

Department


Country

 SUBMIT

 < Back to Students List

! Please fill out this field.

#### 4. The Student's Details are entered in the Student Form

 College Fest

ADD A NEW STUDENT

Name

Robert Langdon

Department

Symbology


Country

USA

SUBMIT

< Back to Students List

#### 5. The updated list of the Students

 College Fest [Add Student](#)

LIST OF ALL STUDENTS

NAME	DEPARTMENT	COUNTRY	ACTION	
Harry Potter	Defence Against Dark Arts	England	<a href="#">UPDATE</a>	<a href="#">DELETE</a>
Jack Reacher	Criminology	USA	<a href="#">UPDATE</a>	<a href="#">DELETE</a>
Geeta Vishwas	Journalism	India	<a href="#">UPDATE</a>	<a href="#">DELETE</a>
T'Challa	Metallurgy	Wakanda	<a href="#">UPDATE</a>	<a href="#">DELETE</a>
Robert Langdon	Symbology	USA	<a href="#">UPDATE</a>	<a href="#">DELETE</a>

6. To update the Student Details, we are directed to the Student Form page with pre-filled values of the selected Student

## UPDATE THE STUDENT DETAILS

Name  
Robert Langdon

Department  
Religious Iconology and Symbolology








Country  
USA

 SUBMIT

[< Back to Students List](#)

7. The updated Student's details in the list of the Students page

## LIST OF ALL STUDENTS

 NAME	 DEPARTMENT	 COUNTRY	 ACTION	
Harry Potter	Defence Against Dark Arts	England	 UPDATE	 DELETE
Jack Reacher	Criminology	USA	 UPDATE	 DELETE
Geeta Vishwas	Journalism	India	 UPDATE	 DELETE
T'Challa	Metallurgy	Wakanda	 UPDATE	 DELETE
Robert Langdon	Religious Iconology and Symbolology	USA	 UPDATE	 DELETE

8. On clicking the delete button, a pop up is generated to confirm the deletion

College Fest

Add Student

LIST OF ALL STUDENTS

NAME	DEPARTMENT	COUNTRY	ACTION	
Harry Potter	Defence Against Dark Arts	England	UPDATE	DELETE
Jack Reacher	Criminology		UPDATE	DELETE
Geeta Vishwas	Journalism		UPDATE	DELETE
T'Challa	Metallurgy		UPDATE	DELETE
Robert Langdon	Religious Iconology and Symbology	USA	UPDATE	DELETE

localhost:8080  
Are you sure you want to delete this student details?  
OK Cancel

localhost:8080/CollegeFest/students/delete?studentid=10

9. The updated list of the Students

College Fest

Add Student

LIST OF ALL STUDENTS

NAME	DEPARTMENT	COUNTRY	ACTION	
Harry Potter	Defence Against Dark Arts	England	UPDATE	DELETE
Jack Reacher	Criminology	USA	UPDATE	DELETE
Geeta Vishwas	Journalism	India	UPDATE	DELETE
T'Challa	Metallurgy	Wakanda	UPDATE	DELETE