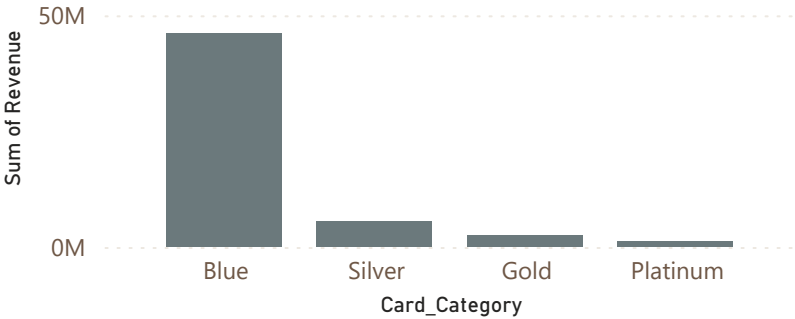


Sum of Revenue by Card\_Category



week_num2	Current_week_Renvenue	Privious_week_Renvenue	wow_revenue
52	9,33,134.43	1070439	-12.8%
51	10,70,439.10	1026549	4.3%
50	10,26,549.11	980152	4.7%
49	9,80,152.37	1008777	-2.8%
48	10,00,776.60	1017100	-2.3%
Total	9,33,134.43	1070439	-12.8%

# Credit Card Transaction Report

Revenue

55M

Total Interest

7.8M

Amount

45M

Card_Category	Sum of Revenue	Sum of Total_Trans_Amt	Sum of Inte
Silver	5586332	4586746	
Platinum	1135608	953314	
Gold	2454072	2024078	
Blue	46139398	36957875	
Total	55315410	44522013	

Q4

Q3

Q2

Q1

Med

Low

High

Week\_Start\_Date

All

F

M

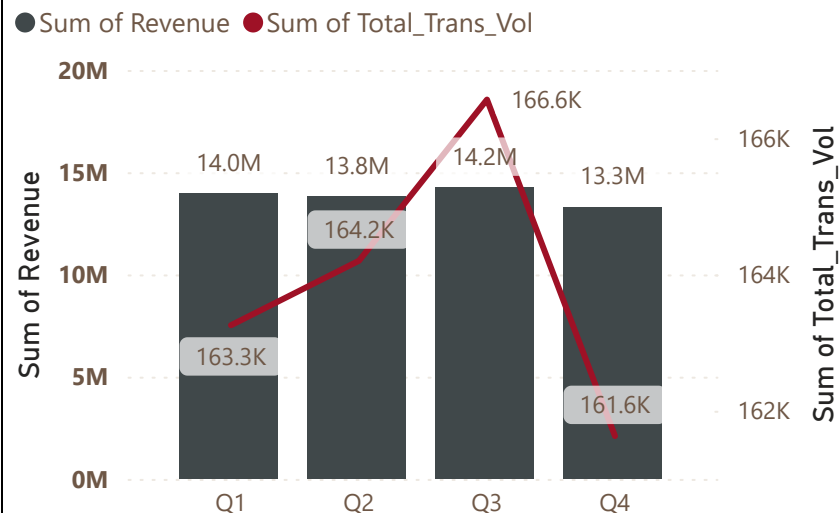
Silver

Gold

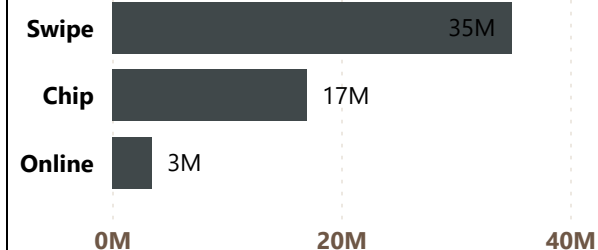
Blue

Platinum

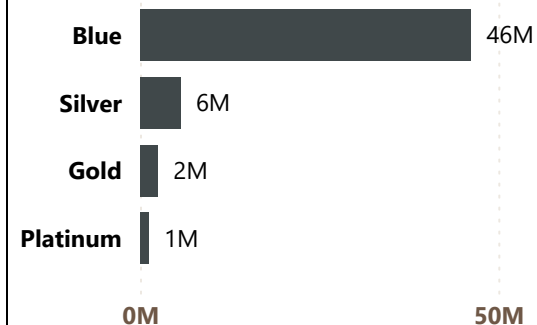
QTR Revenue and total trans count



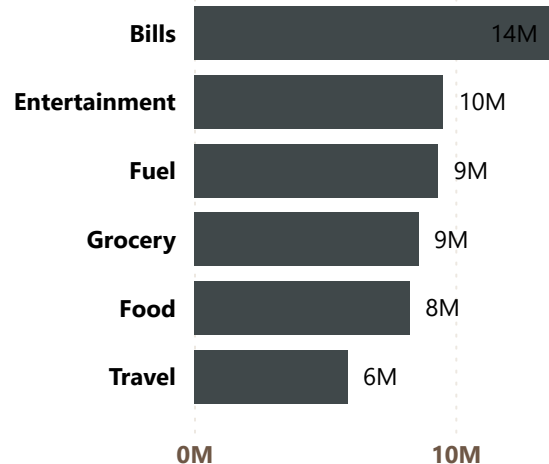
Revenue by Exp Type



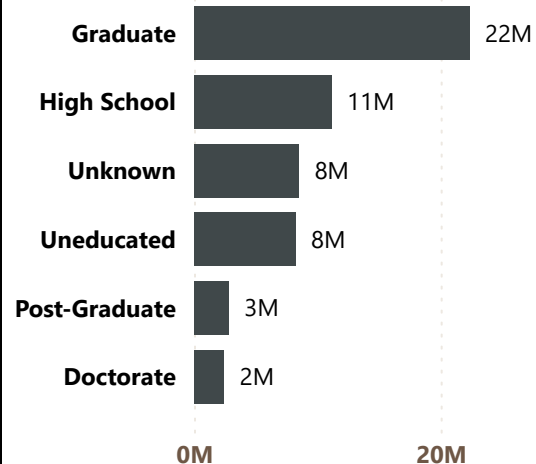
Revenue by Exp Type



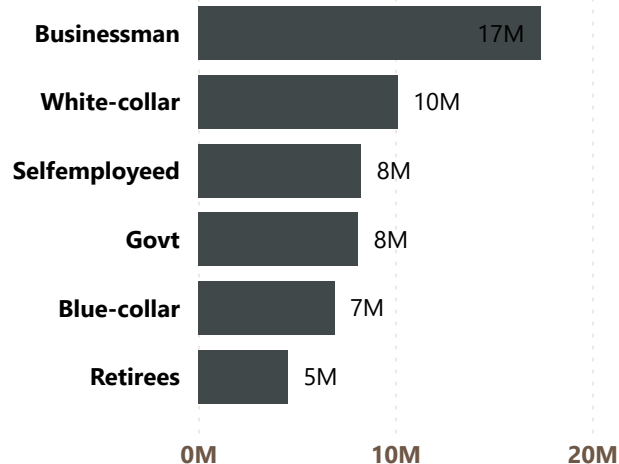
Revenue by Exp Type



Revenue by Education



Revenue by Customer Job



# Credit Card Customer Report

Revenue

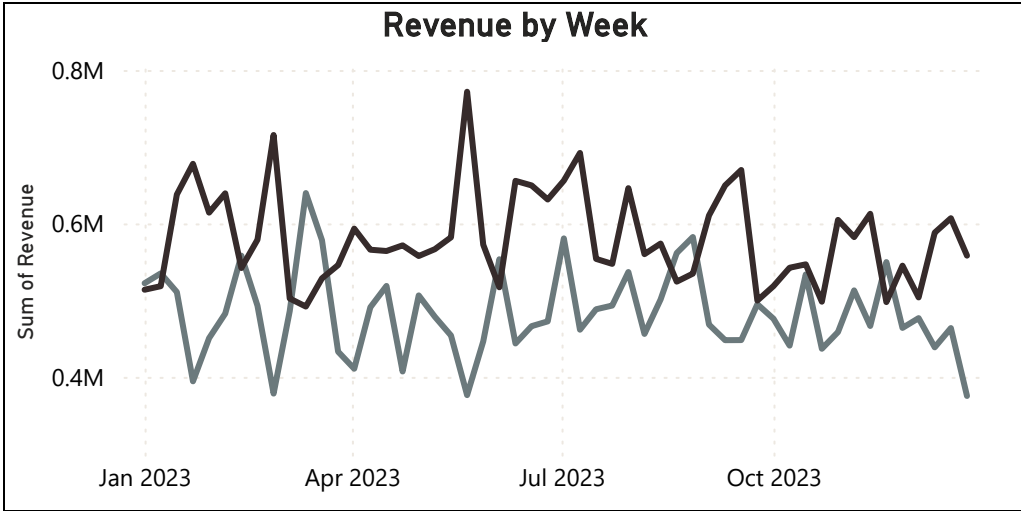
55M

Total Interest

7.8M

Income

576M



Q4

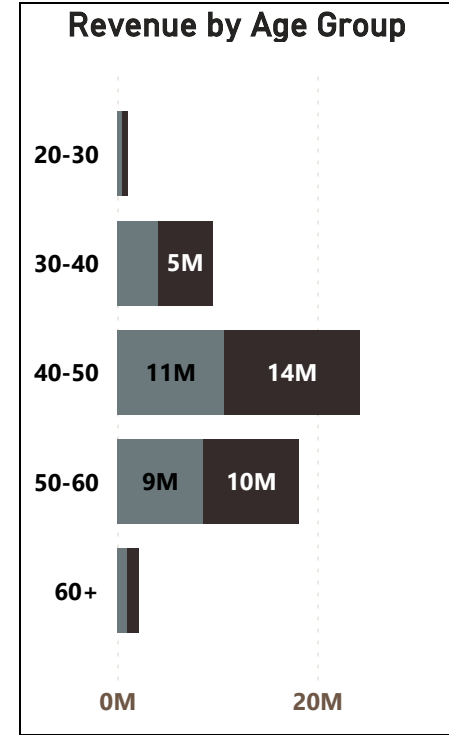
Q3

Q2

Q1

Week\_Start\_Date

All



M 30M

F 25M

Med

Low

High

Silver

Blue

Gold

Platinum

Customer_Job	Sum of Revenue	Sum of Total_Trans_Amt	Sum of Income
Businessman	17387832	14285412	18695997
White-collar	10114656	8221742	10393005
Govt	8111701	6507875	8877398
Selfemployed	8261758	6395026	7531328
Blue-collar	6904279	5488838	7226215
Retirees	4535184	3623120	4867503
Total	55315410	44522013	57591443

