

Credit Card Customer Report

\$2

\$3

\$1

\$4

Year, Month, Day

All

55M

Sum of R...

45M

Sum of T...

8M

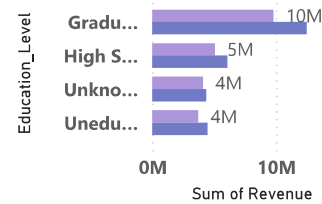
Sum of ...

65...

Sum of ...

Sum of Revenue by Education_Level and Gender

Gender ● F ● M



M

F

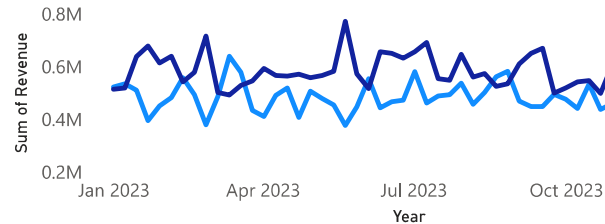
Silver

Blue

Gold

Platin...

Sum of Revenue by Year, Month, Day and Gender



Customer_Job	Sum of Revenue	Sum of Total_Trans_Amt	Sur
Businessman	17387832	14285412	
White-collar	10114656	8221742	
Selfemployeed	8261758	6395026	
Govt	8111701	6507875	
Blue-collar	6904279	5488838	
Total	55315410	44522013	

Swipe

740M

Online

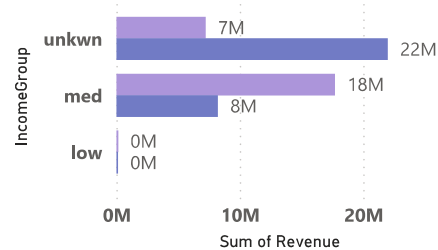
737M

Chip

737M

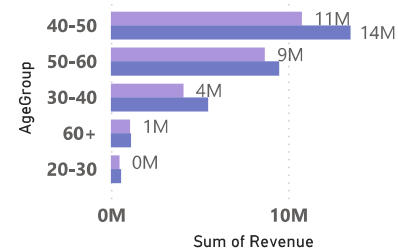
Sum of Revenue by IncomeGroup and Gender

Gender ● F ● M



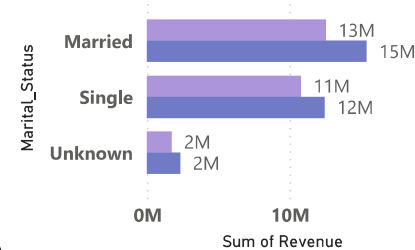
Sum of Revenue by AgeGroup and Gender

Gender ● F ● M



Sum of Revenue by Marital_Status and Gender

Gender ● F ● M



Sum of Revenue by state_cd and Gender

Gender ● F ● M

