

HR ANALYTICS DASHBOARD

Associates De...

Bachelor's De...

Doctoral Degr...

High School

Master's Degree

Overall Employees

282

Attrition

44

Attrition Rate

15.60%

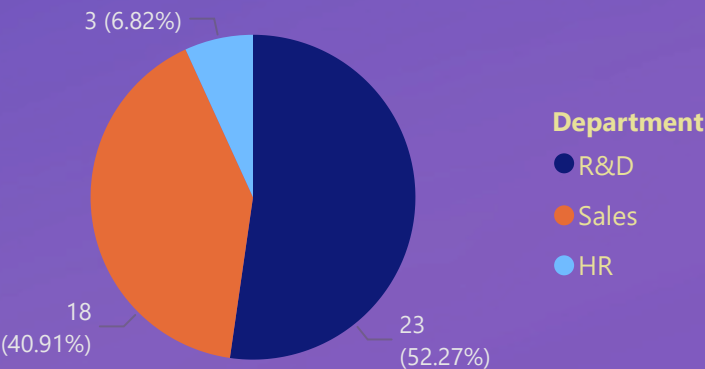
Active Employees

238

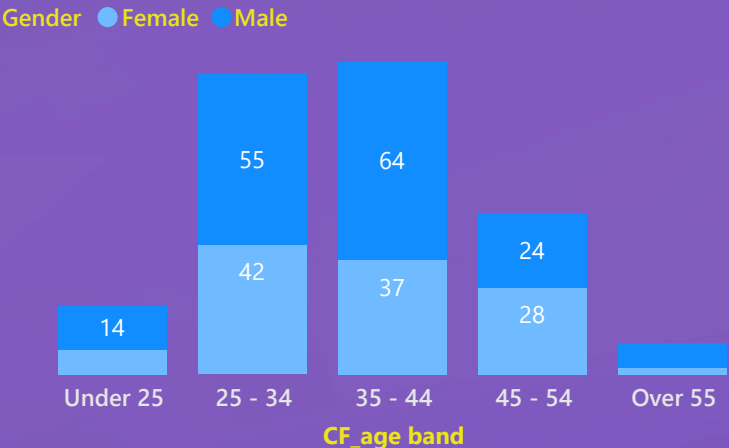
Average Age

37

Department wise Attrition



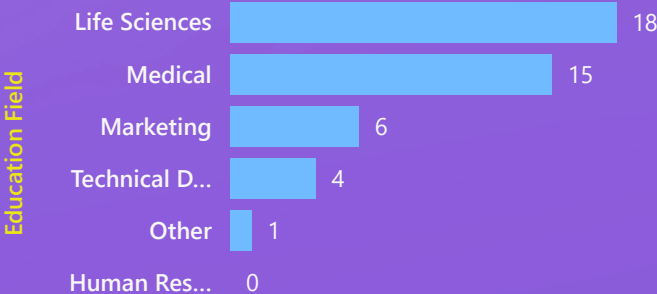
No. of Employees by Age Group



Job Satisfaction Rating

Job Role	1	2	3	4	Total
Sales Executive	10	14	18	24	66
Laboratory Technician	11	12	15	19	57
Research Scientist	10	6	18	12	46
Manufacturing Director	6	6	11	10	33
Healthcare Representative	7	3	5	6	21
Manager	2	1	5	11	19
Sales Representative	1	4	7	3	15
Research Director	3	3	3	4	13
Human Resources	2	5	1	4	12

Education Field wise Attrition



Attrition Rate by Gender for Different Age Group

