

# Sample Sales Dashboard / Report

Total Revenue

80.6K

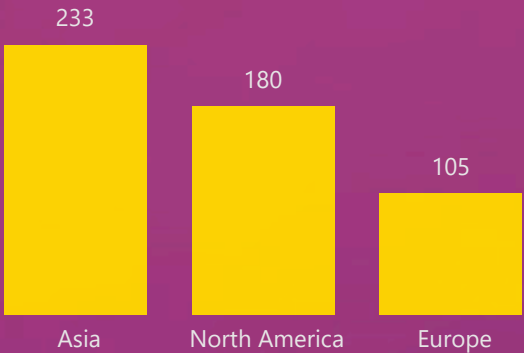
Customers Served

240

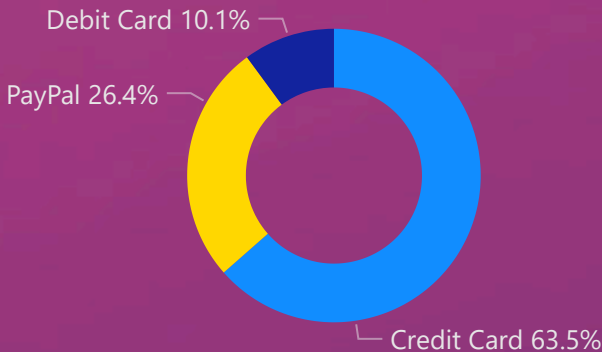
Units Sold

518

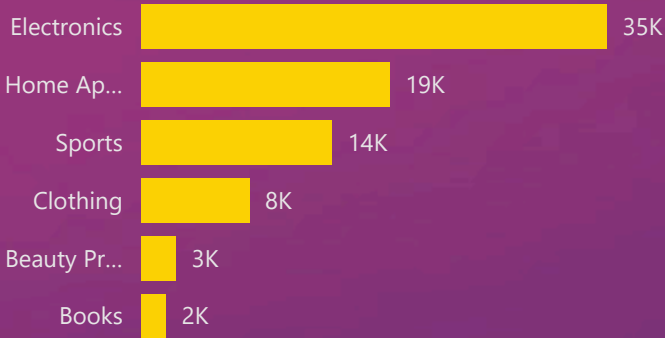
Units Sold by Region



Total Revenue by Payment Method



Revenue by Category



Product Category Sum of Units Sold

Product Category	Sum of Units Sold
Beauty Products	46
Books	114
Clothing	145
Electronics	66
Home Appliances	59
Sports	88
<b>Total</b>	<b>518</b>

Sum of Total Revenue by Year, Quarter, Month and Day

