

**\$1.20M**  
TOTAL SALES



**\$141**  
AVERAGE SALES



**8523**  
NUMBER OF ITEMS



**3.9**  
AVERAGE RATING



#### FILTER PANEL

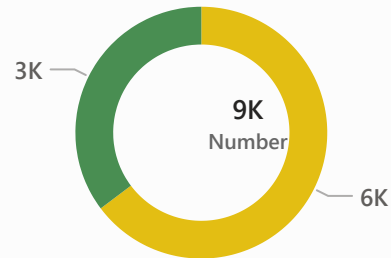
Outlet Location Type  
All

Outlet Size  
All

Item Type  
All

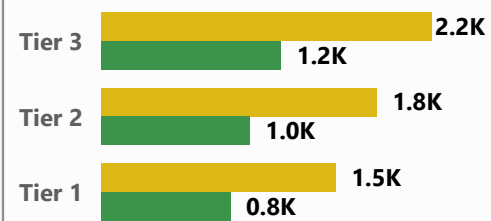
#### FAT CONTENT

Low Fat Regular

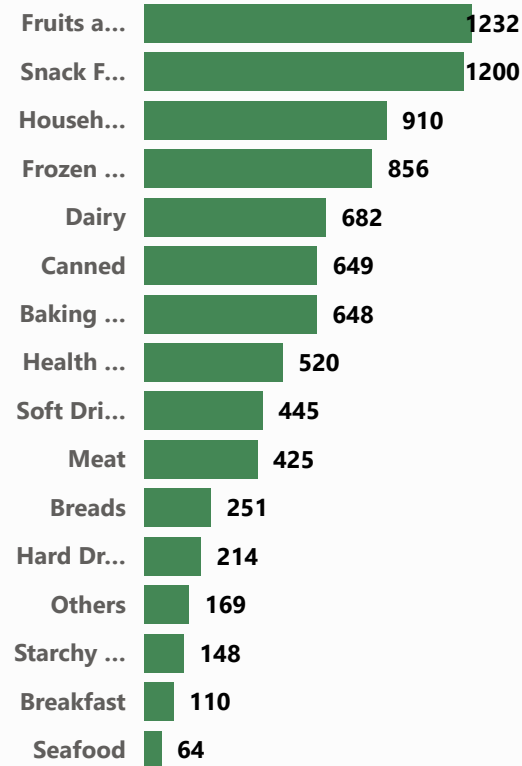


#### FAT BY OUTLET

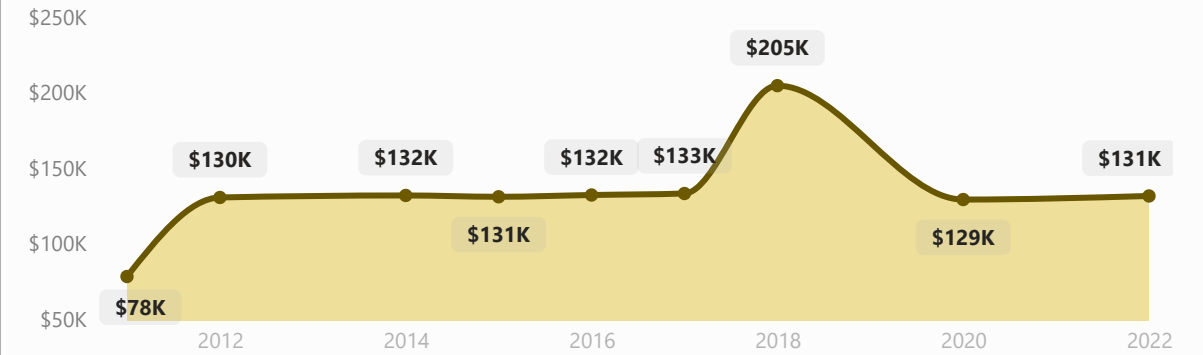
Low Fat Regular



#### ITEM TYPE

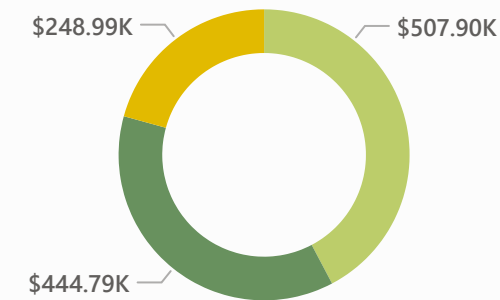


#### OUTLET ESTABLISHMENT

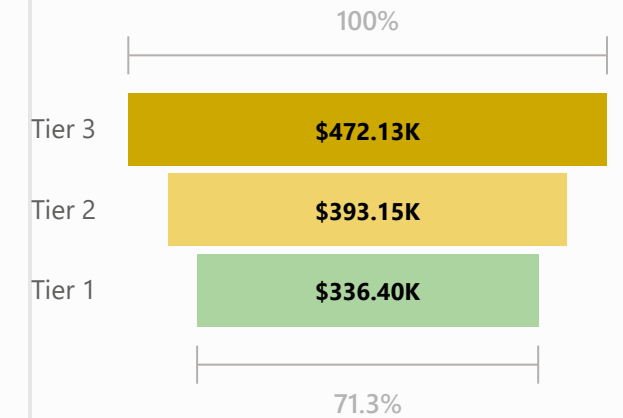


#### OUTLET SIZE

Outlet Size Medium Small High



#### Outlet Location



#### OUTLET TYPE

Outlet Type	Total Sales	Number of Items	Average Sales	Average Rating	Item Visibility
Grocery Store	\$151.94K	1083	\$140	4	0.10
Supermarket Type1	\$787.55K	5577	\$141	4	0.06
Supermarket Type2	\$131.48K	928	\$142	4	0.06
Supermarket Type3	\$130.71K	935	\$140	4	0.06