

# Credit Card Transaction Report

Revenue

55M

Amount

45M

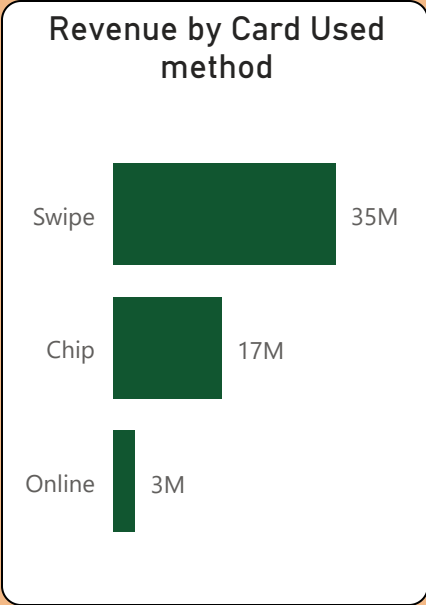
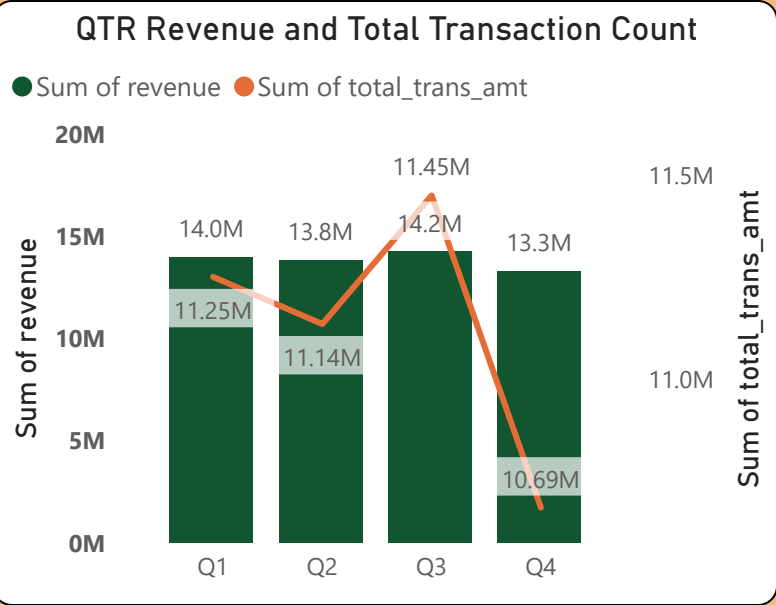
Total Interest

8M

Interest Count

656K

card_category	Sum of revenue	Sum of total_trans_amt	Sum of interest_earned
Blue	46,139,397.74	36957875	6,495,887.74
Silver	5,586,332.28	4586746	812,081.28
Gold	2,454,072.16	2024078	373,784.16
Platinum	1,135,608.05	953314	161,629.05
Total	55,315,410.23	44522013	7,843,382.23

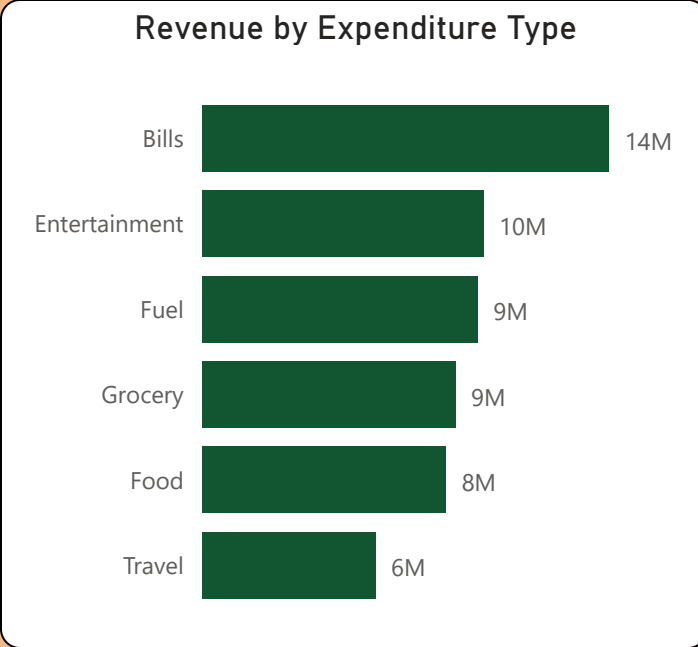


Silver

Blue

Gold

Platinum



Week Start Date

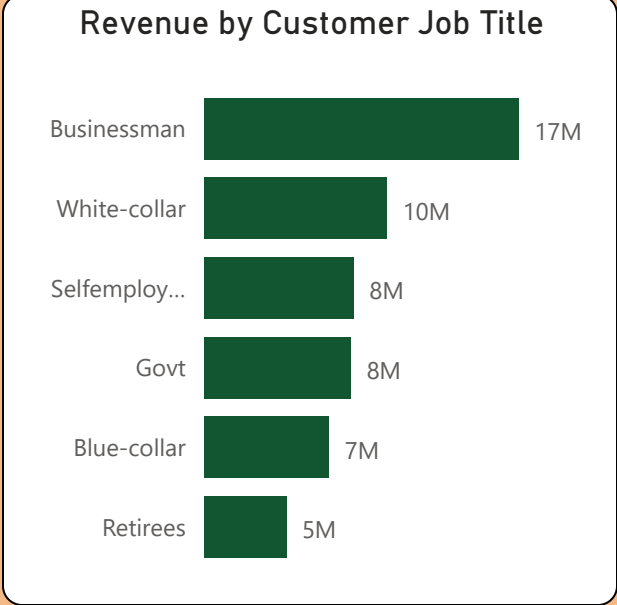
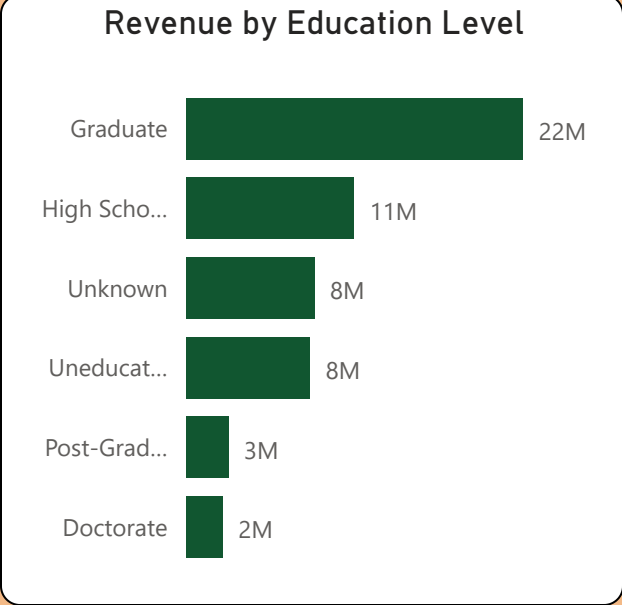
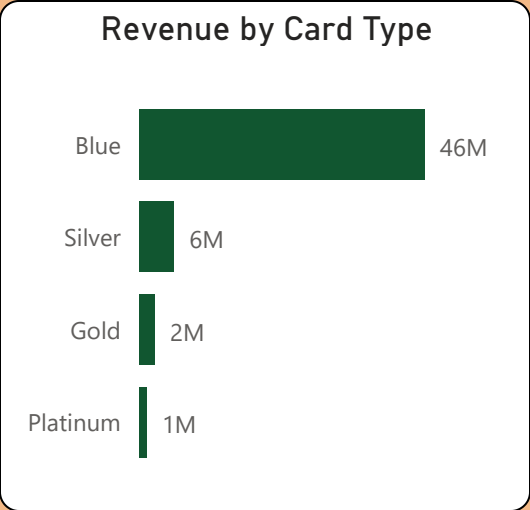
All

Q4

Q3

Q2

Q1



# Credit Card Customer Report

Silver

Blue

Gold

Platinum

Week Start Date

All

Revenue

55M

Total Interest

8M

Income

576M

CSS

3.19

M

30M

F

25M

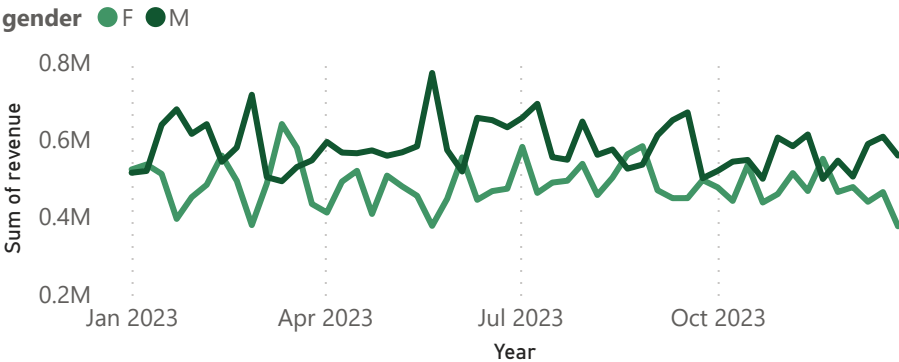
Q4

Q3

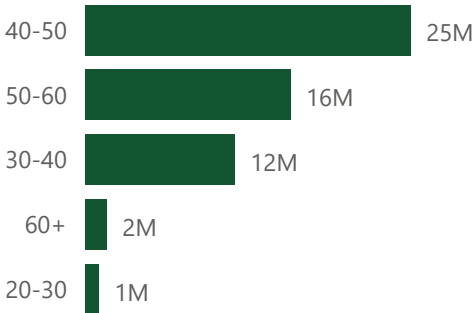
Q2

Q1

Sum of revenue by Year, Month, Day and gender

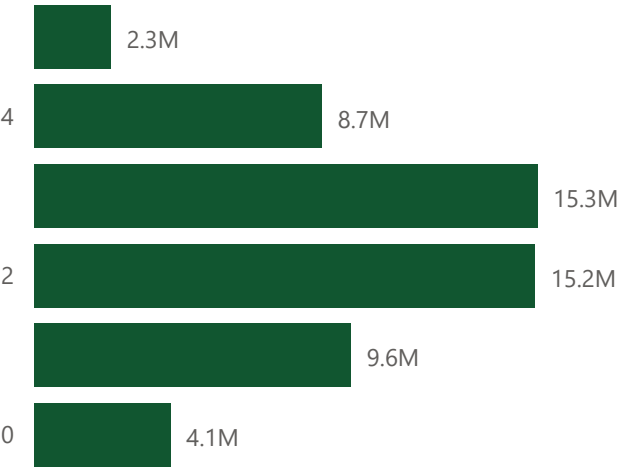


Revenue by Age Group

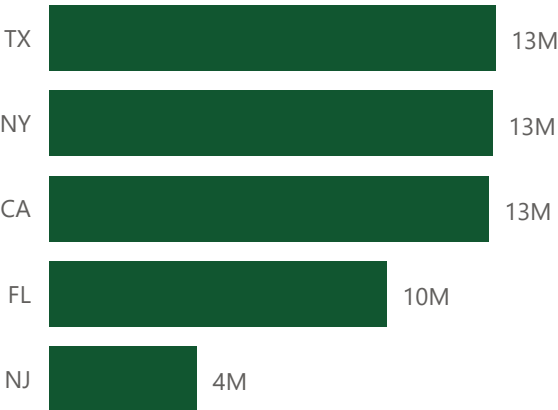


customer_job	Sum of revenue	Sum of interest_earned	Sum of income
Businessman	17,387,832.31	2,539,390.31	186959919
White-collar	10,114,655.93	1,441,073.93	103930055
Selfemployeed	8,261,757.81	1,119,741.81	75313288
Govt	8,111,701.37	1,160,016.37	88773989
Blue-collar	6,904,278.57	952,800.57	72262158
Retirees	4,535,184.24	630,359.24	48675030
Total	55,315,410.23	7,843,382.23	575914439

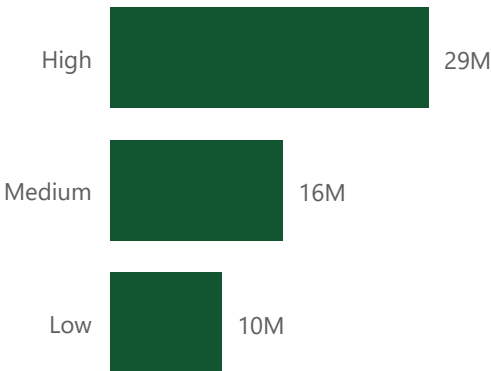
Revenue by Dependent Count



Revenue by State



Revenue by Income



Revenue by Income

