



SWEET ESCAPE PVT. LTD

Total Orders

2657

Total Revenue

1591.01K

Total Items

382

Total customers

1472

Locations

102

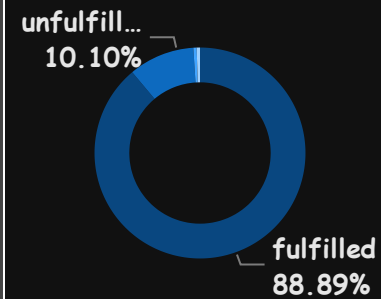
Start Date

10 October 2023

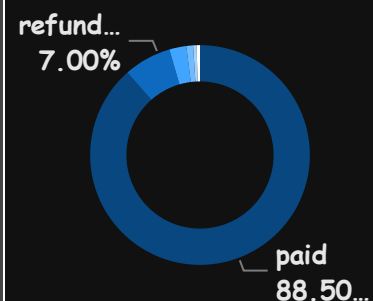
End Date

12 April 2024


ORDER STATUS



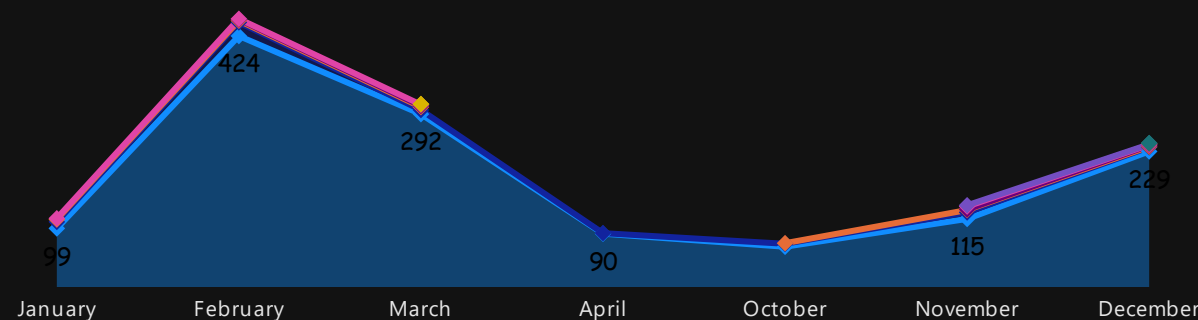
FINANCIAL STATUS



ITEMS IN DEMAND



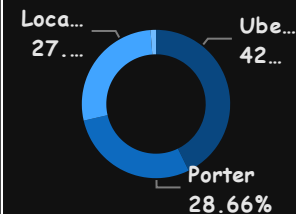
Sales by Month




Vendor

- ☐ Custom Bundle
- ☐ Sweet Escape
- ☐ The Rolling Pinn

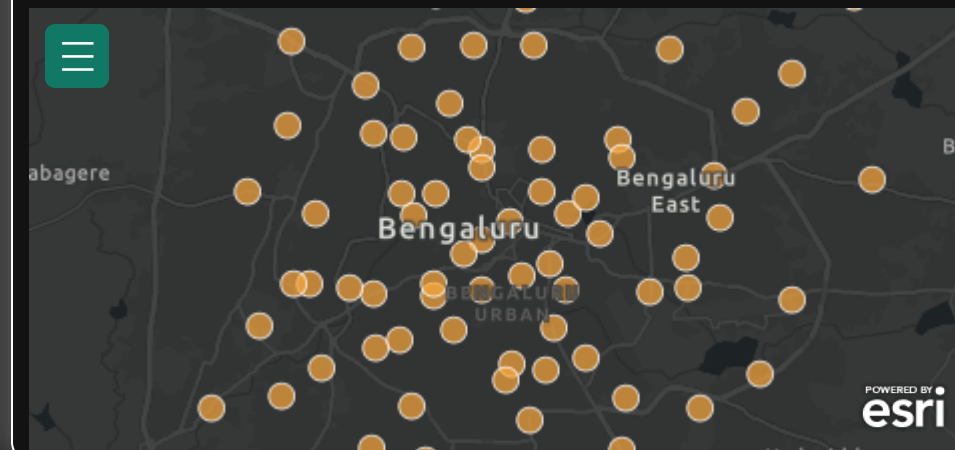
Shipping



Total Spending vs Order Frequency



Orders successfully delivered



Year	Month	Sum of Total Amount	Sum of Quantity
2024	January	153057	143
2024	February	360418	492
2024	March	392830	346
2024	April	118538	92
2023	October	108086	81
2023	November	138754	190
Total		1571395	1642

