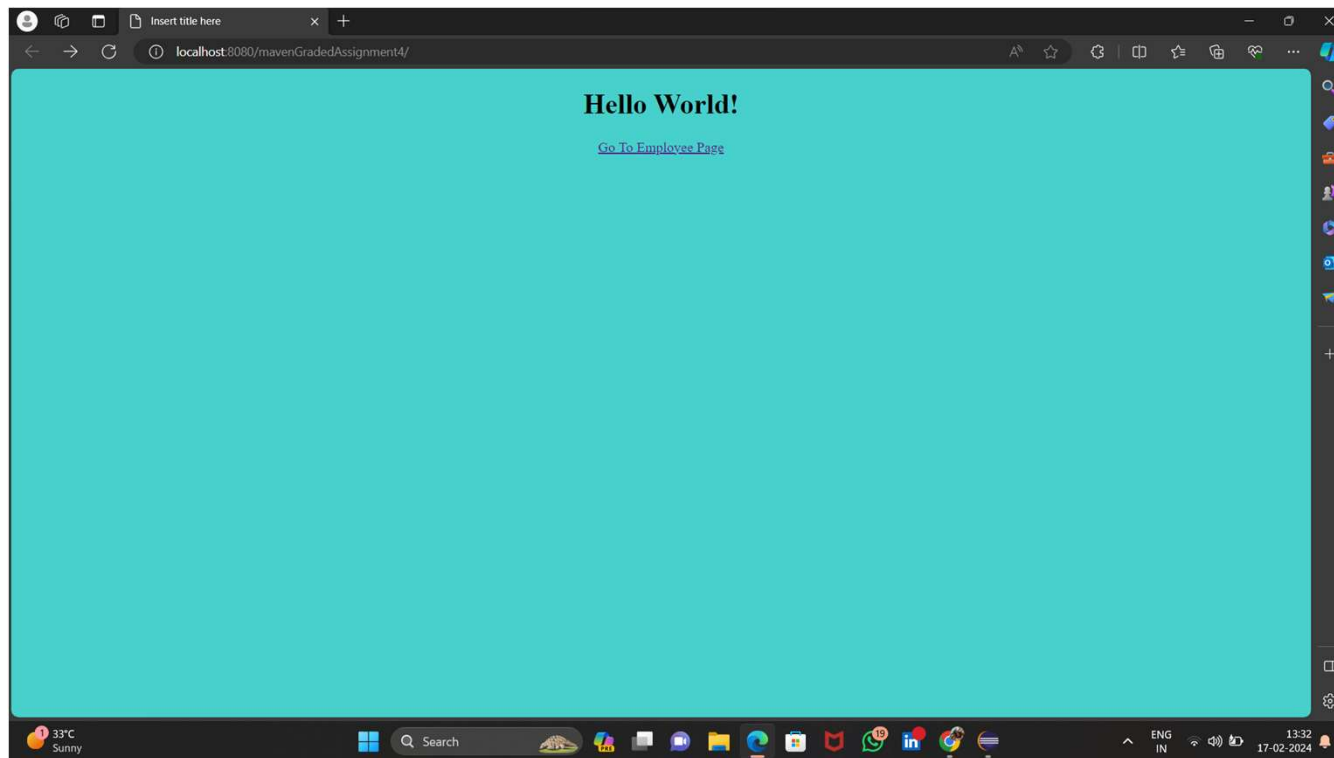


Wellcome page



Showing Employee data

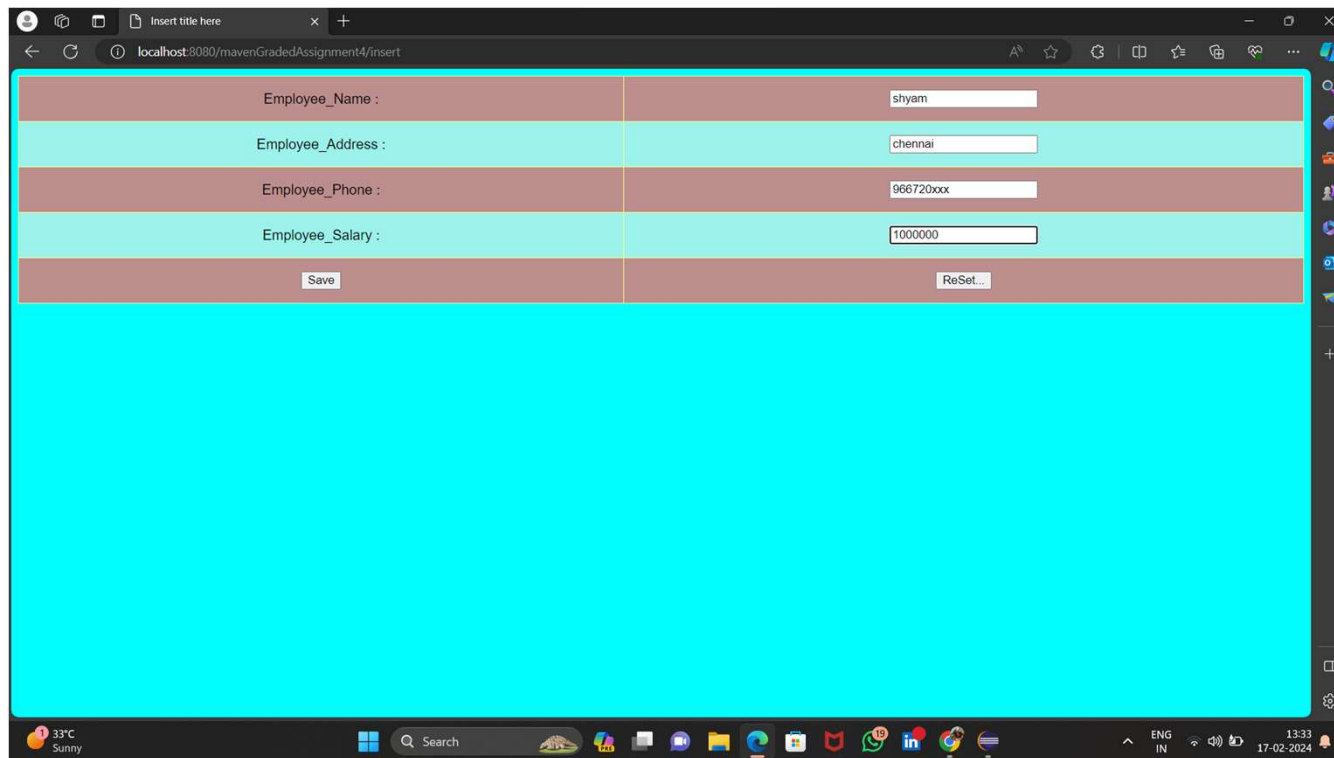


The screenshot shows a web browser window with a single tab titled 'Insert title here'. The address bar displays 'localhost:8080/mavenGradedAssignment4/show'. The main content area features a table with six columns: 'Employee_Name', 'Employee_Address', 'Employee_Phone', 'Employee_Salary', 'Action 1', and 'Action 2'. The table contains four rows of employee data. Below the table, there is a large cyan rectangular area and a link labeled 'Add Employee'.

Employee_Name	Employee_Address	Employee_Phone	Employee_Salary	Action 1	Action 2
rakesh	avellore	8056334700	200000	Update	Delete
shyam ganesh	vellore	963214785	1000000	Update	Delete
rakesh	vellore	741258963	1200000	Update	Delete
dharshini	vellore	987654321	200000	Update	Delete

[Add Employee](#)

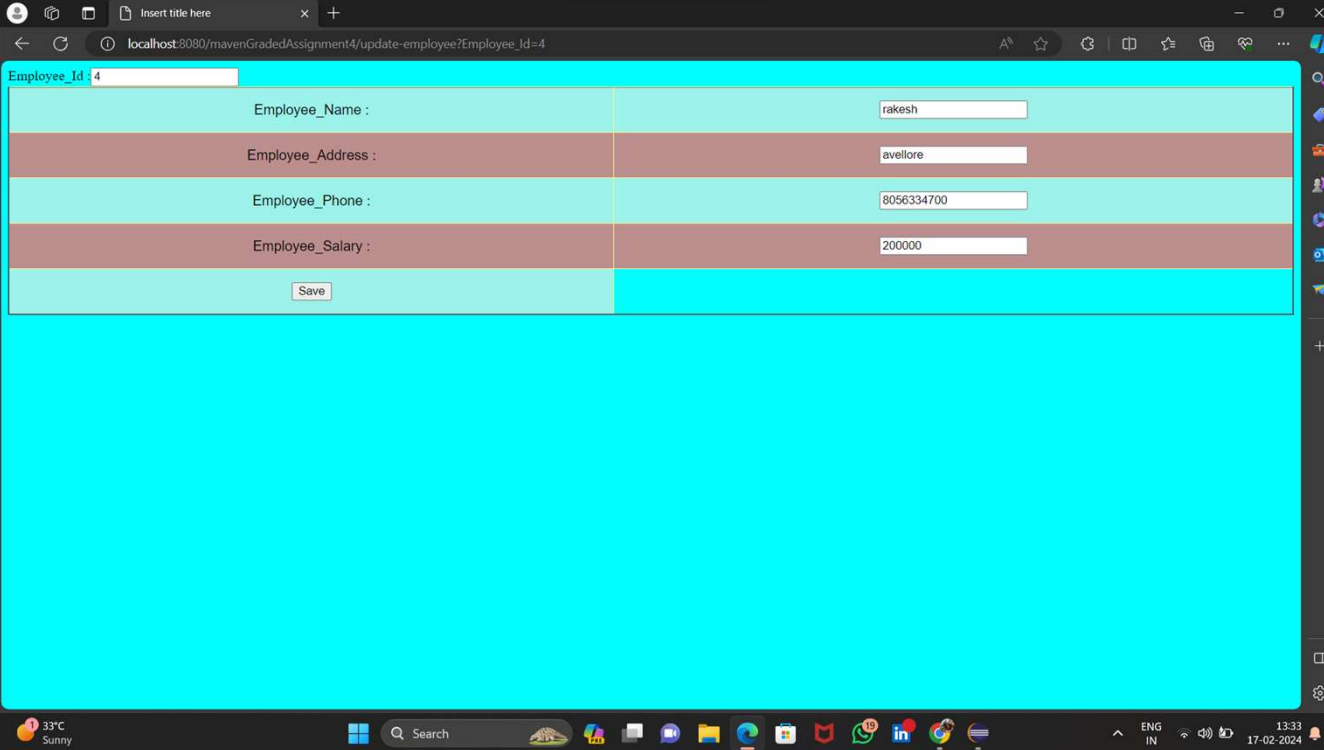
Adding Employee data



The screenshot shows a web browser window with the address bar displaying "localhost:8080/mavenGradedAssignment4/insert". The browser has a single tab titled "Insert title here". The main content area contains a form with five rows, each with a label on the left and an input field on the right. The rows are: "Employee_Name :" with "shyam", "Employee_Address :" with "chennai", "Employee_Phone :" with "966720xxx", "Employee_Salary :" with "1000000", and a "Save" button next to a "ReSet..." button. The form is highlighted with a red border. Below the form is a large black rectangular area. The Windows taskbar is visible at the bottom, showing the date and time as 13:33 on 17-02-2024, and the weather as 33°C Sunny.

Employee_Name :	<input type="text" value="shyam"/>
Employee_Address :	<input type="text" value="chennai"/>
Employee_Phone :	<input type="text" value="966720xxx"/>
Employee_Salary :	<input type="text" value="1000000"/>
<input type="button" value="Save"/>	<input type="button" value="ReSet..."/>

Updating



The screenshot shows a web browser window with the address bar displaying `localhost:8080/mavenGradedAssignment4/update-employee?Employee_Id=4`. The page content is a form for updating employee information, set against a solid cyan background. The form consists of a header row with a label `Employee_Id : 4` and a text input field containing the value `4`. Below this is a table with four rows, each representing a different employee attribute. The first three rows have alternating light blue and brown backgrounds, while the fourth row has a brown background. Each row contains a label on the left and a text input field on the right. The input fields contain the values `rakesh`, `avellore`, `8056334700`, and `200000` respectively. At the bottom of the form is a light blue row containing a `Save` button. The browser's taskbar is visible at the bottom, showing the system clock as 13:33 on 17-02-2024, and the weather as 33°C Sunny.

Employee_Id :	4
Employee_Name :	rakesh
Employee_Address :	avellore
Employee_Phone :	8056334700
Employee_Salary :	200000
Save	