

# List of Ticket

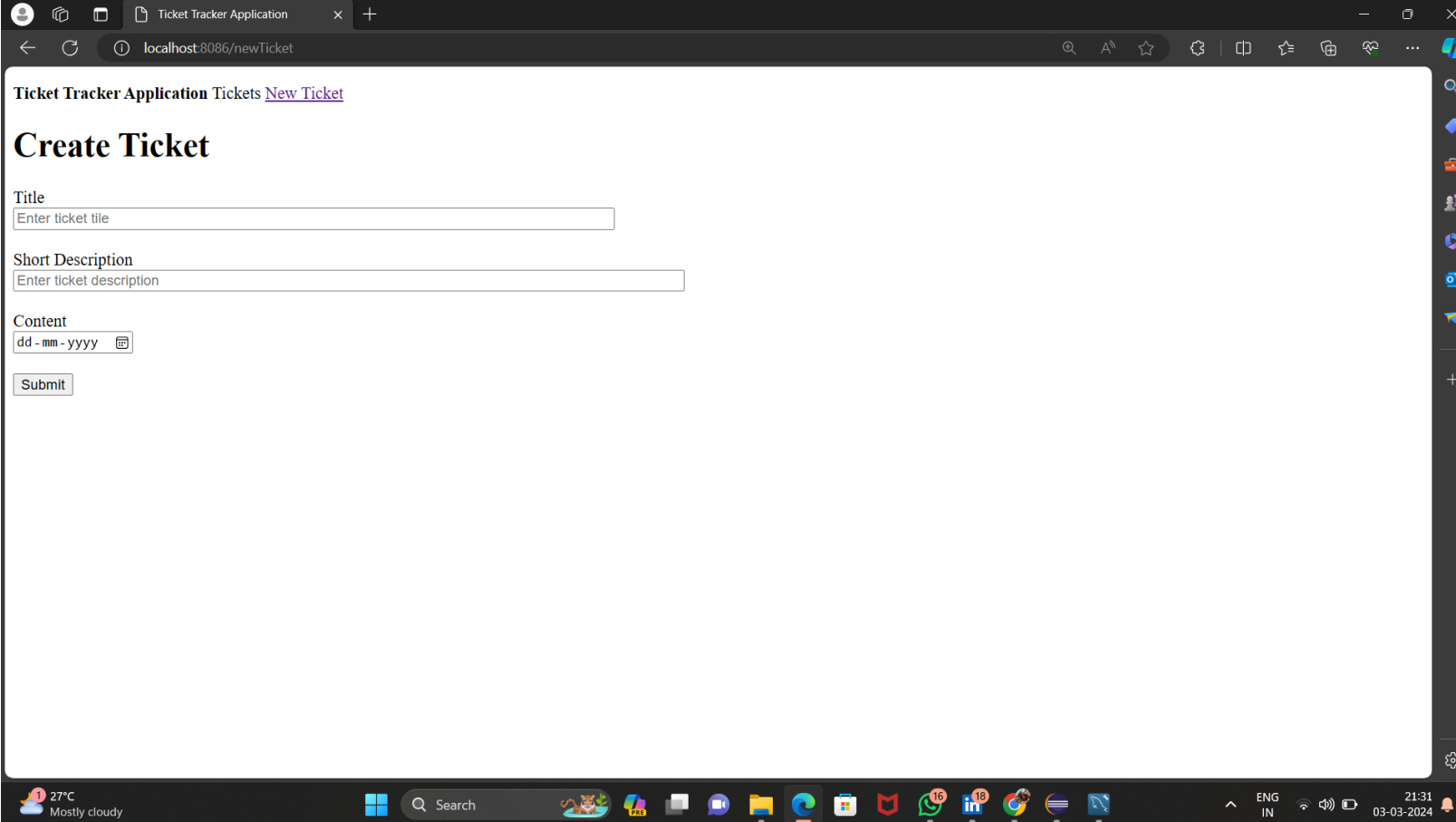
Ticket Tracker Application Tickets [New Ticket](#)

## List of Tickets

Search the ticket title here...

#	Ticket Title	Ticket Short Description	Ticket Created on	Actions	Actions	Actions
1	cricket	hello world	2024-03-04	<a href="#">Edit</a>	<a href="#">Delete</a>	<a href="#">View</a>
2	cricket	hello world	2024-03-04	<a href="#">Edit</a>	<a href="#">Delete</a>	<a href="#">View</a>
3	football	world	2024-03-19	<a href="#">Edit</a>	<a href="#">Delete</a>	<a href="#">View</a>
4	volley ball	hello	2024-06-12	<a href="#">Edit</a>	<a href="#">Delete</a>	<a href="#">View</a>

# New ticket



The screenshot shows a web browser window with the title 'Ticket Tracker Application'. The address bar displays 'localhost:8086/newTicket'. The page content includes a breadcrumb 'Tickets' with a link to 'New Ticket', followed by the heading 'Create Ticket'. The form consists of three input fields: 'Title' with placeholder text 'Enter ticket title', 'Short Description' with placeholder text 'Enter ticket description', and 'Content' with placeholder text 'dd-mm-yyyy' and a date picker icon. A 'Submit' button is located below the 'Content' field. The Windows taskbar at the bottom shows the date as 03-03-2024 and the time as 21:31.

Ticket Tracker Application Tickets [New Ticket](#)

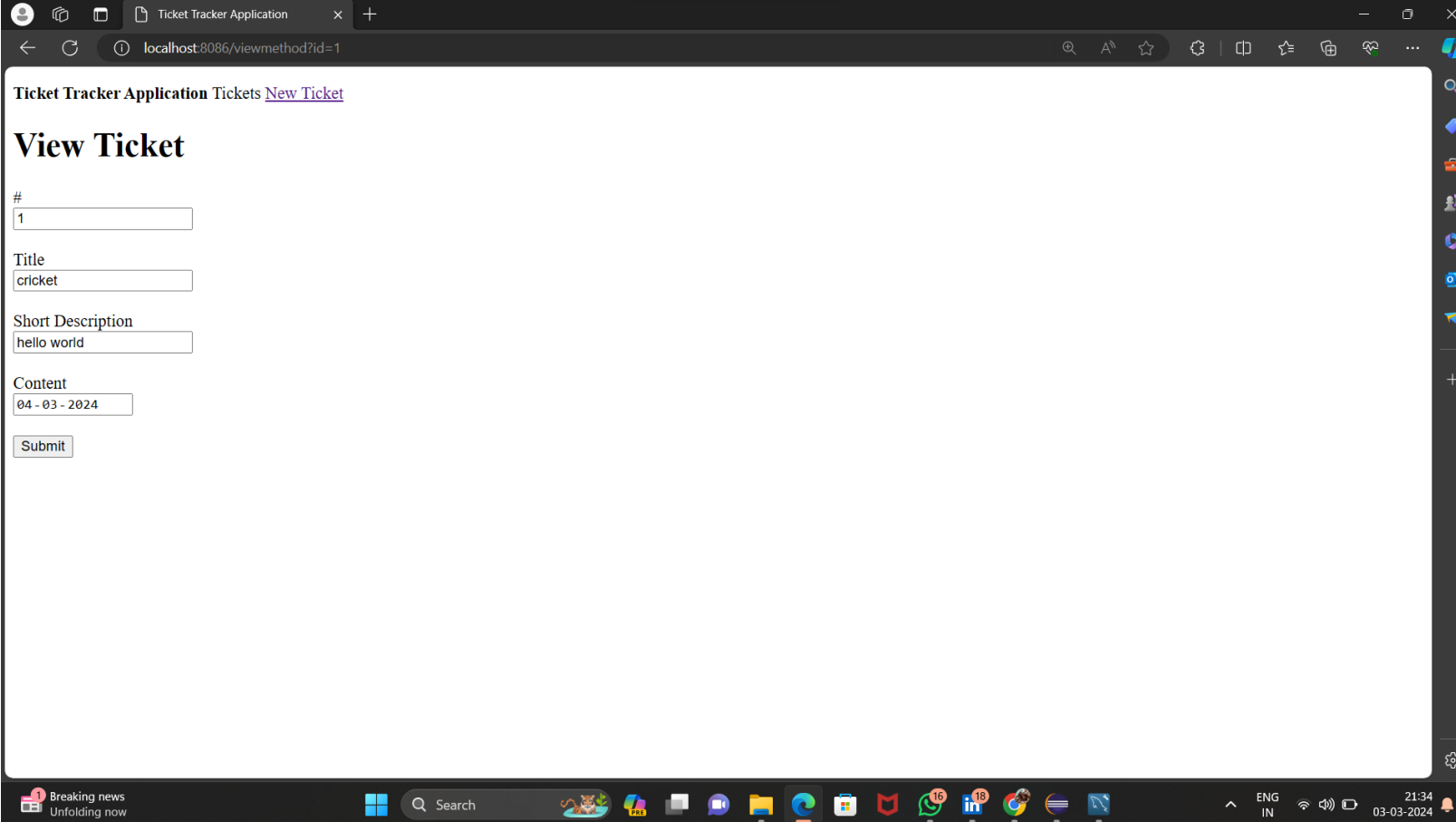
## Create Ticket

**Title**

**Short Description**

**Content**

# View method



The screenshot shows a web browser window with the title 'Ticket Tracker Application'. The address bar displays 'localhost:8086/viewmethod?id=1'. The page content includes a navigation bar with 'Tickets' and a link to 'New Ticket'. The main heading is 'View Ticket'. Below this, there are four input fields: '#', 'Title', 'Short Description', and 'Content'. The values entered in these fields are '1', 'cricket', 'hello world', and '04 - 03 - 2024' respectively. A 'Submit' button is located at the bottom of the form. The browser's taskbar at the bottom shows various application icons and the system clock indicating 21:34 on 03-03-2024.

Ticket Tracker Application Tickets [New Ticket](#)

## View Ticket

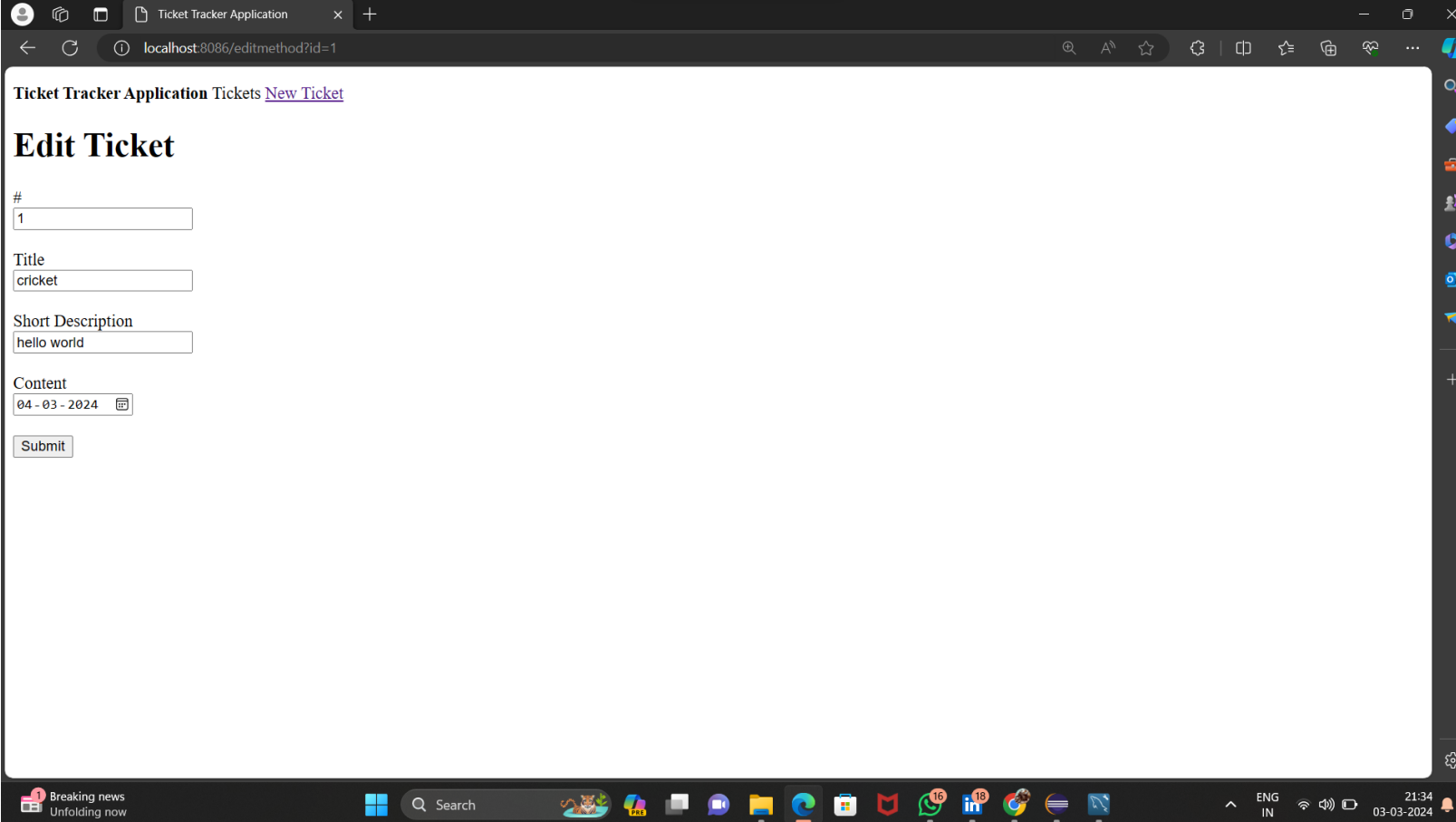
#

Title

Short Description

Content

# Edit method



The screenshot shows a web browser window with the title 'Ticket Tracker Application'. The address bar displays 'localhost:8086/editmethod?id=1'. The page content includes a navigation bar with 'Tickets' and a link to 'New Ticket'. The main heading is 'Edit Ticket'. Below this, there are four input fields: a text field for '#' containing '1', a text field for 'Title' containing 'cricket', a text field for 'Short Description' containing 'hello world', and a date field for 'Content' showing '04 - 03 - 2024' with a calendar icon. A 'Submit' button is located at the bottom of the form. The browser's taskbar at the bottom shows various application icons, a search bar, and system status information including 'ENG IN', '21:34', and '03-03-2024'.

Ticket Tracker Application Tickets [New Ticket](#)

## Edit Ticket

#

Title

Short Description

Content