

Welcome to Streamlit

Telecom Data Analysis

user_id, engagement_score, experience_score and satisfaction_score Analysis

	user_id	engagement_score	experience_score	satisfaction_score
0	33,601,001,722	0.0074	0.2954	0.1514
1	33,601,001,754	0.0087	0.2953	0.152
2	33,601,002,511	0.0079	0.2953	0.1516
3	33,601,007,832	0.0082	0.295	0.1516
4	33,601,008,617	0.0061	0.1958	0.101
5	33,601,010,682	0.0077	0.2819	0.1448
6	33,601,011,634	0.0073	0.221	0.1142
7	33,601,011,959	0.0083	0.2915	0.1499
8	33,601,014,694	0.0086	0.2953	0.152
9	33,601,020,306	0.0077	0.2952	0.1514

Customer Age

30

18

100

Plan Type

Basic

▼

Call Duration (minutes)

500

0

2000

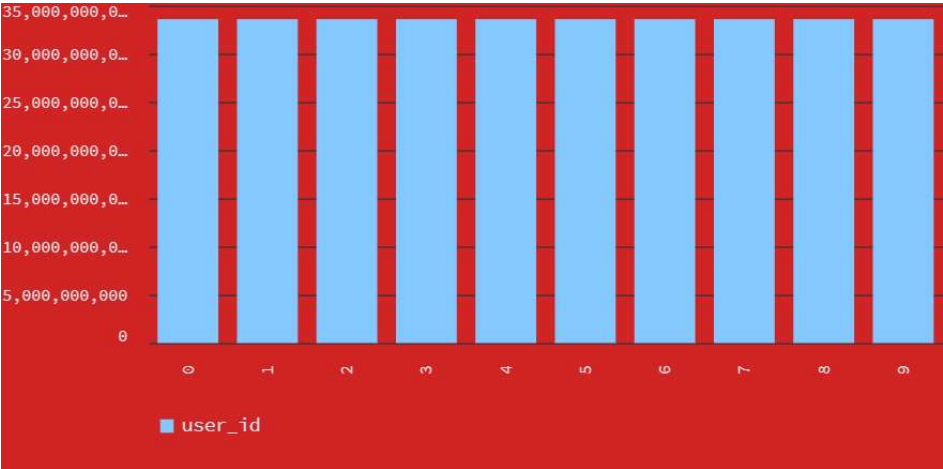
Data Usage (MB)

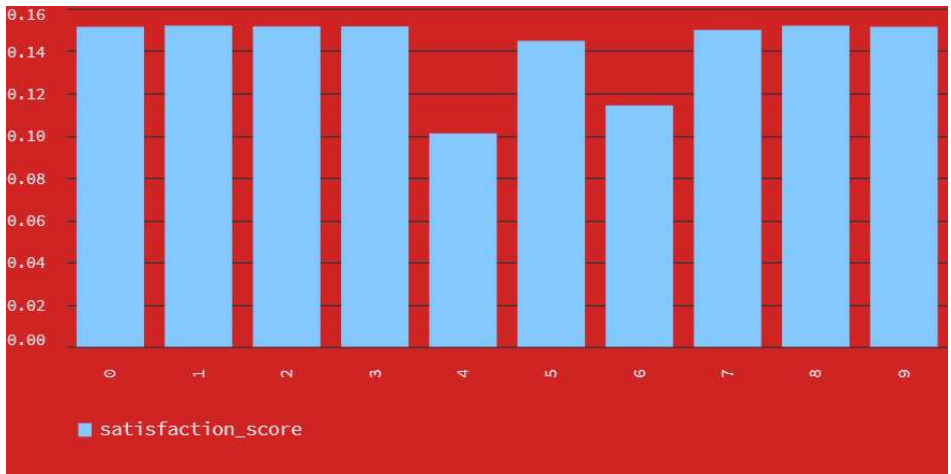
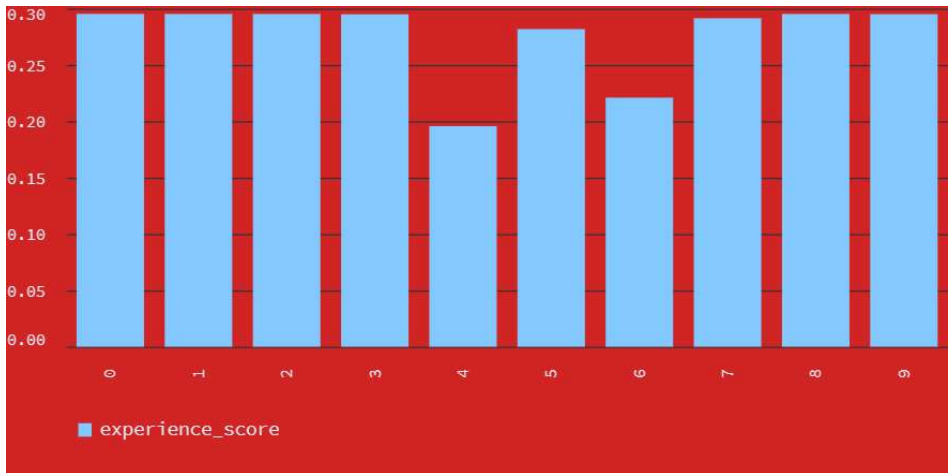
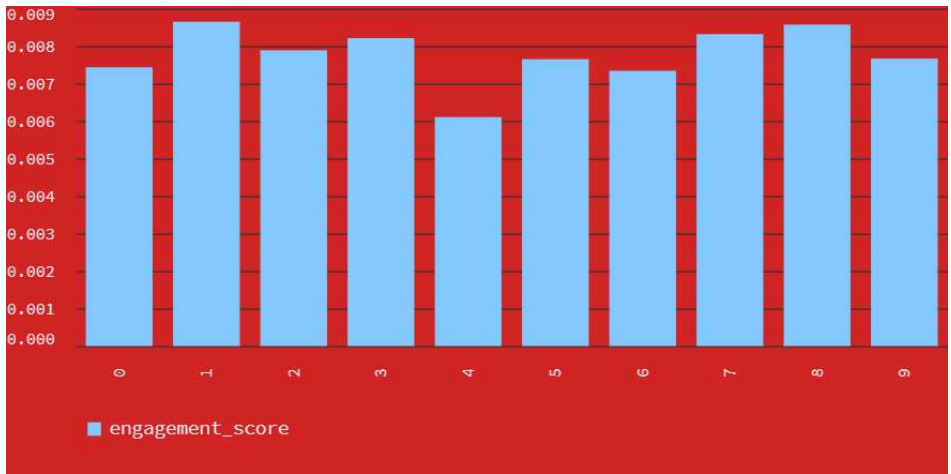
2000

0

10000

Bar chart





Recommendation:

Based on the positive growth potential and the company's strong foundation, I recommend that the employer seriously consider purchasing this company. The data analysis highlights a healthy customer base, positive engagement, and high satisfaction levels. With the right strategic investments and improvements in customer experience, the company can further solidify its position in the market and drive future growth.



Streamlit

Made with Streamlit