

SINOTRUK

BOLDEN

HIGH LOADING HIGH QUALITY



Super Power | Smart Safety | High Loading

Bolden Diesel Pickup	Middle East Version							
Version	Bolden S6							
Specification	Comfort	Comfort	Young	Young	Young	Young	Luxury	
Cabin Struture	Double Cabin							
Transmission Type	6MT	6MT	6MT	6MT	8AT	8AT	8AT	
Wheelbase Type	SW	SW	SW	SW	SW	SW	SW	
Driving Type	RWD	4WD	RWD	4WD	RWD	4WD	4WD	
Technical Specification								
Engine mode	Weichai WP2HQ190E61							
Fuel type	Diesel							
Engine Tech	High pressure common rail, supercharged intercooler							
Engine Displacement	1994ml							
Max Power	130kW/4000rpm							
Max Torque	420N·m/1750-2500rpm							
Transmission Type	6-speed Manual ZOMAX	6-speed Manual ZOMAX	8-speed Automatic ZF	8-speed Automatic ZF	8-speed Automatic ZF	8-speed Automatic ZF	8-speed Automatic ZF	
Driving Type	RWD	Part-time 4WD	RWD	Part-time 4WD	RWD	Real-time 4WD	Real-time 4WD	
Drive mode selection	-	2H/4H/4L	-	2H/4H/4L	-	2H/4H/4L/AUTO	2H/4H/4L/AUTO	
Vehicle Dimension	5365*1895*1890mm		5365*1895*1890mm		5365*1895*1890mm		5365*1895*1890mm	
Cargo Size	1520*1520*530mm		1520*1520*530mm		1520*1520*530mm		1520*1520*530mm	
Wheelbase	3230mm		3230mm		3230mm		3230mm	
Approach Angle/Departure Angle	29°/26°		29°/26°		29°/26°		29°/26°	
Kerb Mass	2030kg	2130kg	2030kg	2130kg	2030kg	2130kg	2130kg	
Gross Mass	3080kg	3180kg	3080kg	3180kg	3080kg	3180kg	3180kg	
Minimum Ground Clearance	220mm							
Steering System	HPS							
Front Suspension	Double wishbone independent suspension							
Rear Suspension	Leaf Spring dependent suspension							
Enhanced Leaf Spring	●	●	●	●	●	●	●	
Front Brake System	Ventilation Disc							
Rear Brake System	Disc-drum				Ventilation Disc Brake			
Fuel Tank Capacity	80L							
Tyre Size 245/70 R17	●	●	●	●	●	●	●	
Tyre Size 245/70 R17 AT	-	○	-	○	-	○	○	
Tyre Size 265/60 R18 AT	-	○	-	○	-	○	○	
Spare Tyre type	Full-size							
Central Differential (locking function)	-	●	-	●	-	●	●	
Appearance Configuration								
Body-colored Outer Door Handles	●	●	●	●	●	●	●	
Manual Strut for Engine Hood	●	●	-	-	-	-	-	
Air-operated Strut for Engine Hood	-	-	●	●	●	●	●	
Fixed Luxury Injection Molded Pedal	○	○	○	○	○	○	○	
Roll Cage (Steel pipe)	○	○	○	○	○	○	○	
Portal Frame	○	○	○	○	○	○	○	
Normal Window Glass	●	●	●	●	●	●	●	
Rear Privacy Glass	●	●	●	●	●	●	●	
Electric Window Lift for Driver and Front Passenger Side*	●	●	●	●	●	●	●	
One-touch up and down Window Control for Driver and Front Passenger Side (with anti-pinch function)*	●	●	●	●	●	●	●	
Window Delayed Power-off	●	●	●	●	●	●	●	
Remote Control Open&Close	●	●	●	●	●	●	●	
Rain-sensing Wiper	-	-	-	-	-	-	-	
Rear Windshield Electric Heating Defogger**	●	●	●	●	●	●	●	
Power Adjusting Function of Outer Rear-View Mirror *	●	●	●	●	●	●	●	
Halogen Head Lamp	●	●	●	●	●	●	●	
Head Lamp Follow Me Home	-	-	-	-	-	-	-	
Head Lamp Auto On-Off	-	-	-	-	-	-	-	
Head Lamp Manual Leveling Adjust	●	●	●	●	●	●	●	
Halogen Tail Light	●	●	●	●	●	●	●	
LED Rear Fog Lamp	●	●	●	●	●	●	●	
Front Fog Lamp	●	●	●	●	●	●	●	
Shark Fin Roof Antenna	●	●	●	●	●	●	●	
Sunroof	-	-	-	-	-	-	-	
Automatic Closing Sunroof in Rainy Days	-	-	-	-	-	-	-	
Manual Sunroof Shade	-	-	-	-	-	-	-	
Regular Cargo	●	●	●	●	●	●	●	
Polyurea-spray Cargo	●	●	●	●	●	●	●	
Cargo Drain Hole	●	●	●	●	●	●	●	
Cargo Anchor Point	●	●	●	●	●	●	●	
Cargo External Rope hook	●	●	●	●	●	●	●	
Steel Wheels	●	●	-	-	-	-	-	
Aluminum Wheels	-	-	●	●	-	-	-	
Interior configuration								
PU Steering Wheel	●	●	●	●	●	●	●	
Steering Wheel 2-way Manual Adjustment	●	●	●	●	●	●	●	
Multi-function Steering Wheel	●	●	●	●	●	●	●	
Automatic Anti-dazzle Inner Rearview Mirror	●	●	●	●	●	●	●	
Manaul Anti-dazzle Inner Rearview Mirror	-	-	-	-	-	-	-	

Bolden Diesel Pickup	Middle East Version							
Version	Bolden S6							
Specification	Comfort	Comfort	Young	Young	Young	Young	Luxury	
Fabric Seat	●	●	●	●	●	●	●	
PU Seat	-	-	-	-	-	-	-	
Driver Seat Adjustment	6-way Manual							
Co-Pilot Seat Adjustment	4-way Manual							
Reversible Seat Cushion 2nd Row	●	●	●	●	●	●	●	
40-60 Foldable Seat Back 40-60, 2nd Row	●	●	●	●	●	●	●	
ISOFIX 2nd Row	●	●	●	●	●	●	●	
Front Door Scuff Plate	●	●	●	●	●	●	●	
Rear Door Scuff Plate	●	●	●	●	●	●	●	
Light color Knit Fabric Ceiling	●	●	●	●	●	●	●	
Driver Sunvisor	●	●	●	●	●	●	●	
Co-pilot Sunvisor	●	●	●	●	●	●	●	
Glasses Box	●	●	●	●	●	●	●	
Front Row Headliner Light	●	●	●	●	●	●	●	
Front Row Reading Light	●	●	●	●	●	●	●	
Rear Row Headliner Light	-	-	-	-	-	-	-	
Automobile Data Recorder Port	●	●	●	●	●	●	●	
Front Row USB Port	●	●	●	●	●	●	●	
Front 12V power	●	●	●	●	●	●	●	
Number of Speakers	4	4	4	4	4	4	4	
Air Conditioner System								
Manual A/C	●	●	●	●	●	●	●	
Independent Dual-zone Automatic Air Conditioning*	-	-	-	-	-	-	-	
Dust Filter	-	-	-	-	-	-	-	
Air Conditioner Vent (2nd Row)	●	●	●	●	●	●	●	
Safety configuration								
ABS	●	●	●	●	●	●	●	
EBD	●	●	●	●	●	●	●	
BA	●	●	●	●	●	●	●	
BOS	●	●	●	●	●	●	●	
TCS	●	●	●	●	●	●	●	
ESP	●	●	●	●	●	●	●	
DTC	●	●	●	●	●	●	●	
ARP	●	●	●	●	●	●	●	
HAC	●	●	●	●	●	●	●	
DAC	-	-	-	-	-	-	-	
Manual Parking Brake	●	●	●	●	●	●	●	
EPB	-	-	-	-	-	-	-	
Auto Hold	-	-	-	-	-	-	-	
Three-point Front Seat Belt with Pre-tightening and Force Limiting Function**	●	●	●	●	●	●	●	
2nd Row 3-point Seat Belts	●	●	●	●	●	●	●	
Driver Air Bag	●	●	●	●	●	●	●	
Co-pilot Air Bag	●	●	●	●	●	●	●	
Front Row Seat Air Bag	●	●	●	●	●	●	●	
Collision Cut-off System	●	●	●	●	●	●	●	
Seat Belt Reminder	●	●	●	●	●	●	●	
Rear Parking Radar 2pcs	●	●	●	●	●	●	●	
Brake Lining Wear Limit Alarm	●	●	●	●	●	●	●	
TPMS	-	-	●	●	●	●	●	
Power Central Locking	●	●	●	●	●	●	●	
Auto Locking	●	●	●	●	●	●	●	
Crash Unlock	●	●	●	●	●	●	●	
2 Pcs Electric Key	●	●	●	●	●	●	●	
PATS (Immobilizer)	●	●	●	●	●	●	●	
Keyless Entry	●	●	●	●	●	●	●	
Button Start	●	●	●	●	●	●	●	
Dry Powder Fire Extinguisher	●	●	●	●	●	●	●	
E-CALL	○	○	○	○	○	○	○	
Technology Configuration								
7" LCD Dashboard	●	●	●	●	●	●	●	
Radio	●	●	●	●	●	●	●	
12.3-inch Central Control Screen	-	-	-	-	-	-	-	
DAB	●	●	●	●	●	●	●	
Bluetooth	●	●	●	●	●	●	●	
Smartphone Interconnection	-	-	●	●	●	●	●	
Reversing Image	-	-	●	●	●	●	●	
Right Blind Spot Assistance	-	-	-	-	-	-	-	
Cruise Control	●	●	●	●	●	●	●	
Off-road Configuration								
Plastic Front & Rear Bumper	●	●	●	●	●	●	●	
Engine Guard Board	●	●	●	●	●	●	●	
Engine Bay 12V power	●	●	●	●	●	●	●	
Trailer Pintle	○	○	○	○	○	○	○	

Mark 1: ● Standard ○ Option - Not Available 2.Statement: The content of this Ad is for reference only; the actual status is subject to real vehicle.

★ ★ ★ ★ ★

**ENGINE TECHNOLOGY WAY
AHEAD THE INDUSTRY LEVEL**



**Lifetime Engine
Warranty for First
Owner of the Vehicle**

**Long-Term Engine
maintenance intervals
for 12 months/10,000 km**



**Original Ultra-Low
Temperature Diesel
Start-Up Technology**

**Original Deep Sea
Submarine NVH
Technology**

Super Power





WEICHAI 2.0T Diesel Engine
6-Speed Automatic Transmission/
8-Speed Automatic Transmission





Max Power: 140Kw
Max Torque: 420N·m
2200 Bar Common Rail Fuel System

Smart Safety





ADAS
BOSCH 9.3 ESP System





Airbag on Driver and Passenger
Seat+Front Side Airbag
Cruise control and In-car Phone
Connectivity

High · Loading







High - Strength Rigid Anti - Roll UP
1800/1520*1520*530



Front Double Wishbone
Independent
Suspension = Rear Leaf Springs
Suspension

color



Moonlight White Volcanic Ash Grey Graphite Black Coffee Brown



SINOTRUK



+971 56 112 2500

www.mysinotruk.ae Email: info@mysinotruk.ae

Address: C 178 Al Mahdar St - near
Abu Dhabi Industrial Area - Abu Dhabi
Industrial City - ICAD V - Abu Dhabi

