



AtliQ Grand



Hospitality Analysis



**Performance
Insights**



Revenue Insights

Back

city

All

room_class

All

Revenue

1.71bn

-0.82

RevPar

7.35K

-0.82

Occupation %

0.58

-0.82

ADR

12.70K

-0.82

DSRN

2.53K

-0.82

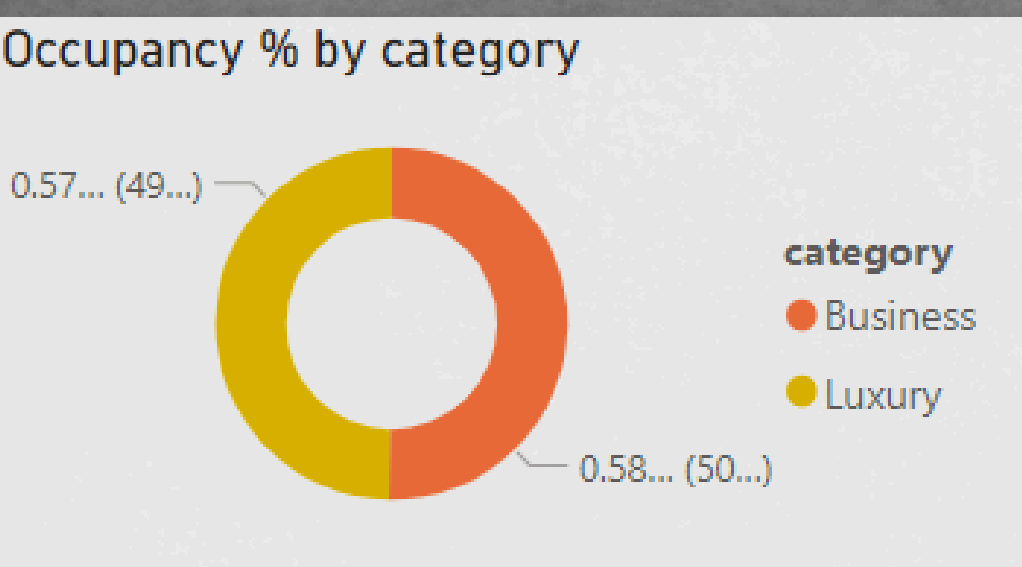
Realization %

0.70

-0.82

Week on week Change % value

	RevPAR	Occupancy %	ADR	Realisation %
weekday	7,101.15	0.56	12,683.18	0.
weekend	7,971.63	0.63	12,725.49	0.
Total	7,347.15	0.58	12,696.12	0.



mmm yy

May 22

Jun 22

Jul 22

W 19

W 20

W 21

W 22

W 23

W 24

W 25

W 26

W 27

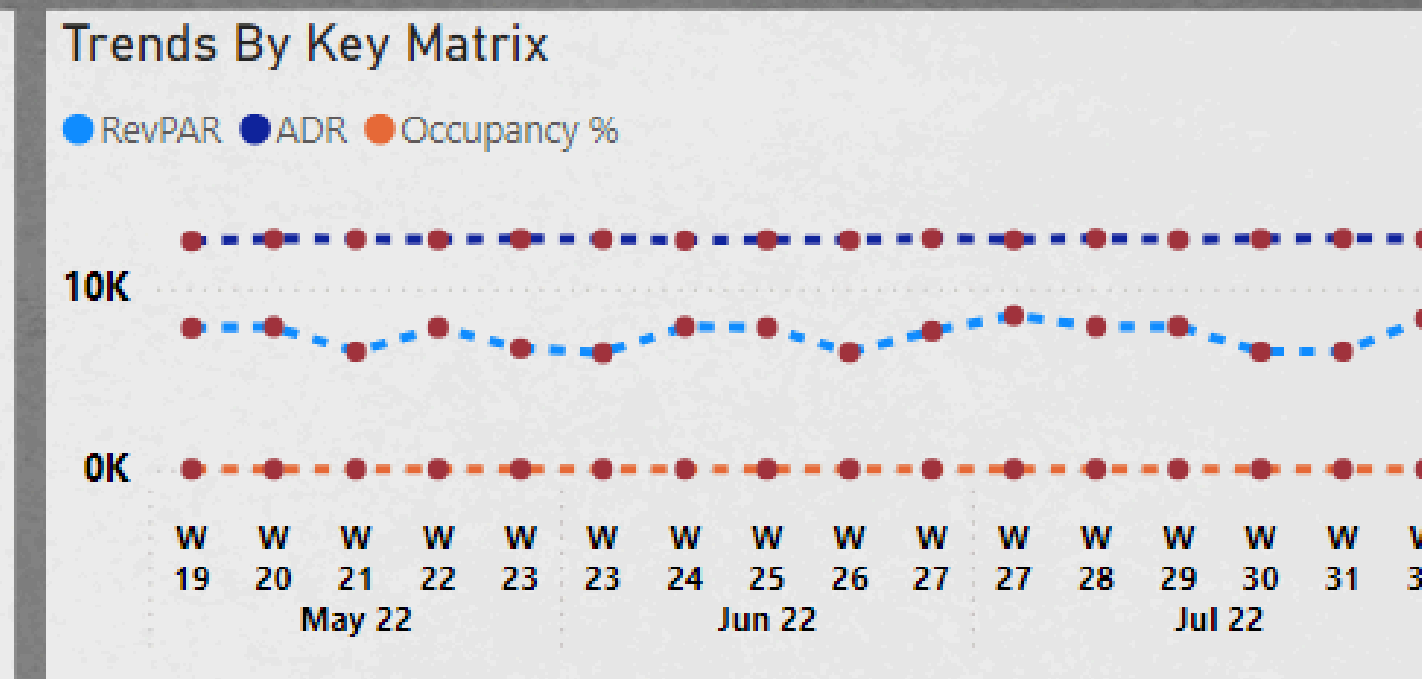
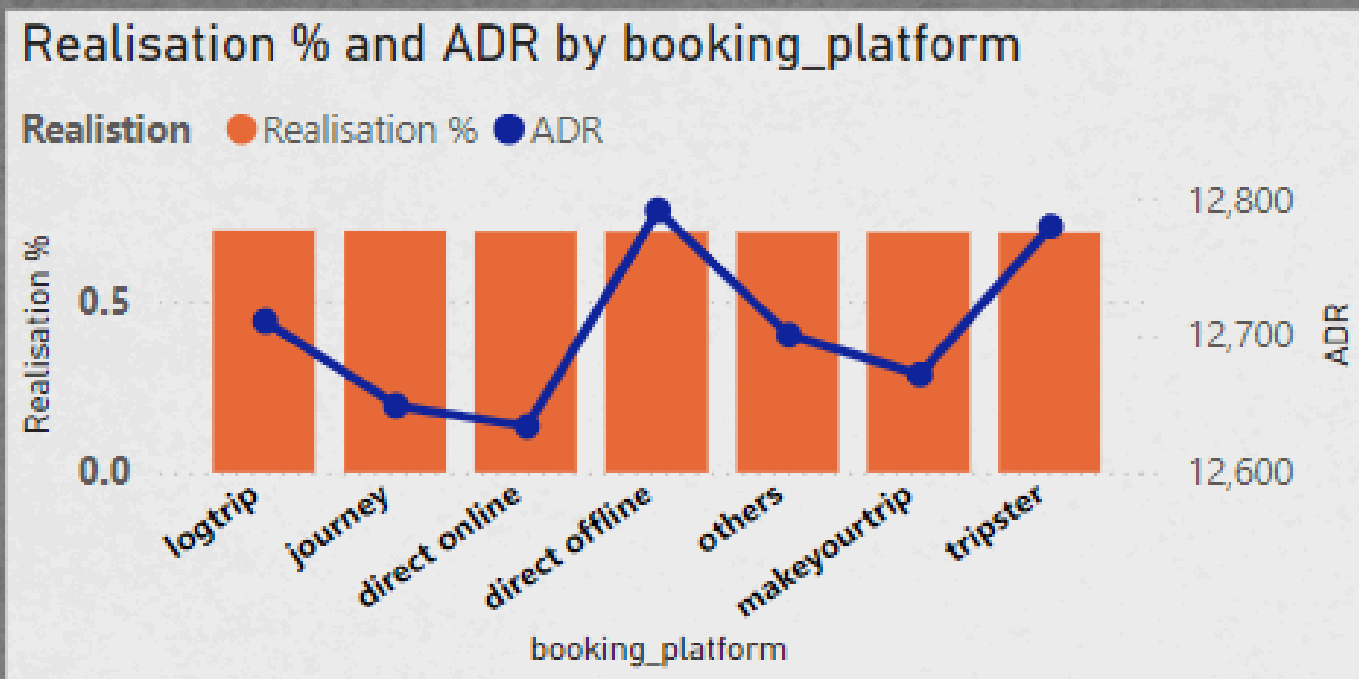
W 28

W 29

W 30

W 31

W 32



Key Metrics by Property

proper ty_id	property_ name	city	Revenue	RevPAR	Occupanc y %	ADR	DSRN	DBRN	DURN	Realisati on %	Cancellat ion %	Average Rating
16558	Atliq Grands	Delhi	36061172	7,537.87	0.66	11,437.10	52.00	34.27	24.00	0.70	0.25	4.25
16559	Atliq Exotica	Mumba i	118448418	10,640.35	0.66	16,141.78	121.00	79.76	56.13	0.70	0.25	4.32
16560	Atliq City	Delhi	54932178	6,285.15	0.54	11,705.13	95.00	51.01	36.28	0.71	0.24	3.01
16561	Atliq Blu	Delhi	57933400	8,626.18	0.66	13,113.04	73.00	48.02	33.55	0.70	0.26	4.28
16562	Atliq Bay	Delhi	56437570	6,259.71	0.53	11,709.04	98.00	52.39	36.30	0.69	0.25	3.07
16563	Atliq Palace	Delhi	89135998	8,280.94	0.66	12,471.81	117.00	77.68	54.37	0.70	0.25	4.27
17558	Atliq Grands	Mumba i	74730742	7,963.63	0.54	14,839.31	102.00	54.74	38.27	0.70	0.26	3.05
17559	Atliq Exotica	Mumba i	93996570	10,115.86	0.66	15,303.90	101.00	66.76	47.27	0.71	0.24	4.32
17560	Atliq City	Mumba i	87996216	7,776.27	0.53	14,634.33	123.00	65.36	45.46	0.70	0.25	3.04
17561	Atliq Blu	Mumba i	73918312	9,452.47	0.66	14,261.68	85.00	56.34	39.42	0.70	0.25	4.30
17562	Atliq Bay	Mumba i	51914158	6,798.61	0.45	15,161.85	83.00	37.22	25.91	0.70	0.25	2.36
Total			1708771229	7,347.15	0.58	12,696.12	2,528.00	1,462.93	1,026.21	0.70	0.25	3.62



Revenue
1.71bn
-0.82

RevPar
7.35K
-0.82

Occupation%
0.58
-0.82

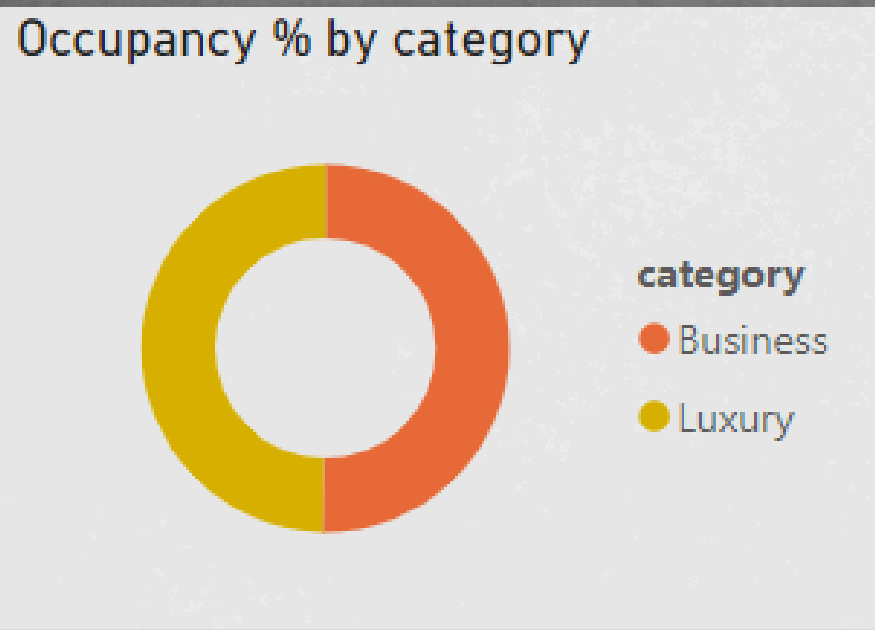
ADR
12.70K
-0.82

DSRN
2.53K
-0.82

Realization%
0.70
-0.82

ATLIQ GRAND

Week on week Change % value				
	RevPAR	Occupancy %	ADR	Realisation %
weekday	7,101.15	0.56	12,683.18	0.70
weekend	7,971.63	0.63	12,725.49	0.71
Total	7,347.15	0.58	12,696.12	0.70



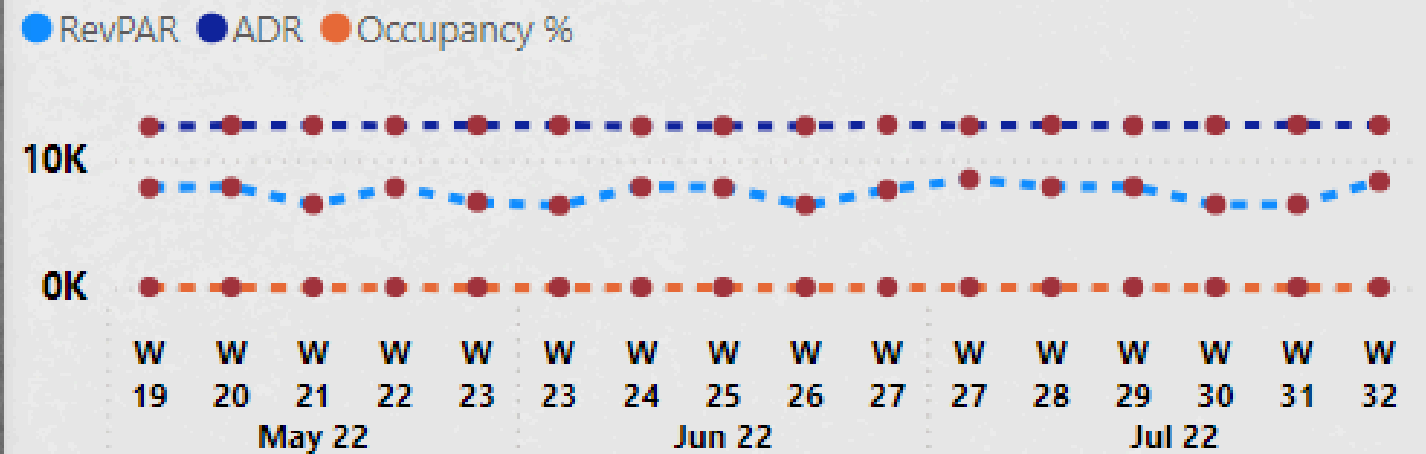
Key Metrics by Property

proper ty_id	property_ name	city	Revenue	RevPAR	Occupanc y %	ADR	DSRN	DBRN	DURN	Realisati on %	Cancellat ion %	Average Rating
16558	Atliq Grands	Delhi	36061172	7,537.87	0.66	11,437.10	52.00	34.27	24.00	0.70	0.25	4.25
16559	Atliq Exotica	Mumba i	118448418	10,640.35	0.66	16,141.78	121.00	79.76	56.13	0.70	0.25	4.32
16560	Atliq City	Delhi	54932178	6,285.15	0.54	11,705.13	95.00	51.01	36.28	0.71	0.24	3.01
16561	Atliq Blu	Delhi	57933400	8,626.18	0.66	13,113.04	73.00	48.02	33.55	0.70	0.26	4.28
16562	Atliq Bay	Delhi	56437570	6,259.71	0.53	11,709.04	98.00	52.39	36.30	0.69	0.25	3.07
16563	Atliq Palace	Delhi	89135998	8,280.94	0.66	12,471.81	117.00	77.68	54.37	0.70	0.25	4.27
17558	Atliq Grands	Mumba i	74730742	7,963.63	0.54	14,839.31	102.00	54.74	38.27	0.70	0.26	3.05
17559	Atliq Exotica	Mumba i	93996570	10,115.86	0.66	15,303.90	101.00	66.76	47.27	0.71	0.24	4.32
17560	Atliq City	Mumba i	87996216	7,776.27	0.53	14,634.33	123.00	65.36	45.46	0.70	0.25	3.04
17561	Atliq Blu	Mumba i	73918312	9,452.47	0.66	14,261.68	85.00	56.34	39.42	0.70	0.25	4.30
Total			1708771229	7,347.15	0.58	12,696.12	2,528.00	1,462.93	1,026.21	0.70	0.25	3.62

Ket Metrics by booking platform

booking_platform	Revenue	Realisation %	ADR	DSRN	DBRN	DU
direct offline	86404333	0.70	12,791	2,528	73	
direct online	169026467	0.70	12,634	2,528	145	
journey	102531334	0.71	12,649	2,528	88	
logtrip	187554488	0.71	12,710	2,528	160	
makeyourtrip	340834504	0.70	12,671	2,528	292	
Total	1708771229	0.70	12,696	2,528	1,463	1

Trends By Key Matrix



Revenue by week no and category

category ● Business ● Luxury

