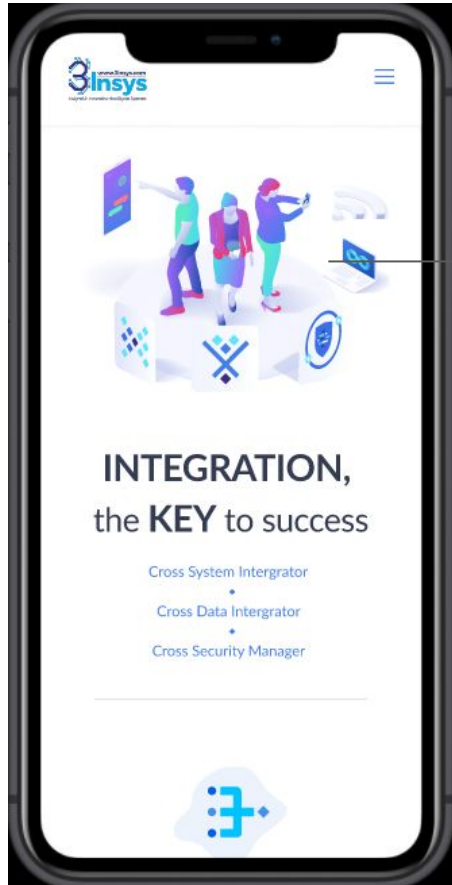


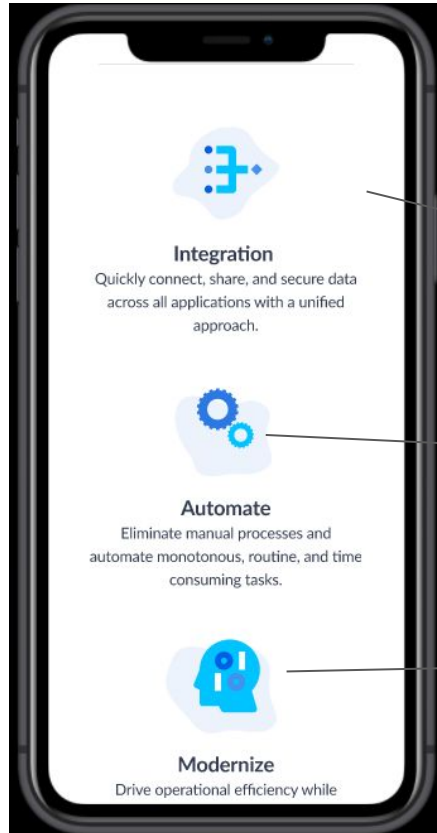
Integration page header

All files in: 3Insys graphics design > Website > Web
Graphic Final 1.0_develop > Integration> Header



integration header
(.png &.svg)

Integration page section 1



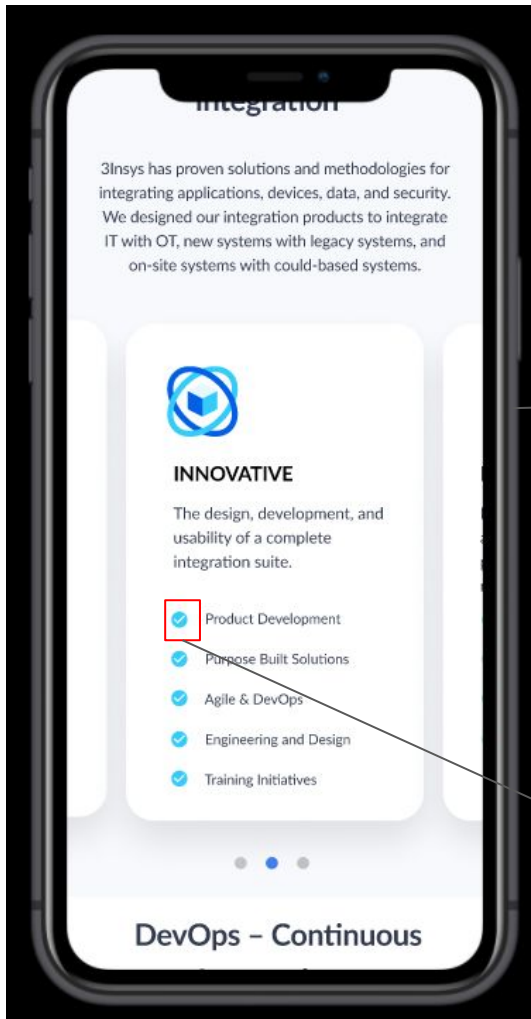
Integrate-icon
(.png & .svg)

Automate-icon(.
png & .svg)

Modernize-icon(
.png & .svg)

Integration page section 2

All files in: 3Insys graphics design > Website > Web Graphic Final 1.0_develop > Integration> Section 2



In mobile version, the three frame are able to swap left and right (this function didn't show up in figma prototype)



INSIGHTFUL

INSIGHTFUL
(.png & .svg)



INNOVATIVE

INNOVATIVE (.png & .svg)



INTELLIGENT

INTELLIGENT (.png & .svg)

check mark (.png & .svg)

Integration page section 3

All files in: 3Insys graphics design > Website > Web Graphic Final 1.0_develop > Integration> Section 3

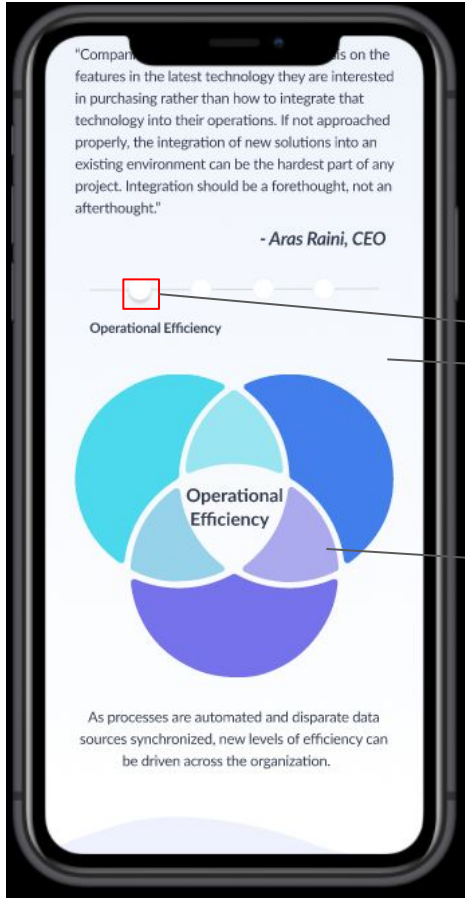


devops image (.svg
&.png)

sasm mark(.png
&.svg)

Integration page section 3

All files in: 3Insys graphics design > Website > Web Graphic Final 1.0_develop > Integration> Section 3



Button(.png &.svg)

*by clicking each button, the quote will change to different person and text in the blue circle and under the 3 circle will change too. Everything shows in prototype

bg Rectangle (.png&.svg)

3 circle (.png &.svg)