



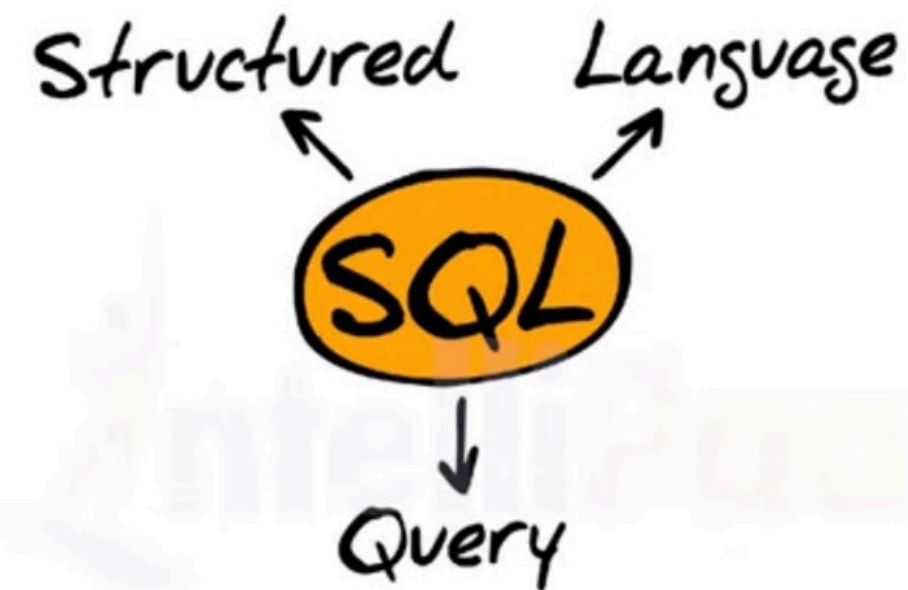
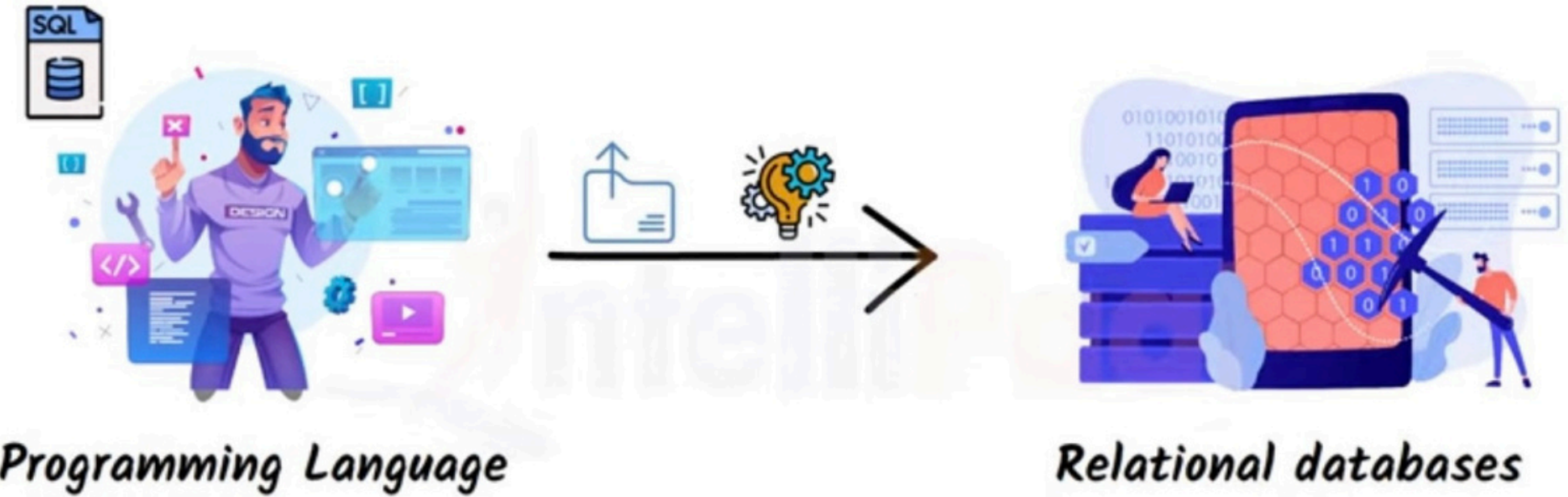
GROUP X

EDA PROJECT



INTRODUCTION

What is **SQL**?



SQL is an acronym for **Structured Query Language**





Adopted by



ANSI standard in 1986

ISO standard in 1987

Query language

SQL is used by big companies


facebook.

Instagram

LinkedIn

Used store data in the Back-end

Applications of SQL:



Vast amounts of complicated data

SELECT: used to retrieve data from a database

INSERT: used to insert data into a database

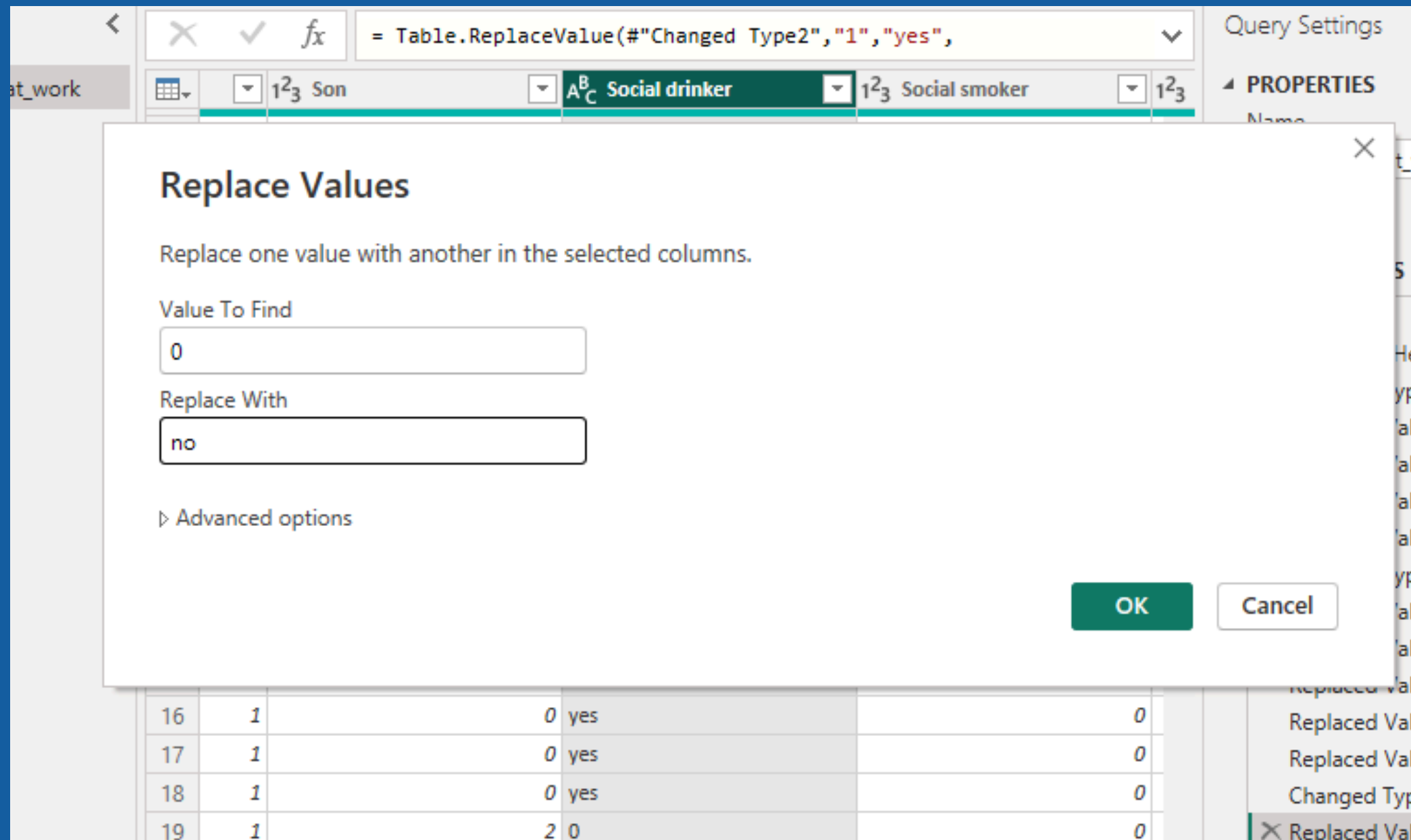
UPDATE: used to update existing data in a database

DELETE: used to delete data from a database

CREATE: used to create new tables, indexes, and other database objects

DROP: used to remove tables, indexes, and other database objects

Microsoft Power BI

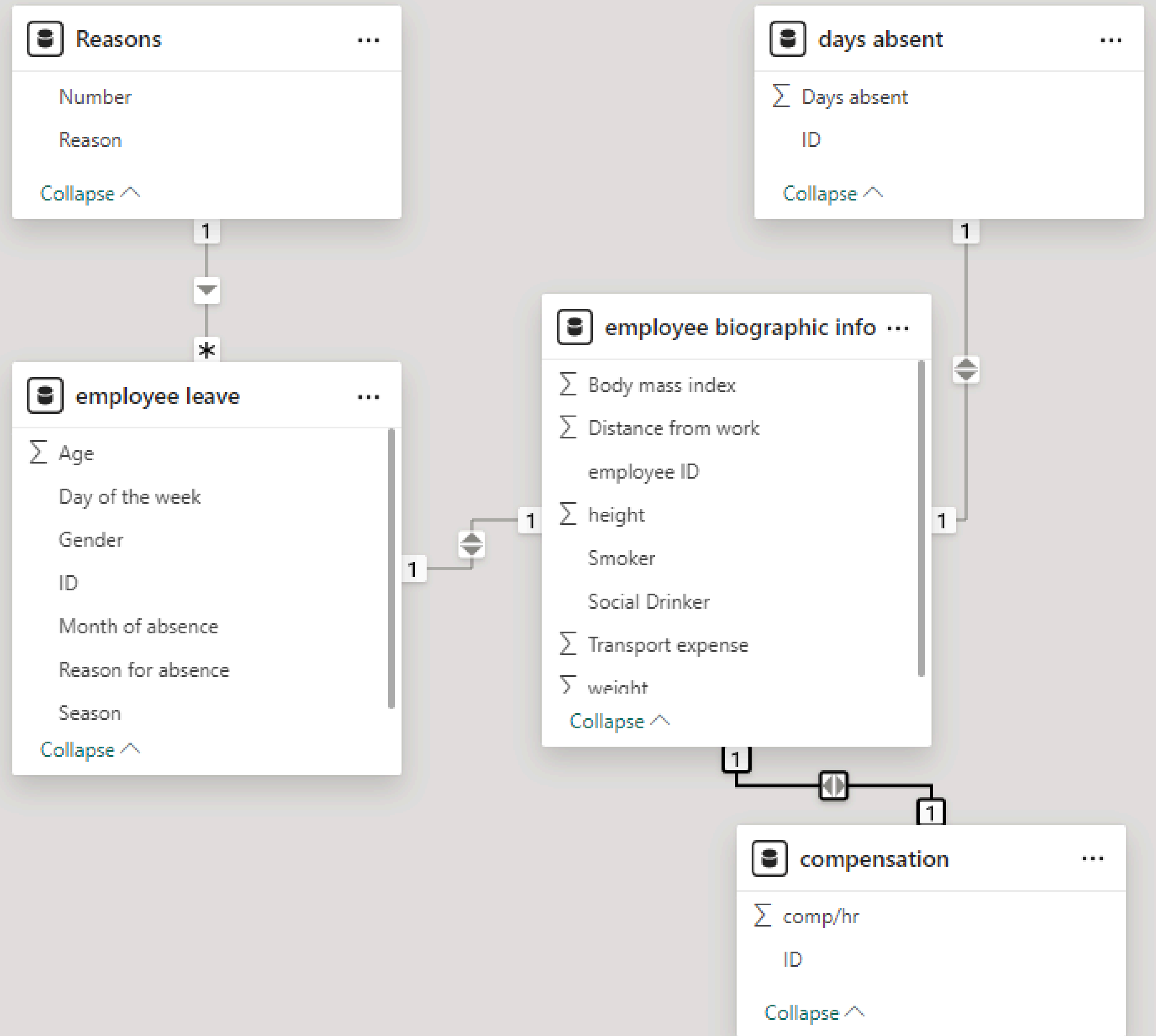


- compensation
 - comp/hr
 - ID
- days absent
 - Days absent
 - ID
- employee biographic info
 - Body mass index
 - Distance from work
 - employee ID
 - height
 - Smoker
 - Social Drinker
 - Transport expense
 - weight
- employee leave
 - Age
 - Day of the week
 - Gender
 - ID
 - Month of absence
 - Reason for absence
 - Season
- Reasons
 - Number
 - Reason

Data Analytics Tools

- Spreadsheet
- R
- Python
- Tableau

DATA STORAGE



CSV



DATABASES



RELATIONAL




NON RELATIONAL

PROJECT FILES AND DISCOVER

DATA COLLECTION

Leave Form



1. EmployeeID:

2. Reason for leave: refer to reasons annexure a

--select--

3. Age:

4. Gender:

--select--

5. Day of the week

--select--

6. month

--select--

Employee Demographic Information

B I U E X

Form description

employee ID

Short answer text

Distance from work

Short answer text

Transport expense

Short answer text

weight

Short answer text

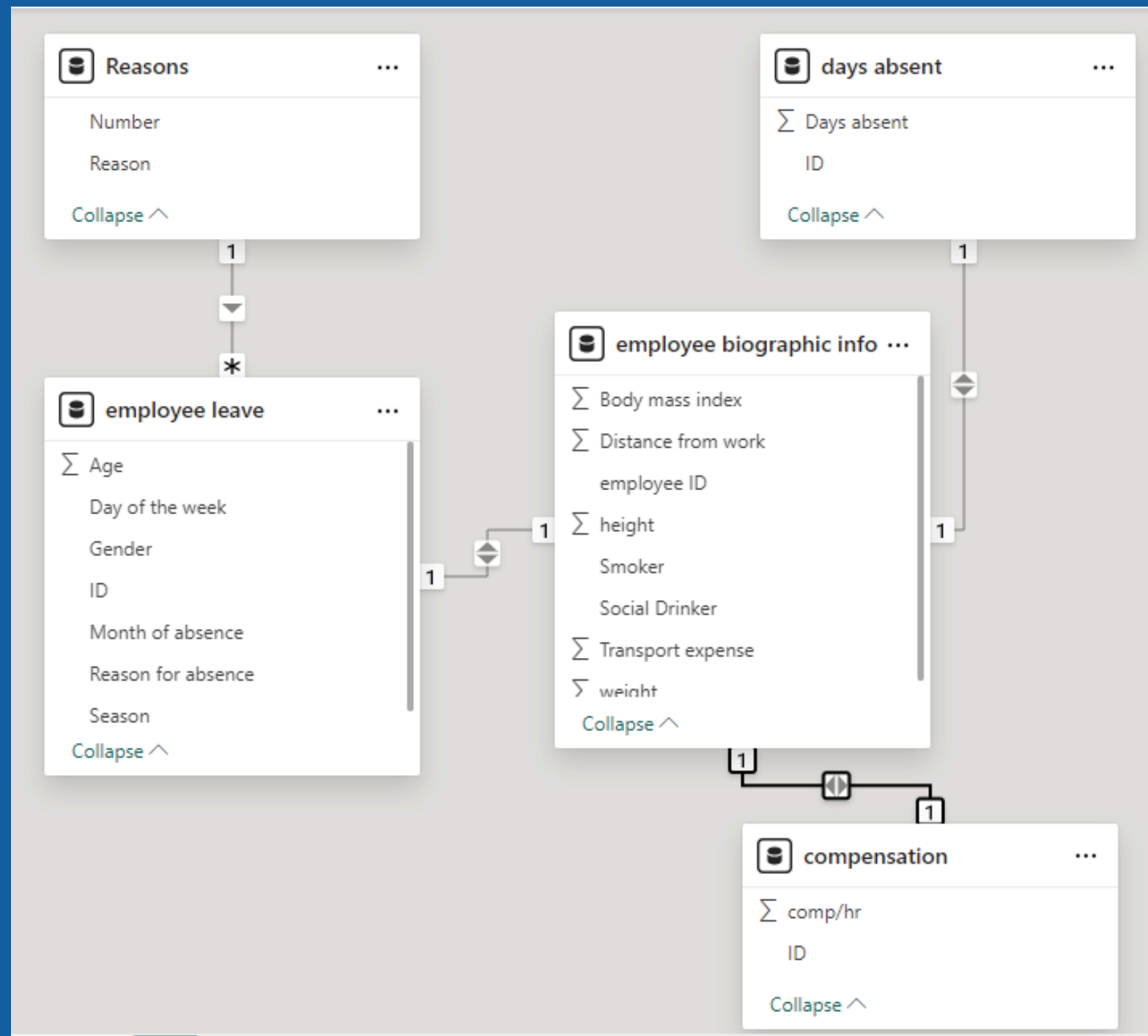
height

Short answer text

Body mass index

Short answer text

DATA STORAGE



ID	Reason for absence	Age	Gender	Day of the week	Month of absence	Season	
20		23	47	female	Wednesday	August	winter
30		23	38	female	Friday	August	winter
33		23	37	female	Thursday	August	winter
40		23	36	female	Friday	August	winter
42		23	37	female	Monday	September	spring
48		23	40	female	Thursday	September	spring
62		23	36	female	Friday	September	spring
64		23	37	female	Tuesday	October	spring
68		23	28	female	Friday	October	spring
70		23	28	female	Wednesday	October	spring
71		23	47	female	Wednesday	October	spring
72		23	40	female	Thursday	October	spring
82		23	28	female	Wednesday	November	spring
85		23	40	female	Thursday	November	spring
89		23	28	female	Wednesday	November	spring
91		23	28	female	Wednesday	November	spring
101		23	50	female	Wednesday	December	summer
114		23	28	female	Wednesday	January	summer
138		23	27	female	Friday	February	summer
142		23	33	female	Thursday	February	summer
148		23	28	female	Tuesday	February	summer
153		23	28	female	Tuesday	February	summer
172		23	28	female	Friday	March	autumn
175		23	28	female	Wednesday	March	autumn
186		23	28	female	Wednesday	April	autumn
189		23	34	female	Thursday	April	autumn
193		23	50	female	Thursday	April	autumn
194		23	40	female	Friday	April	autumn
224		23	40	female	Thursday	June	winter

SQLQuery4.sql - LAPTOP-V9ED2IOU.Absenteeism (LAPTOP-V9ED2IOU\Saphulelo Ngcobo (70)) - Microsoft SQL Server Management Studio

Quick Launch (Ctrl+Q)

File Edit View Query Project Tools Window Help

Connect

SQLQuery4.sql - LA...ulelo Ngcobo (70)) SQLQuery3.sql - LA...ulelo Ngcobo (68)) SQLQuery2.sql - LA...ulelo Ngcobo (66)) SQLQuery1.sql - LA...ulelo Ngcobo (63))

Object Explorer

LAPTOP-V9ED2IOU (SQL Server 16.0.1000.6)

Databases

System Databases

Database Snapshots

Surveys

Absenteeism

Database Diagrams

Tables

System Tables

FileTables

External Tables

Graph Tables

dbo.Absenteeism_at_work

dbo.compensation

dbo.Reasons

Dropped Ledger Tables

Views

External Resources

Synonyms

Programmability

Query Store

Service Broker

Storage

Security

Security

Server Objects

Replication

Always On High Availability

Management

Integration Services Catalogs

SQL Server Agent (Agent XPs disabled)

XEvent Profiler

--Joining Tables

SELECT * FROM Absenteeism_at_work a

LEFT JOIN compensation b

ON a.ID = b.ID

LEFT JOIN Reasons r

ON a.Reason_for_absence = r.Number;

--Find the healthiest employees/Filtering through table

SELECT * FROM Absenteeism_at_work

WHERE Social_drinker = 0 and Social_smoker = 0

and Body_mass_index > 18 and Body_mass_index < 25 and Absenteeism_time_in_hours < (SELECT AVG(Absenteeism_time_in_hours) FROM Absenteeism_at_work)

--Optimize query

SELECT

a.ID,

r.Reason,

Month_of_absence,

Body_mass_index,

CASE WHEN Month_of_absence IN (9,10,11) THEN 'Spring'

WHEN Month_of_absence IN (12,1,2) THEN 'Summer'

WHEN Month_of_absence IN (3,4,5) THEN 'Autumn'

WHEN Month_of_absence IN (6,7,8) THEN 'Winter'

ELSE 'Unknown' END as Season_Names,

CASE WHEN Body_mass_index < 18.5 THEN 'Underweight'

WHEN Body_mass_index between 18.5 and 25 THEN 'Healthy'

WHEN Body_mass_index between 25 and 30 THEN 'Overweight'

WHEN Body_mass_index > 30 THEN 'Obesity'

ELSE 'Unknown' END as BMI_Category,

Month_of_absence,

Day_of_the_week,

Transportation_expense,

Social_drinker,

Social_smoker,

Disciplinary_failure,

100 %

Results Messages

ID Reason Month of absence Body mass index Season Names BMI Category Month of absence Day of the week Transportation expense Social drinker Social smoker Disciplinary failure Age Work

Query executed successfully.

LAPTOP-V9ED2IOU (16.0 RTM) LAPTOP-V9ED2IOU\Saphul... Absenteeism 00:00:00 740 rows

Ready Ln 26 Col 62 Ch 59 INS

70°F

Mostly sunny

Search

3:34 PM


4/24/2024


<<


>>

Visualizations







Build visual































Filters

























X-axis

Age

Y-axis

Count of Social drinker

Secondary y-axis

Add data fields here

Legend

Data

Search

Absenteeism_at_work

☐ Σ Absenteeism t...

☒ Σ Age

☐ Σ Body mass in...

☐ Day of the we...

☐ Σ Disciplinary fa...

☐ Σ Distance from...

☐ Education

☐ Σ Height

☐ Σ Hit target

☐ ID

☐ Σ Month of abs...

☐ Σ Pet

☐ Reason for ab...

☐ Seasons

☐ Σ Service time

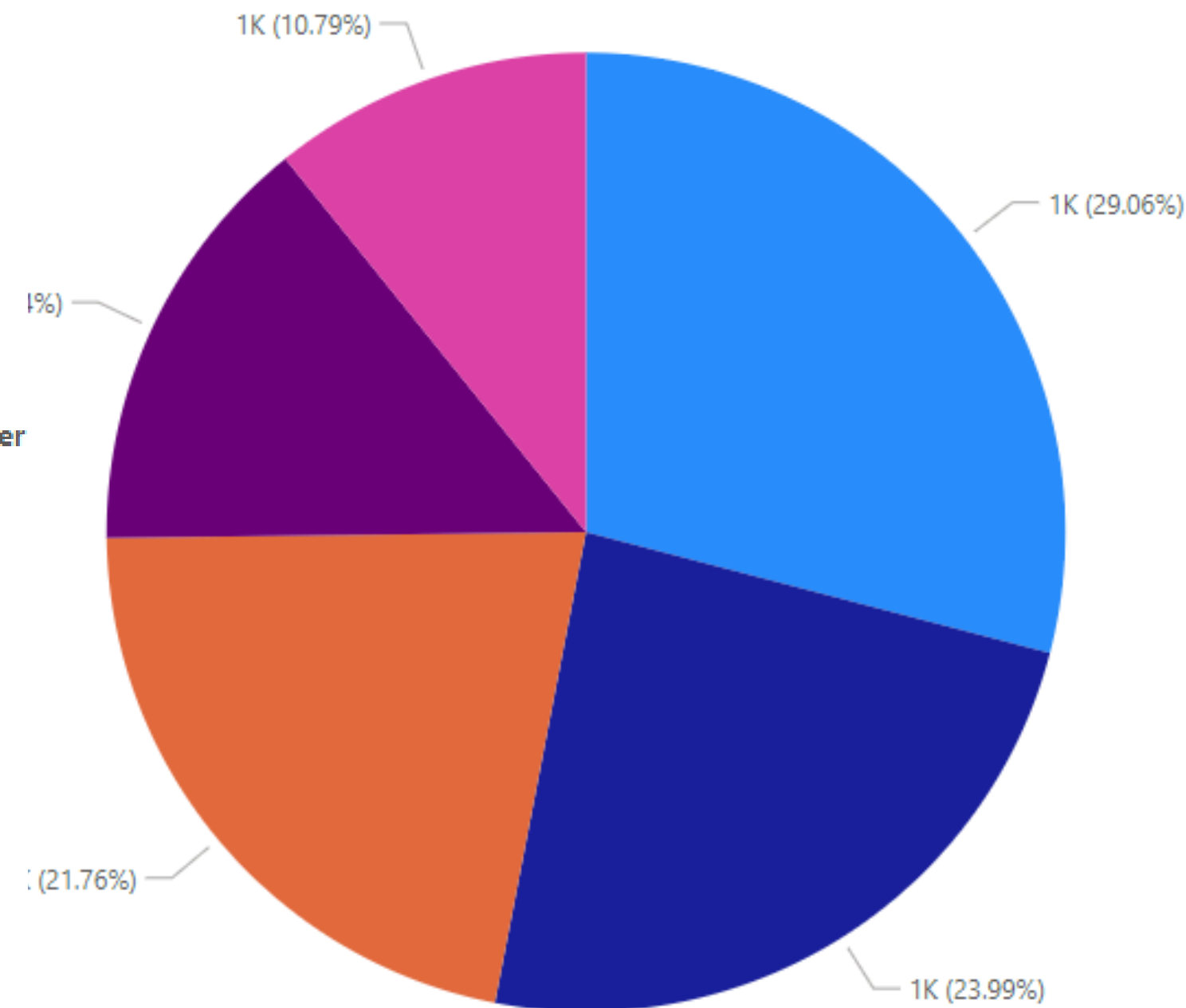
☒ Social drinker

☐ Σ Social smoker

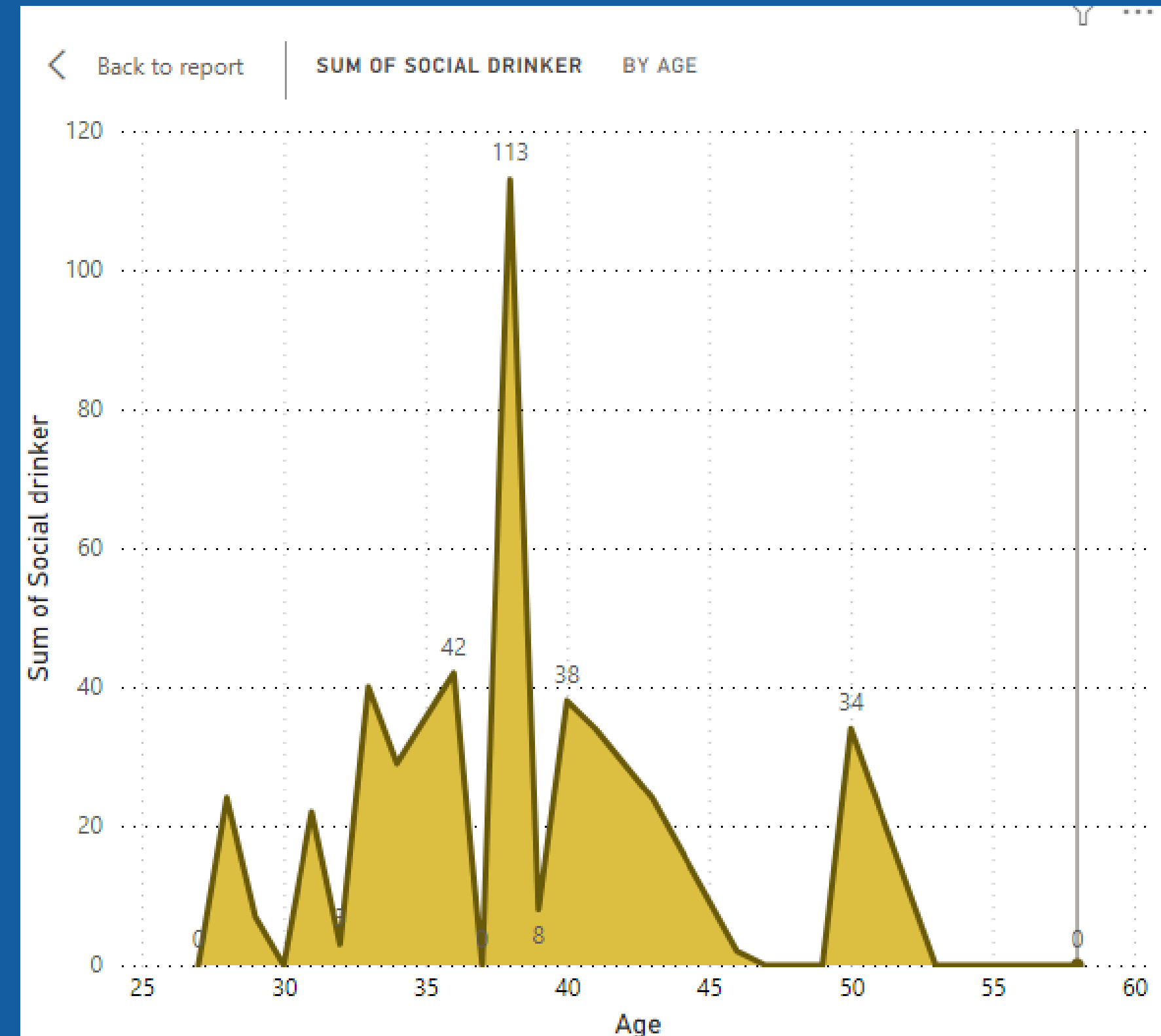
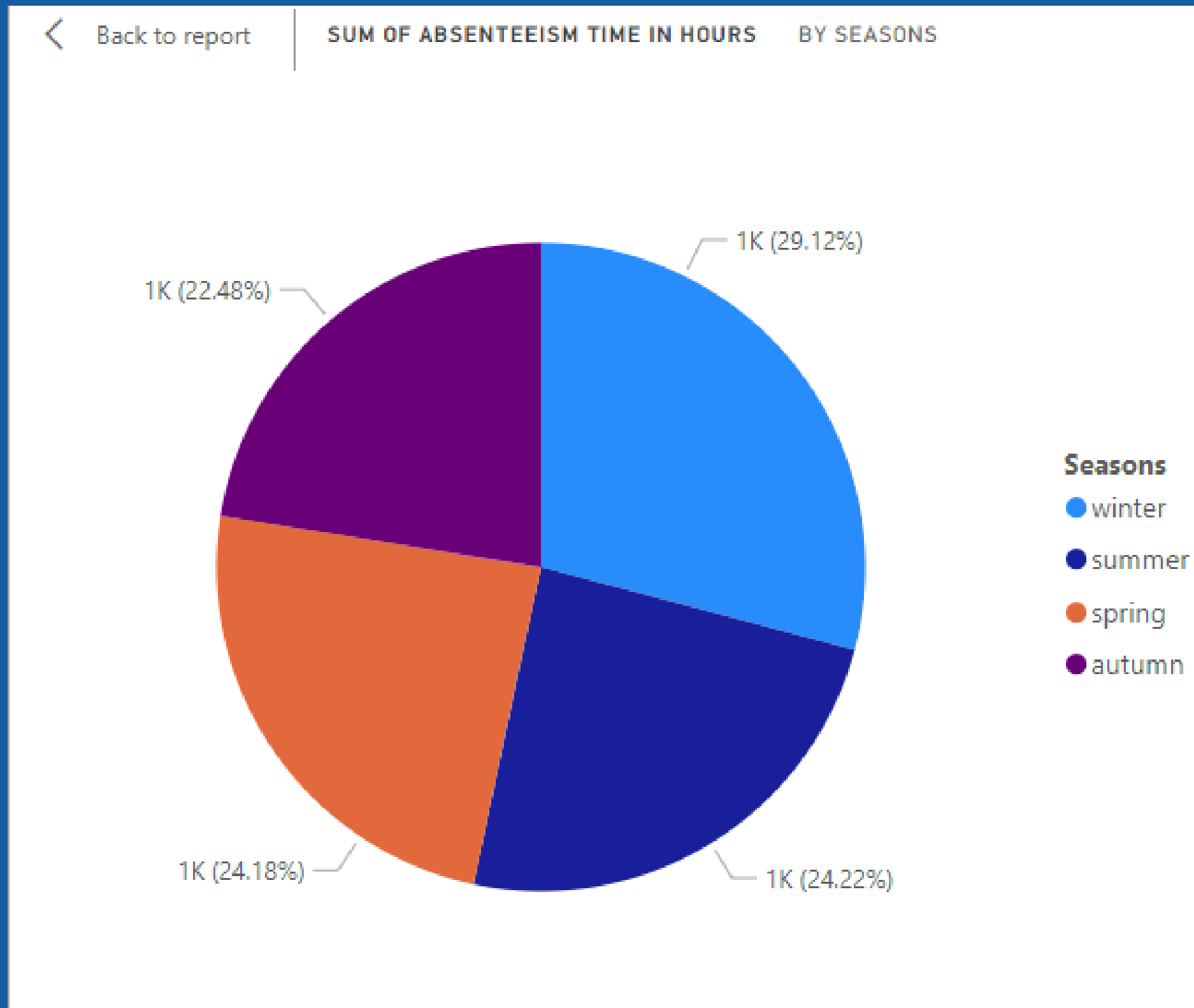
☐ Σ Son



Social Drinker
● Yes
● No



DATA INSIGHTS



THE END
THANK YOU