



# Road Accident Analysis

Road Surface

All

Weather Condition

All

Total CY Casualties

195.7K

-11.9%

Total CY Accidents

144.4K

-11.7%

CY Fatal Casualties

1.5K

-35.6%

CY Serious Casualties

18.8K

-14.5%

CY Slight Casualties

124.1K

-10.8%

Casualties by vehicle types



Agricultural  
399



Bike  
15610



Bus  
6573



Cars  
155804

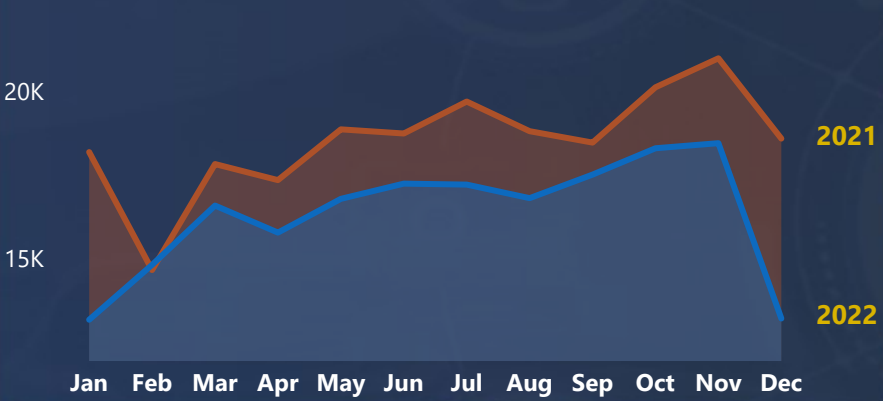


Other vehicle  
1446

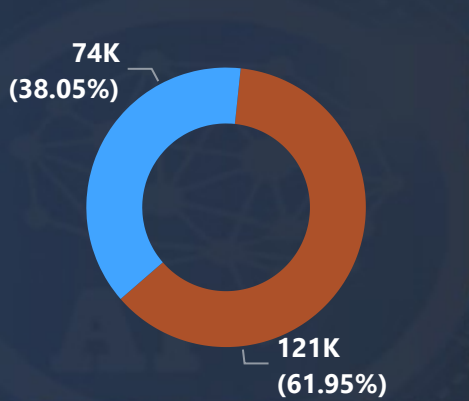


Vans  
15905

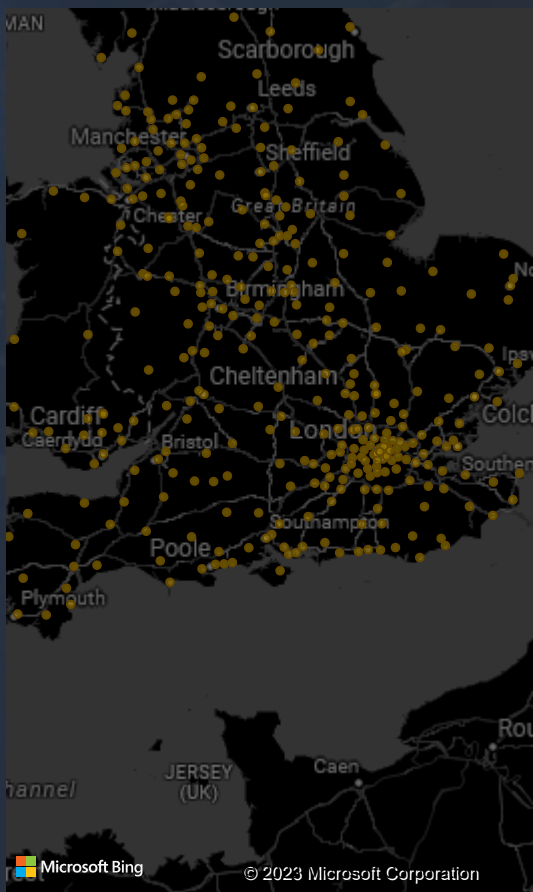
CY Casualties Vs PY Casualties Monthly Trend



CY Casualties Urban/Rural



Casualties by Location



Casualties by Road\_Type



Casualties by Light Condition

