
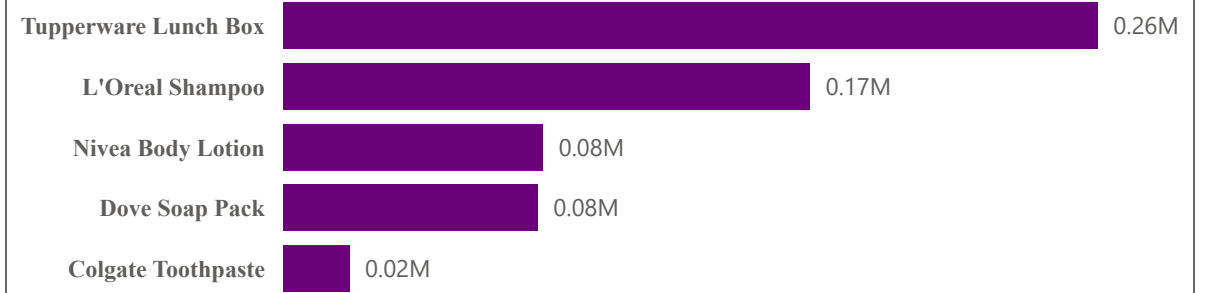


### *Top 5 Products by Sales*



### *Bottom 5 Products by Sales*



### *Top 5 Products by Units*



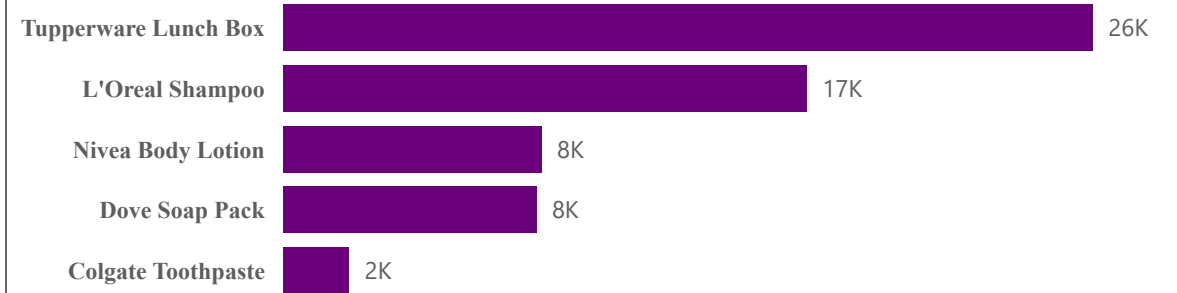
### *Bottom 5 Products by Units*

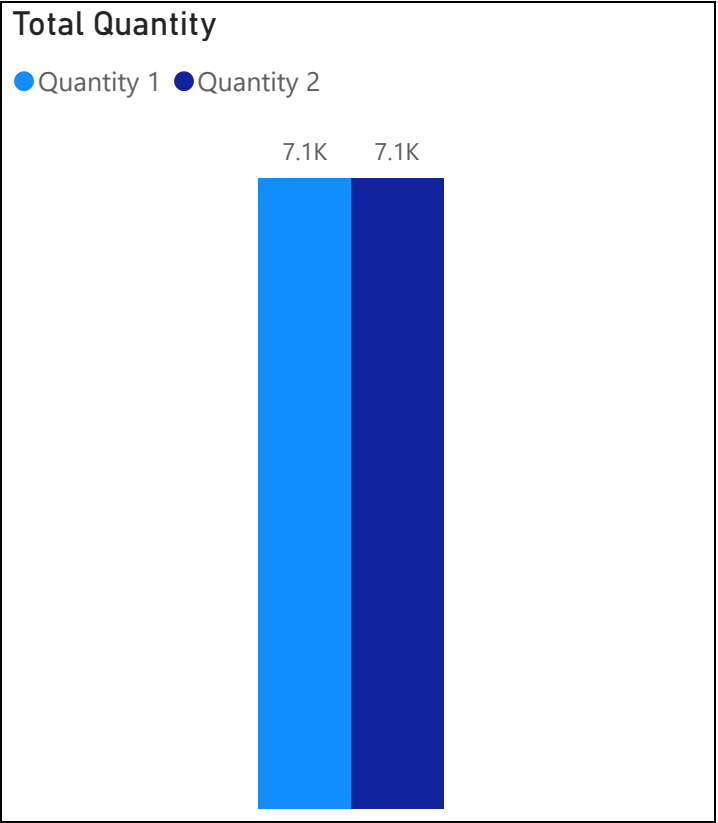
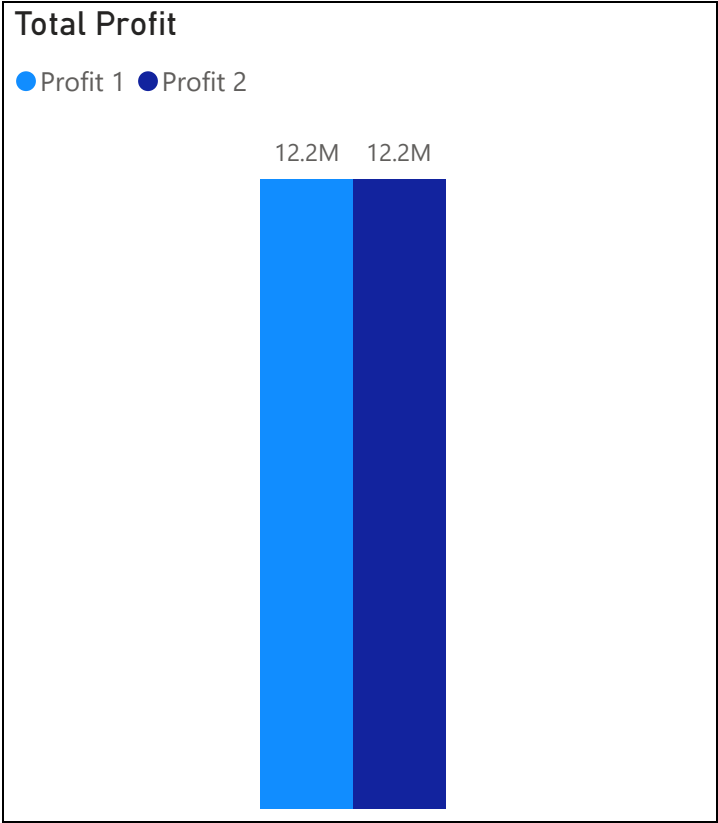
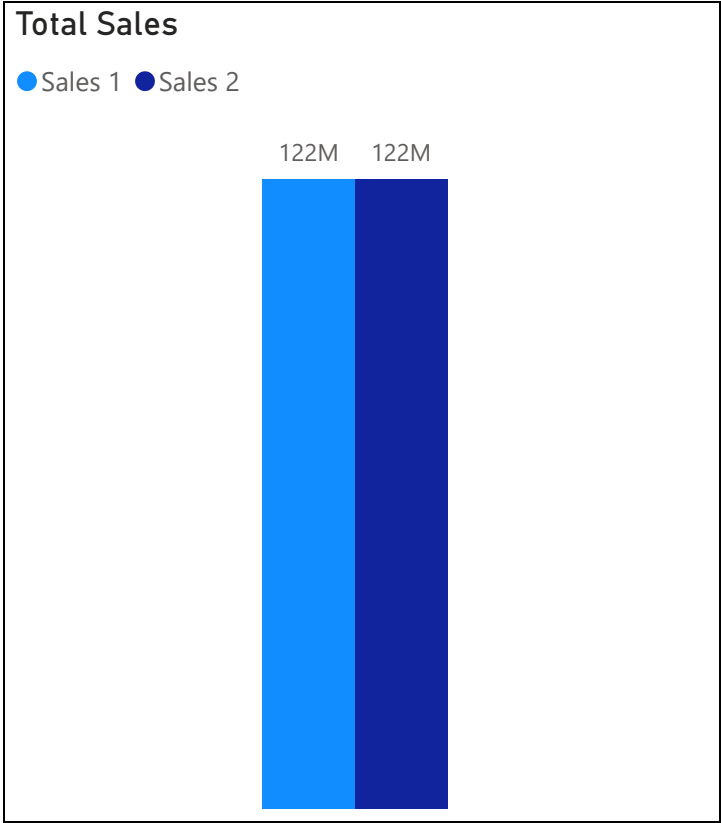
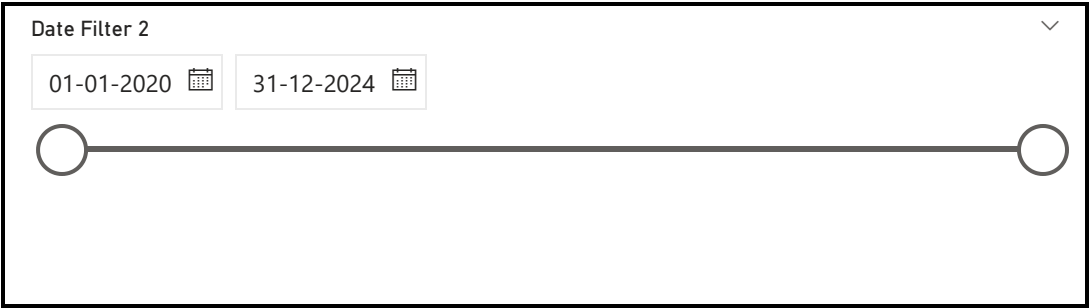


### *Top 5 Products by Profit*



### *Bottom 5 Products by Profit*





Date

All

Customer Name

All

Product Name

All

Promotion Name

All

CustomerID	Order ID	Date (dd/mm/yyyy)	Product ID	PromotionID	Units Sold	Price Per Unit	Net Sales	Total Sales	Discount Percentage	Discount	Profit
24	1012	01 January 2020	P004	0	1	64999	64,999.00	64999	0	0.00	6,499.90
7	1655	01 January 2020	P011	0	2	1499	2,998.00	2998	0	0.00	299.80
40	3066	02 January 2020	P026	0	2	5499	10,998.00	10998	0	0.00	1,099.80
31	2059	03 January 2020	P008	0	3	5499	16,497.00	16497	0	0.00	1,649.70
33	2584	03 January 2020	P014	0	1	4999	4,999.00	4999	0	0.00	499.90
34	70	04 January 2020	P023	0	2	1499	2,998.00	2998	0	0.00	299.80
5	534	04 January 2020	P018	0	3	2299	6,897.00	6897	0	0.00	689.70
15	241	06 January 2020	P027	0	1	699	699.00	699	0	0.00	69.90
28	758	07 January 2020	P008	0	1	5499	5,499.00	5499	0	0.00	549.90
34	3304	07 January 2020	P007	0	1	6999	6,999.00	6999	0	0.00	699.90
19	808	08 January 2020	P013	0	2	15999	31,998.00	31998	0	0.00	3,199.80
42	992	08 January 2020	P024	0	3	2799	8,397.00	8397	0	0.00	839.70
10	3068	09 January 2020	P006	0	3	7499	22,497.00	22497	0	0.00	2,249.70
11	1251	09 January 2020	P024	0	1	2799	2,799.00	2799	0	0.00	279.90
2	596	10 January 2020	P003	0	2	89999	1,79,998.00	179998	0	0.00	17,999.80
46	799	10 January 2020	P005	0	3	92499	2,77,497.00	277497	0	0.00	27,749.70
34	612	11 January 2020	P012	0	1	2999	2,999.00	2999	0	0.00	299.90
45	2683	11 January 2020	P018	0	2	2299	4,598.00	4598	0	0.00	459.80