

Credit Card Customer Report

Q4

Q3

Q2

Q1

Week_Start_Date

All

Total Revenue

55M

Total Interest

7.8M

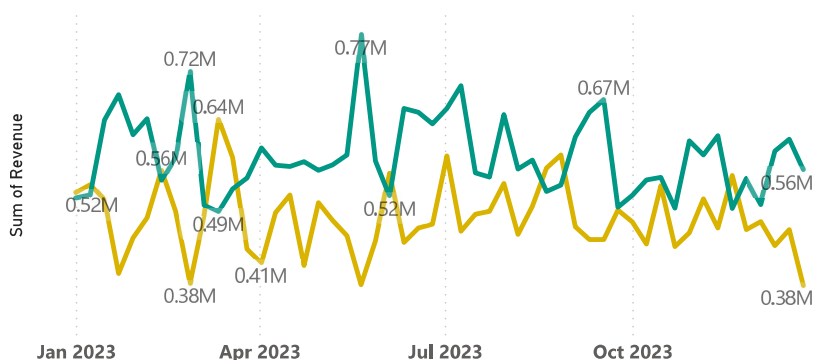
Total Income

576M

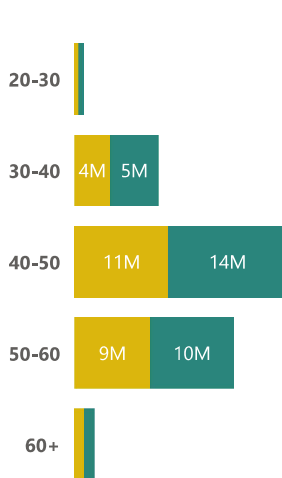
CSS

3.19

Revenue vs. Gender



Age Group



M

30M

F

25M

Silver

Blue

Gold

Platinum

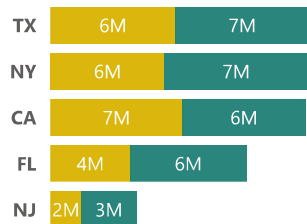
Low

Med

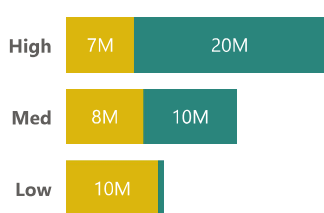
High

Customer_Job	Sum of Revenue	Sum of Total_Trans_Amt	Sum of Income
Businessman	17387832	14285412	186959919
White-collar	10114656	8221742	103930055
Selfemployed	8261758	6395026	75313288
Govt	8111701	6507875	88773989
Blue-collar	6904279	5488838	72262158
Retirees	4535184	3623120	48675030
Total	55315410	44522013	575914439

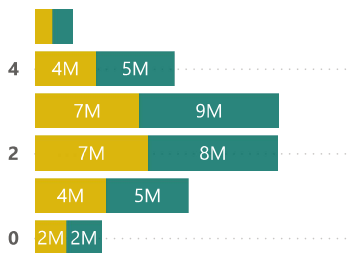
Top 5 States



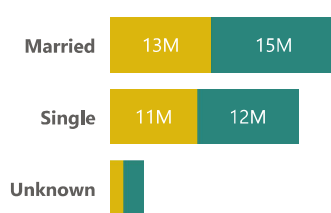
Salary Group



Dependent Count



Marital Status



Education Level

