

Employee Attrition Analysis

Total Employee

1470

Average Age

36.65

Average years at company

40.00

Total Attrition

2

Slicer for job role & Department

All



Employee Demographics

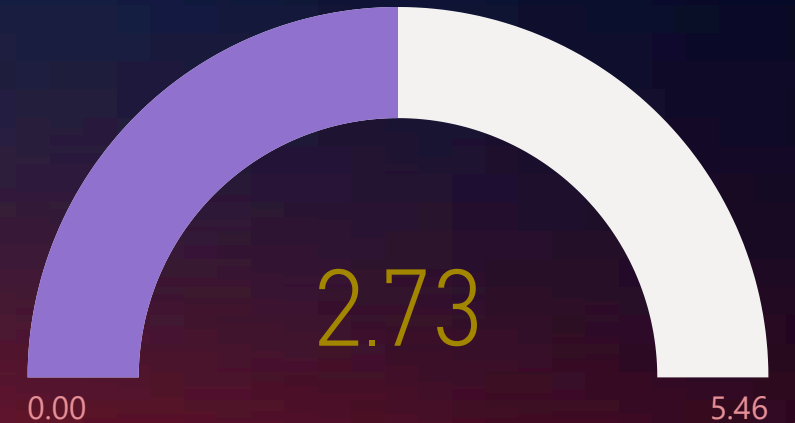
● Count of EmployeeNumber ● Average of Age



Work Environment



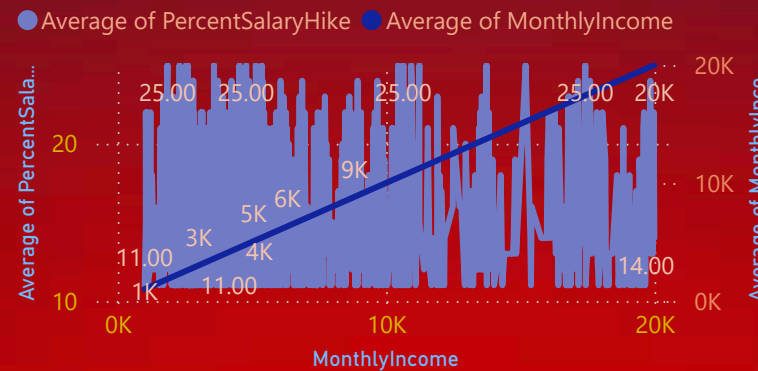
Job Performance & Satisfaction



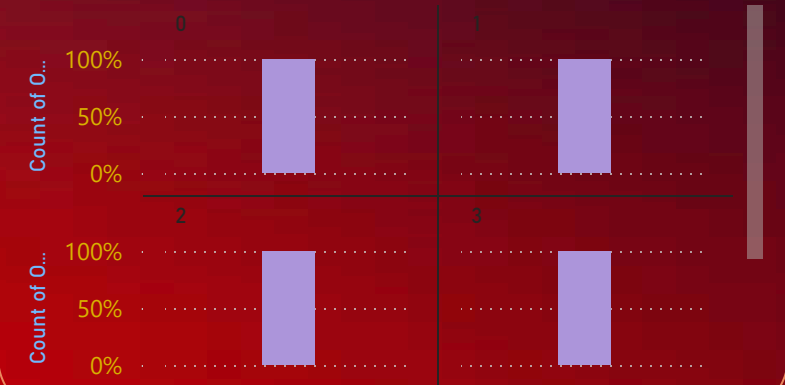
Job Information



Compensation & Benefits



Workload Factor



Career Progression

100%

Count of TotalWorking...

40

Count of YearsSinceLa...

16

Count of YearsAtCom...

37

Count of YearsInCurre...

19

47.5%