

Credit Card Report Dashboard

Q4

Q3

Q2

Q1

Silver

Blue

Gold

Platinum

Revenue

\$55M

Total Interest

\$8M

Total Transaction amt

\$45M

Transactions

656K

Mid

Low

High

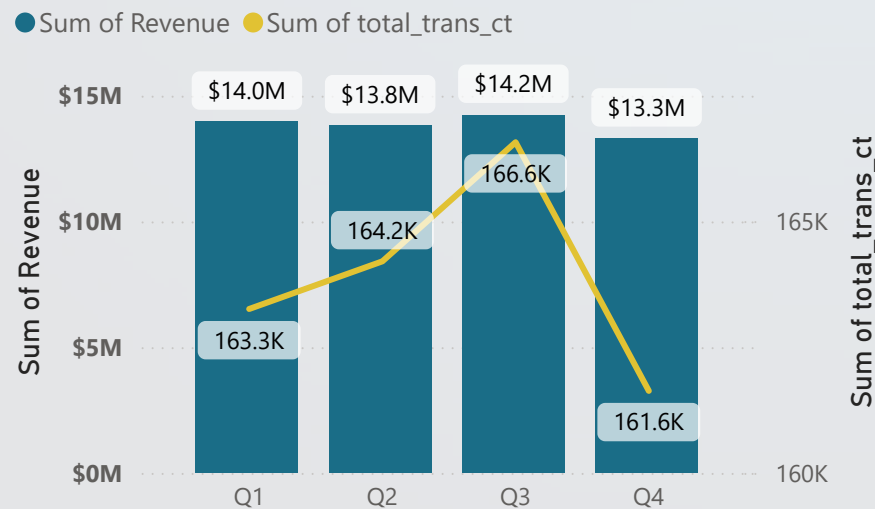
F

M

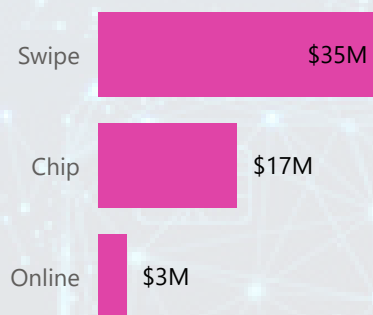
Week

All

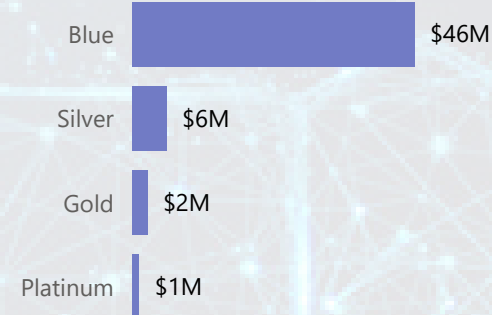
Revenue By Qtr and Transaction Amount



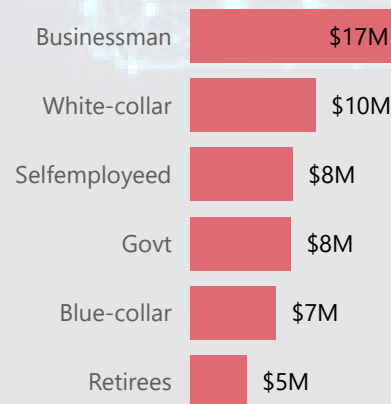
Revenue By Payment



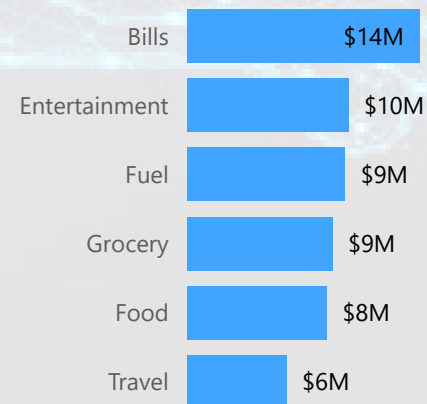
Revenue By Card



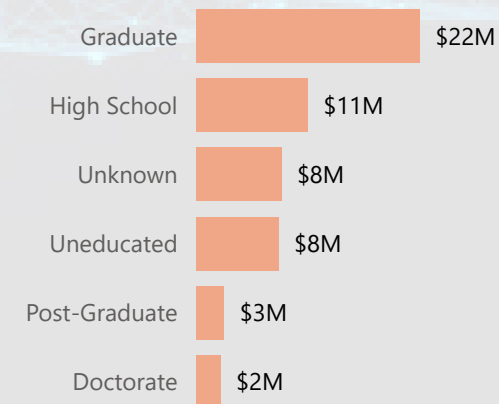
Revenue By Job



Revenue By Expenditure



Revenue By Education Level



card	Total revenue	Total Transaction Amt	Total Interest Earned
Blue	\$4,61,39,398	\$3,69,57,875	\$64,95,888
Gold	\$24,54,072	\$20,24,078	\$3,73,784
Platinum	\$11,35,608	\$9,53,314	\$1,61,629
Silver	\$55,86,332	\$45,86,746	\$8,12,081
Total	\$5,53,15,410	\$4,45,22,013	\$78,43,382