


\$48.63K  
Total Profit

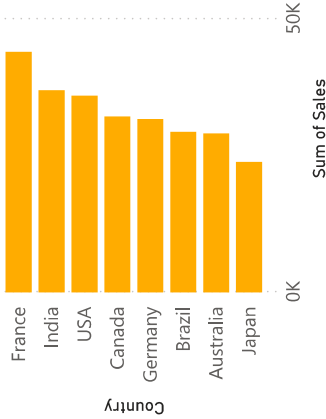
\$263.19K  
Total Sales

500  
No. of Order

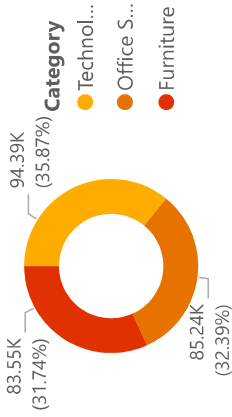
Sales By Month 2022-2023



Sales by Country



Sales by Category



Country

- ☐ Australia
- ☐ Brazil
- ☐ Canada
- ☐ France
- ☐ Germany
- ☐ India
- ☐ Japan
- ☐ USA

Category

- ☐ Furniture
- ☐ Office Supplies
- ☐ Technology

Month

1. **France generated the highest total sales among all countries.**
2. **Technology category contributed the largest share of sales (~36%).**
3. **Sales peaked in May 2022 with ~28K, showing strong mid-year performance.**