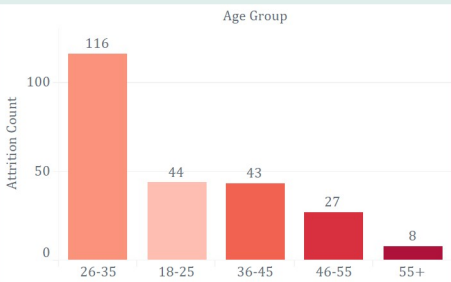


HR Analytcs Dashboard

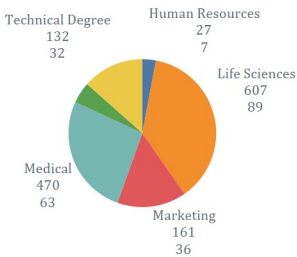
K.P.I

Attrition Count	Attrition Rate	Employee Count	Active Employee	Avg. Monthly Income	Avg. Years At Company
238	16.08%	1,480	1,242	6,505	7

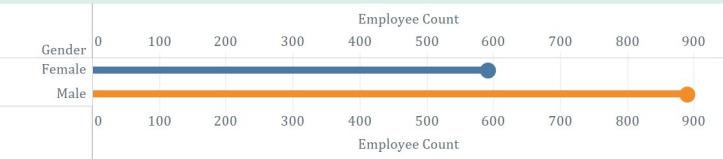
Attrition Count By Age Group



Education Feild Wise Employee Count



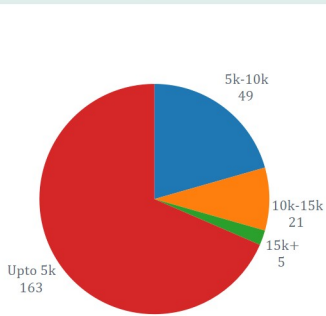
Gender Wise Employee Count



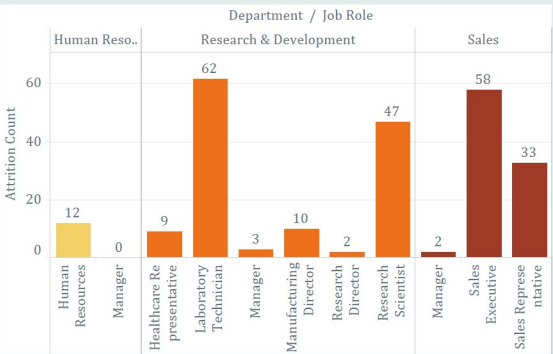
Attrition Count By Job Role



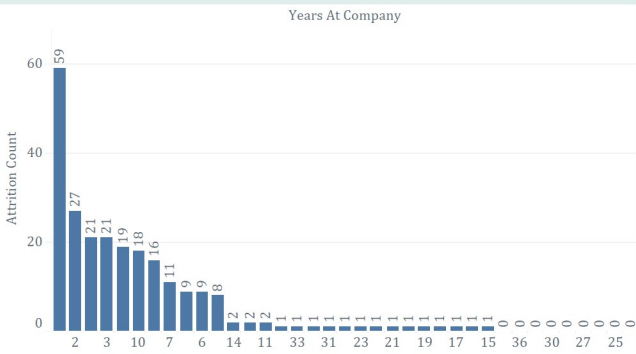
Attrition Count By Salary



Attrition Count By Department & Job Role



Attrition Count By Years At Company



- Gender
- Female
 - Male
- Education Field
- Human Resources
 - Life Sciences
 - Marketing
 - Medical
 - Other
 - Technical Degree
- Attrition Count
- 238
- Age Group
- 18-25
 - 26-35
 - 36-45
 - 46-55
 - 55+
- Job Role
- Healthcare Representative
 - Human Resources
 - Laboratory Technician
 - Manager
 - Manufacturing Director
 - Research Director
 - Research Scientist
 - Sales Executive
 - Sales Representative
- Salary Slab
- 5k-10k
 - 10k-15k
 - 15k+
 - Upto 5k
- Department
- Human Resources
 - Research & Development
 - Sales
- Education Field
- ☒ Human Resources
 - ☒ Life Sciences
 - ☒ Marketing
 - ☒ Medical
 - ☒ Other
 - ☒ Technical Degree