

# Employee Attendance Insights

10.00%

91.83%

1.10%

WFH %

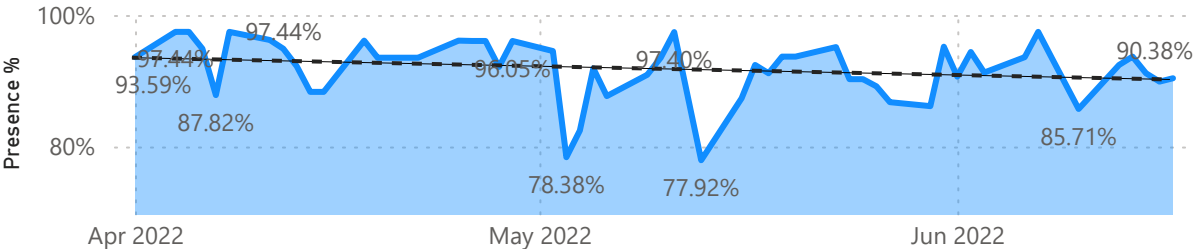
Presence %

SL %

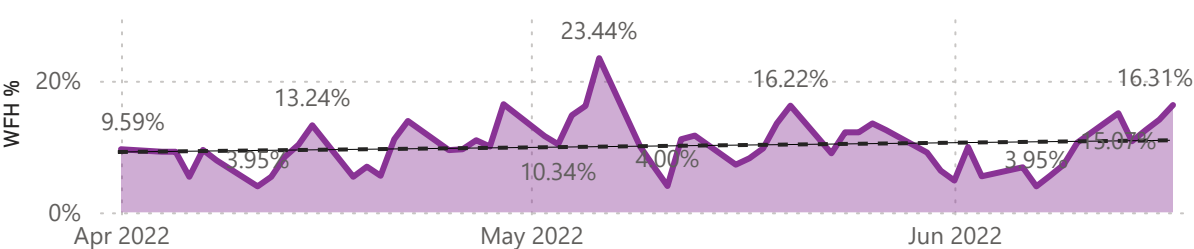
Name	Presence %	WFH %	SL %
Aditya Walls	93.33%	7.14%	0.00%
Adriel Pace	98.21%	5.45%	0.00%
Adyson Moyer	98.21%	10.91%	0.00%
Alexander Davenport	100.00%	100.00%	0.00%
Alyson Huber	100.00%	0.00%	0.00%
Ana Little	76.36%	0.00%	1.82%
Andrew Cummings	95.24%	40.00%	0.00%
April Ayers	96.43%	0.00%	1.79%
Total	91.83%	10.00%	1.10%

Name	01 April 2022	04 April 2022	05 April 2022
Aditya Walls			
Adriel Pace	P	P	P
Adyson Moyer	P	P	P
Alexander Davenport			
Alyson Huber			
Ana Little	P	P	HPL
Andrew Cummings	P	P	P
April Ayers	P	P	P
Athena Rios			
Ayanna Atkins	WFH	P	P
Bo Cordova	P	P	P
Total	HML	HPL	HPL

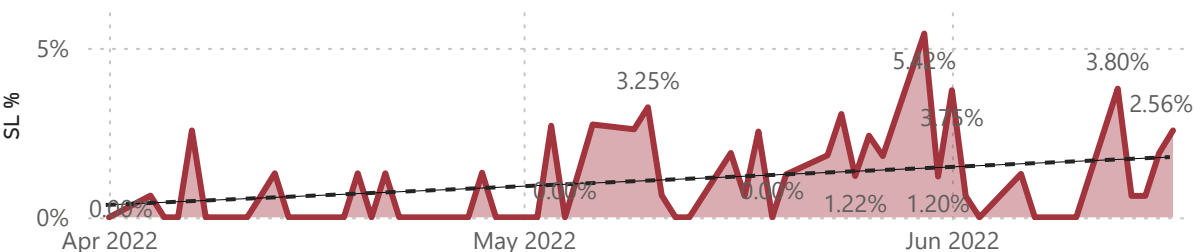
Presence % by Date



WFH % by Date



SL % by Date



Month

Apr 22

May 22

Jun 22

Day of week Presence %

Fri	90.19%
Mon	93.21%
Thu	90.72%
Tue	93.03%
Wed	92.11%
Total	91.83%

Day of week WFH %

Fri	13.01%
Mon	8.77%
Thu	11.51%
Tue	8.11%
Wed	8.43%
Total	10.00%

Day of week SL %

Fri	0.70%
Mon	1.62%
Thu	1.05%
Tue	1.22%
Wed	0.93%
Total	1.10%