



Overall



Vehicle Type



Revenue

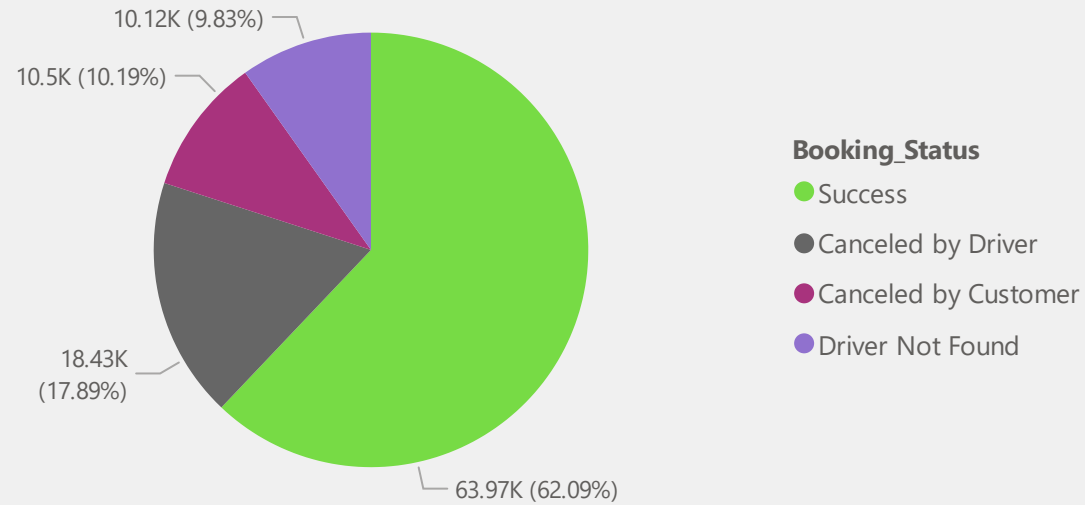


Cancellation



Ratings

Booking Status Breakdown



Date

01-07-2024



31-07-2024



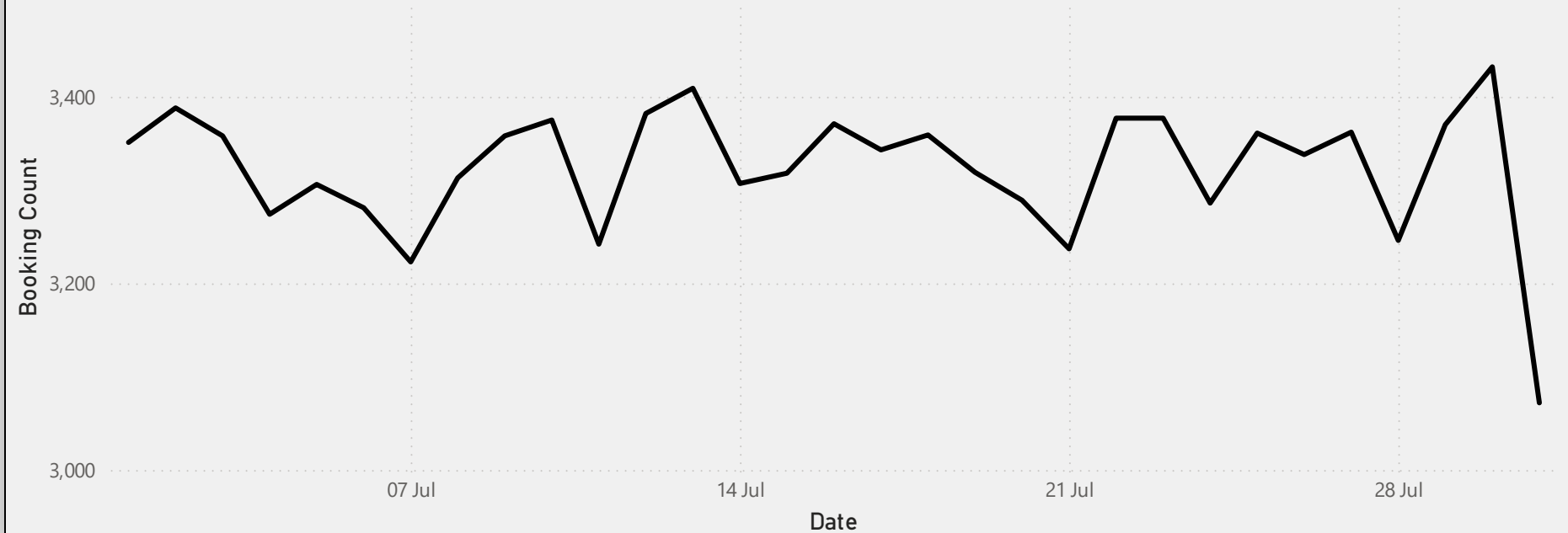
Total Bookings

103024

Total Bookings Value

35M

Ride Volume Over Time





Overall



Vehicle Type



Revenue



Cancellation






Ratings

01-07-2024



31-07-2024



Vehicle Type	Total Booking Value	Success Booking Value	Avg. Distance Travelled	Total Distance Travelled
 Prime Sedan	8.30M	5.22M	25.01	235K
 Prime SUV	7.93M	4.88M	24.88	224K
 Prime Plus	8.05M	5.02M	25.03	227K
 Mini	7.99M	4.89M	24.98	226K
 Auto	8.09M	5.05M	10.04	92K
 Bike	7.99M	4.97M	24.93	228K
 E-Bike	8.18M	5.05M	25.15	231K



Overall



Vehicle Type



Revenue

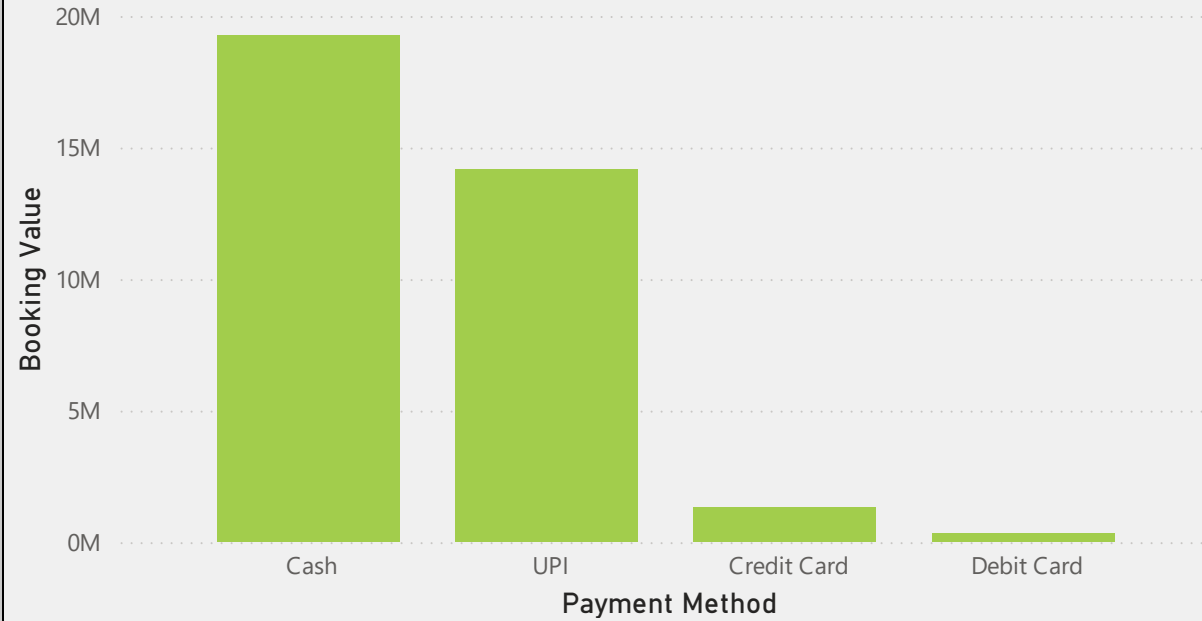


Cancellation



Ratings

Revenue by Payment Method



Date

01-07-2024



31-07-2024

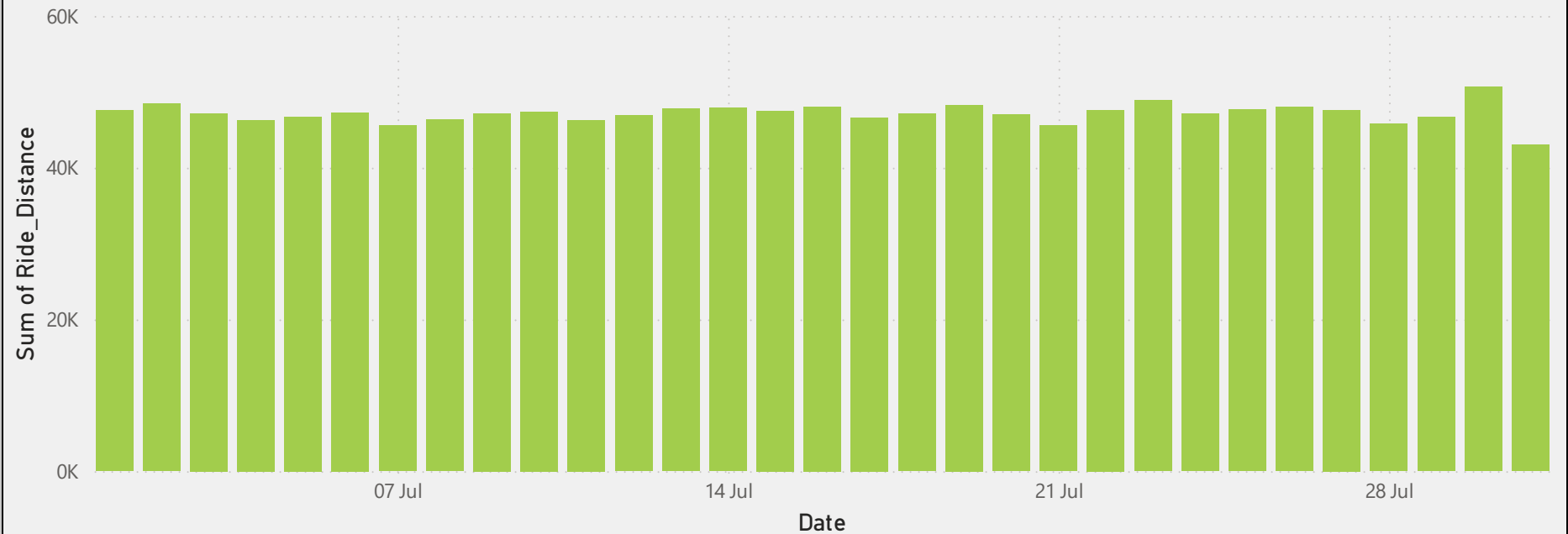


Top 5 Customers

Customer_ID	Sum of Booking Value
CID836942	6019
CID868113	5986
CID695232	5962
CID176493	5944
CID902403	5938
Total	29849

*Based on all successful rides

Revenue by Payment Method





Overall



Vehicle Type



Revenue

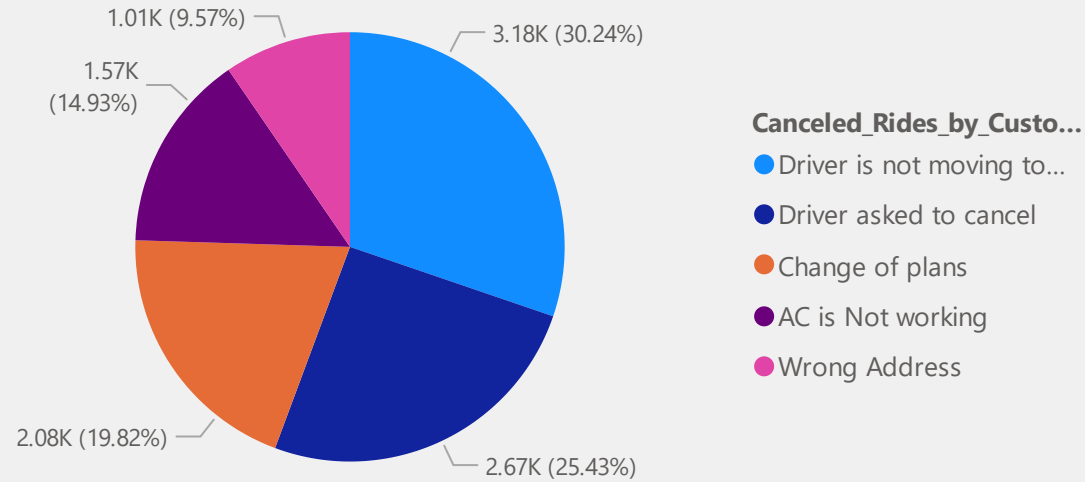


Cancellation

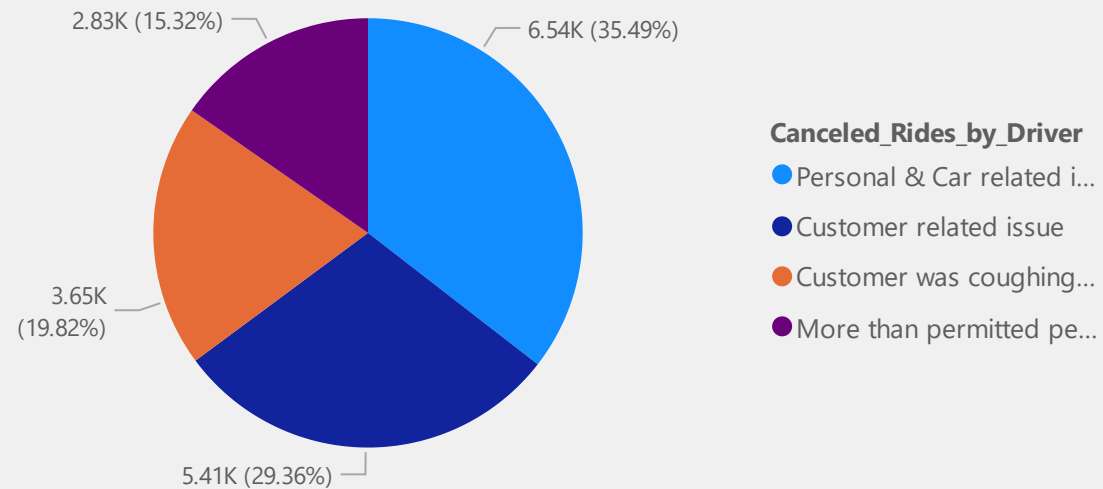


Ratings

Booking Status Breakdown



Booking Status Breakdown



01-07-2024



31-07-2024



Total Bookings

103024

Successful Bookings

63967

Cancelled by Customers

10499

Cancelled by Drivers

18434

Driver Not Found

10124

Cancellation Rate

28.08



Overall



Vehicle Type



Revenue



Cancellation



Ratings

Date

01-07-2024



31-07-2024



Driver Ratings

Prime Sedan	Prime SUV	Prime Plus	Mini	Auto	Bike	E-Bike
3.99	4.01	4.00	3.99	4.00	3.98	4.01

Customer Ratings

Prime Sedan	Prime SUV	Prime Plus	Mini	Auto	Bike	E-Bike
4.00	4.00	4.01	4.00	4.00	3.99	3.99