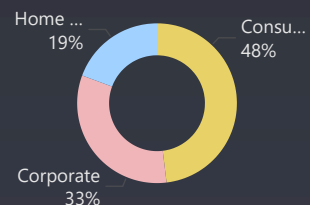


Super Store Sales Dashboard

Central East South West

Sales by Segment



Sales

1.57M

Quantity

22K

Profit

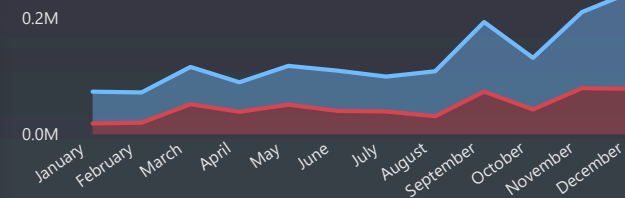
175K

Avg Del Day


4

Sales By Month

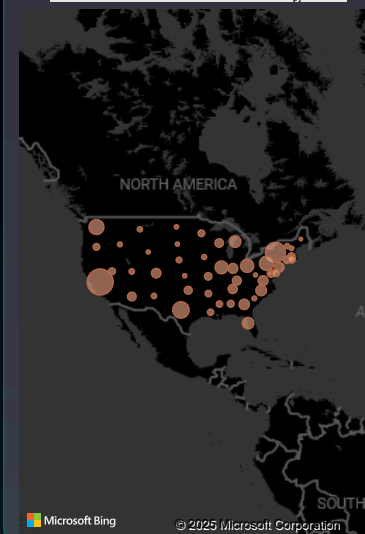
Year ● 2019 ● 2020



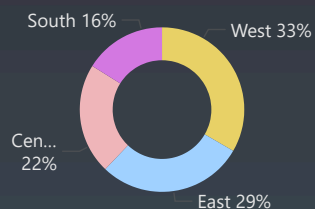
Sales by Ship Mode



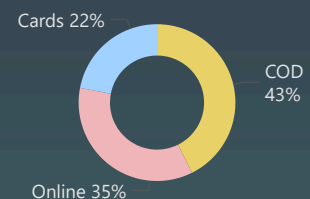
Sum of Sales and Sum of Profit by State



Sales by Region

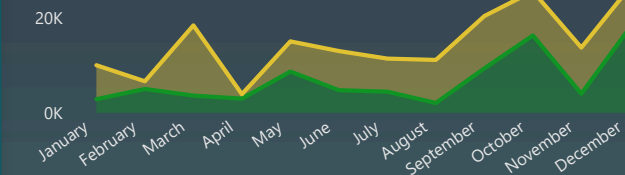


Sales by Payment Mode

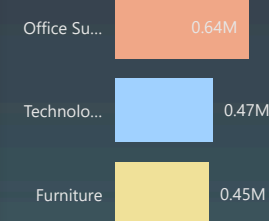


Profit By Month

Year ● 2019 ● 2020



Sales by Category



Sales by Sub-Category

