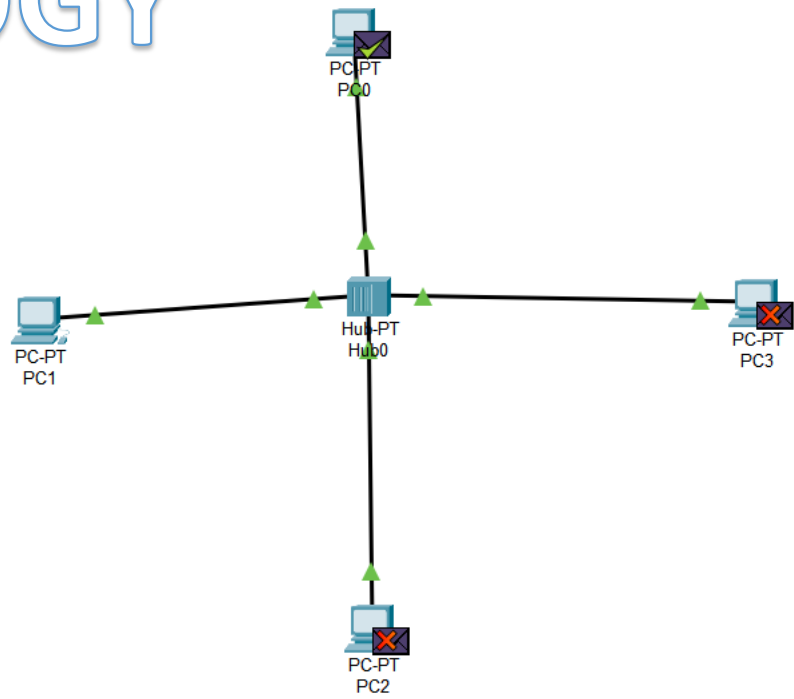


STAR TOPOLOGY

REG NO:192211529
C.SIDDARTHA
STAR TOPOLOGY



Simulation Panel

Event List

Vis.	Time(sec)	Last Device	At Device	Type
	0.000	--	PC0	ICMP
	0.001	PC0	Hub0	ICMP
	0.002	Hub0	PC1	ICMP
	0.002	Hub0	PC2	ICMP
	0.002	Hub0	PC3	ICMP
	0.003	PC1	Hub0	ICMP
Visible	0.004	Hub0	PC0	ICMP
Visible	0.004	Hub0	PC2	ICMP
Visible	0.004	Hub0	PC3	ICMP

Reset Simulation ☒ Constant Delay Capturing...

Play Controls

Event List Filters - Visible Events

ACL Filter, ARP, BGP, Bluetooth, CAPWAP, CDP, DHCP, DHCPv6, DNS, DTP, EAPOL, EIGRP, EIGRPv6, FTP, H.323, HSRP, HSRPv6, HTTP, HTTPS, ICMP, ICMPv6, IPsec, ISAKMP, IoT, IoT TCP, LACP, LLDP, Meraki, NDP, NETFLOW, NTP, OSPF, OSPFv6, PAgP, POP3, PPP, PPPoE, PTP, RADIUS, REP, RIP, RIPng, RTP, SCCP, SMTP, SNMP, SSH, STP, SYSLOG, TACACS, TCP, TFTP, Telnet, UDP, USB, VTP

Edit Filters Show All/None

Time: 00:22:13.082 PLAY CONTROLS: [Buttons]

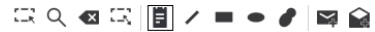
Scenario 0 [New] [Delete] [Toggle PDU List Window]

Fire	Last Status	Source	Destination	Type	Color	Time(sec)	Periodic	Num	Edit	Delete
	Successful	PC0	PC1	ICMP		0.000	N	0	(edit)	(delete)

RING TOPOLOGY

Cisco Packet Tracer

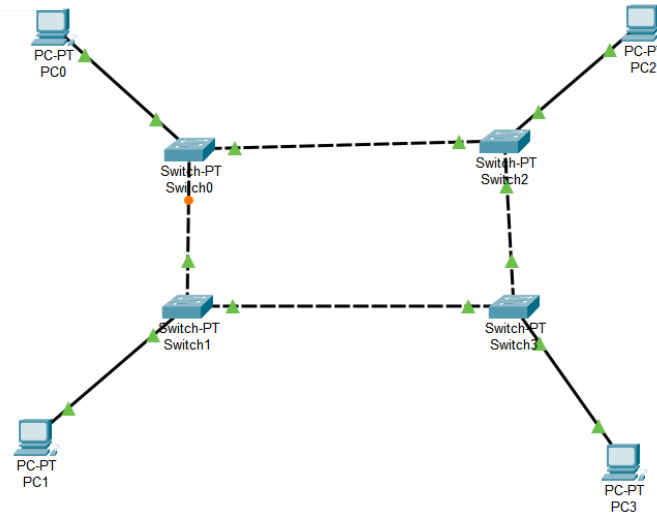
File Edit Options View Tools Extensions Help



Logical Physical x. 102, y. 1

[Root] 06:32:00

REG NO:192211529
C.SIDDARTHA
RING TOPOLOGY



Time: 00:13:00

Realtime Simulation



Automatically Choose Connection Type

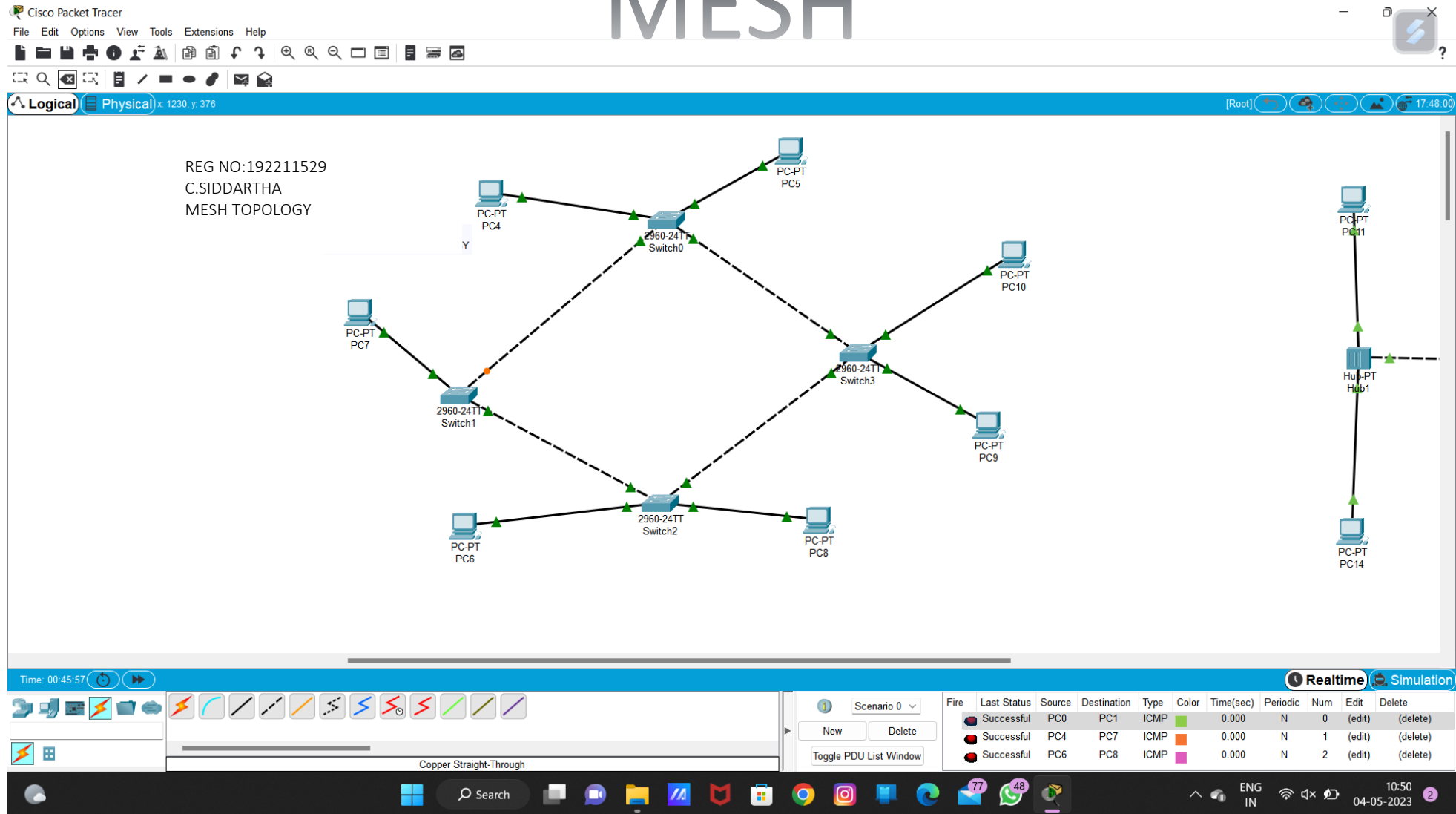
Scenario 0

New Delete

Toggle PDU List Window

Fire	Last Status	Source	Destination	Type	Color	Time(sec)	Periodic	Num	Edit	Delete
Successful	PC0	PC3	ICMP	0.000	N	0	(edit)	(delete)		
Successful	PC2	PC1	ICMP	0.000	N	1	(edit)	(delete)		
Successful	PC0	PC2	ICMP	0.000	N	2	(edit)	(delete)		

MESH



BUS TOPOLOGY

Cisco Packet Tracer - C:\Users\SIVA SIDDARTHA REDDY\Cisco Packet Tracer 7.3.0\saves\MESH AND STAR TOPOLOGY.pkt

File Edit Options View Tools Extensions Help

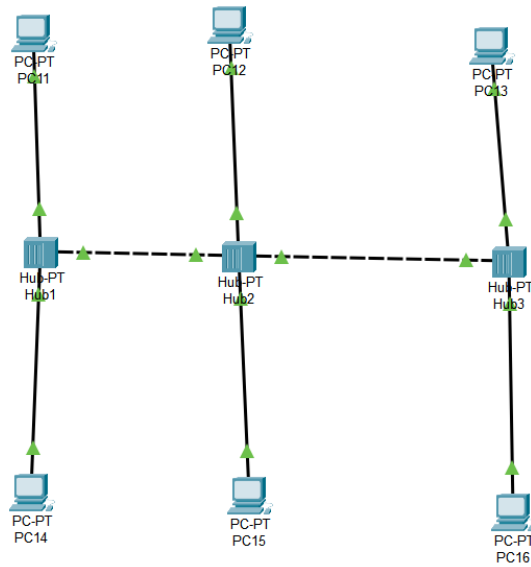


Logical Physical x: 2234, y: 1

[Root] 00:50:30

reg no:-192211530
project:-bus topology

REG NO:192211529
C.SIDDARTHA
BUS TOPOLOGY



Time: 00:01:40

Realtime Simulation



(Select a Device to Drag and Drop to the Workspace)



TREE TOPOLOGY

Cisco Packet Tracer

File Edit Options View Tools Extensions Help

Logical Physical x 464, y: 18 [Root] 07:43:30

reg no:192211529
EXP NO:1.C
TREE TOPOLOGY

PC-PT PC0

PC-PT PC1

2960-24TT Switch2

2960-24TT Switch1

2960-24TT Switch0

PC-PT PC3

PC-PT PC2

Simulation Panel

Event List

Vis.	Time(sec)	Last Device	At Device	Type
	2.000	Switch2	PC0	STP
	2.000	Switch2	PC1	STP
	4.001	--	Switch0	STP
	4.002	Switch0	PC2	STP
	4.002	Switch0	Switch1	STP
	4.003	Switch1	Switch2	STP
	4.003	Switch1	PC3	STP
	4.004	Switch2	PC0	STP
	4.004	Switch2	PC1	STP
	6.002	--	Switch0	STP
	6.003	Switch0	PC2	STP
	6.003	Switch0	Switch1	STP
	6.004	Switch1	Switch2	STP
	6.004	Switch1	PC3	STP
	6.005	Switch2	PC0	STP
	6.005	Switch2	PC1	STP

Reset Simulation ☒ Constant Delay Captured to: 6.005 s

Play Controls

Event List Filters - Visible Events

ACL Filter, ARP, BGP, Bluetooth, CAPWAP, CDP, DHCP, DHCPv6, DNS, DTP, EAPOL, EIGRP, EIGRPv6, FTP, H.323, HSRP, HSRPv6, HTTP, HTTPS, ICMP, ICMPv6, IPsec, ISAKMP, IoT, IoT TCP, LACP, LLDP, Meraki, NDP, NETFLOW, NTP, OSPF, OSPFv6, PAgP, POP3, PPP, PPPoE, PTP, RADIUS, REP, RIP, RIPng, RTP, SCCP, SMTP, SNMP, SSH, STP, SYSLOG, TACACS, TCP, TFTP, Telnet, UDP, USB, VTP

Edit Filters Show All/None

Time: 00:13:39.188 PLAY CONTROLS

Scenario 0

New Delete

Toggle PDU List Window

Fire	Last Status	Source	Destination	Type	Color	Time(sec)	Periodic	Num	Edit	Delete
	Successful	PC3	PC1	ICMP		0.000	N	0	(edit)	(delete)

Automatically Choose Connection Type

ENG IN 11:03 04-05-2023