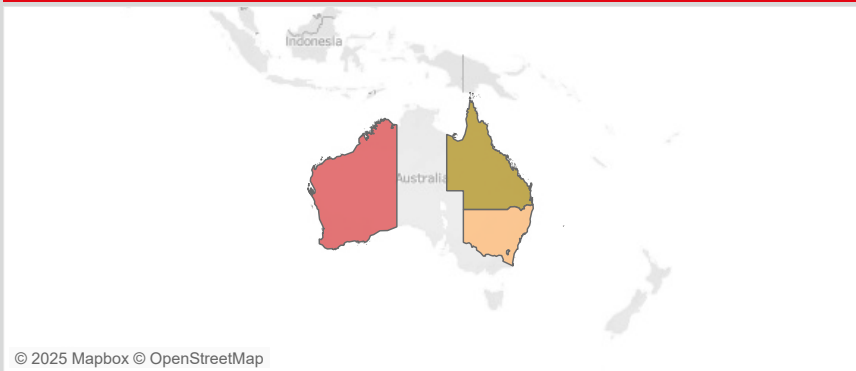


Which one to Volunteer?

Select Charity

ABN	Charity Name		
95640883101	Building Communities (Vic) ..	\$0M	\$72M
89644748096	Fp Education Australia Ltd	\$0M	\$26M
94641582121	Australian Associated Pres..	\$0M	\$19M
67639635224	Building 4.0 Crc Limited	\$0M	\$13M
42640106056	Crc Time Limited	\$0M	\$9M
13639726597	Boab Health And Communi..	\$0M	\$7M
25643825165	Human Services Skills Org..	\$0M	\$5M
95638128355	Ai Group Centre For Educa..	\$0M	\$3M
89639998726	Fronrunners Ltd	\$0M	
49640476786	Accessible Beaches Austral..	\$0M	
		0M	10M 20M 30M 40M 50M 60M 70M 80M


Where it Operates?



© 2025 Mapbox © OpenStreetMap

NSW WA QLD

Staff Count Details



Staff - Casual Staff - Full Time Staff - Part Time Staff - Volunteers

Program Details

Charity Name	Classification	Purpose
Mandate Ministries Pty Ltd	Christianity	Aboriginal And Torres Strait Islander People
		Adults - Aged 25 To Under 65
		Adults - Aged 65 And Over

Select Size

All

Input Number to Display No. of Charities

10

No. of Years in Existence

5

Charity Services

All

Filter by No.of Volunteers(<)

0

Fincncial Report Recieved in Recent Years?
(To know whether Charity is following compliance)

All

Individual Charity Financials

Income Statement of 68165425561 for the period ending 03-04-2023

Chart of Accounts	Amount
Revenue From Government	0
Donations And Bequests	103,047
Revenue From Goods And Services	0
Revenue From Investments	0
All Other Revenue	0
Total Revenue	103,047
Other Income	0
Total Gross Income	103,047
Employee Expenses	18,000
Interest Expenses	0
grants and donations made for use in Australia	0
grants and donations made for use outside Australia	12,599
All Other Expenses	82,797
Total Expenses	113,396
Net Surplus/Deficit	-10,349
Other Comprehensive Income	0
Total Comprehensive Income	0

Balance Sheet for 68165425561 as on 03-04-2023

Chart of Accounts	Amount
Total Current Assets	0
Non-Current Loans Receivable	0
Other Non-Current Assets	0
Total Non-Current Assets	0
Total Assets	55,277
Total Current Liabilities	0
Non-Current Loans Payable	0
Other Non-Current Liabilities	0
Total Non-Current Liabilities	0
Total Liabilities	8,410
Net Assets/Liabilities	46,867

All Charity Financials

All

ABN

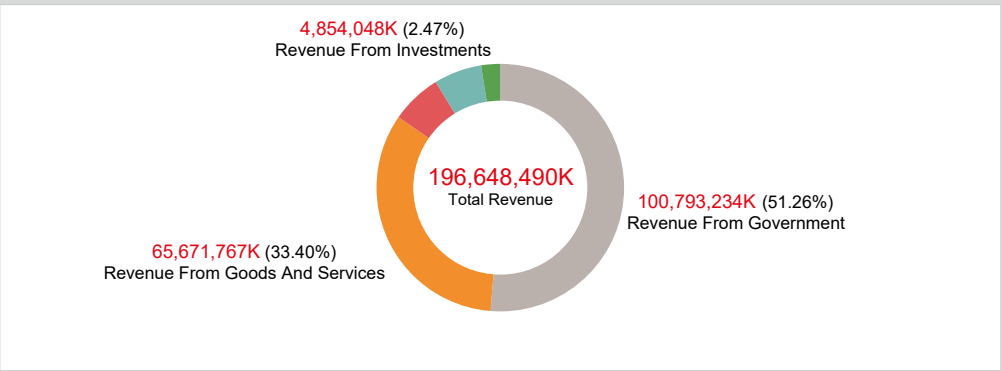
All

Charity Size

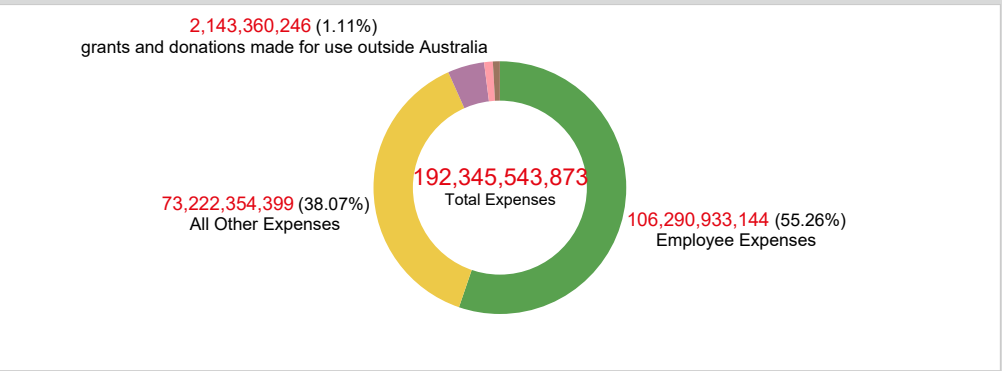
Year of Registration

48,257 Total Registered Charities	196,648,490K Total Revenue	192,270,398K Total Expenses	457,535,895K Total Assets	161,106,156K Total Liabilities	1,122,830 Total Staff	3,482,898 Total Volunteers
--------------------------------------	-------------------------------	--------------------------------	------------------------------	-----------------------------------	--------------------------	-------------------------------

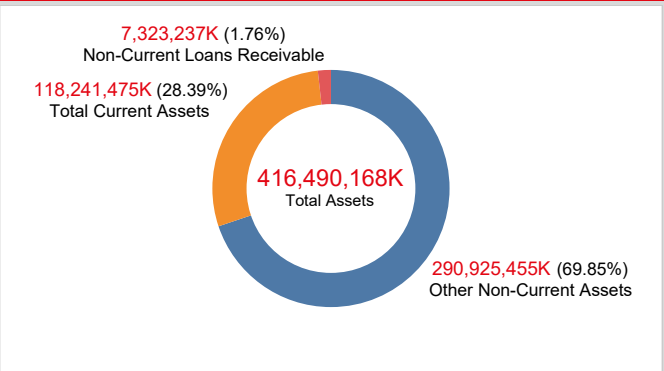
Distribution of Total Revenue



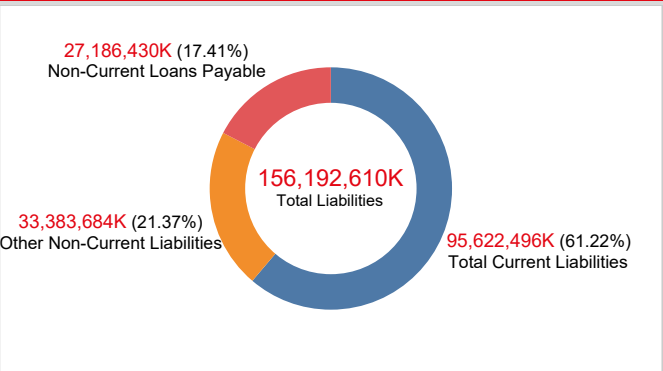
Distribution of Total Expenses



Distribution of Assets



Distribution of Liabilities



Distribution of Total Staff & Volunteers

