

Credit Card Transaction Report

Q4

Q3

Q2

Q1

55M

Total Revenue

45M

Trans Amount

8M

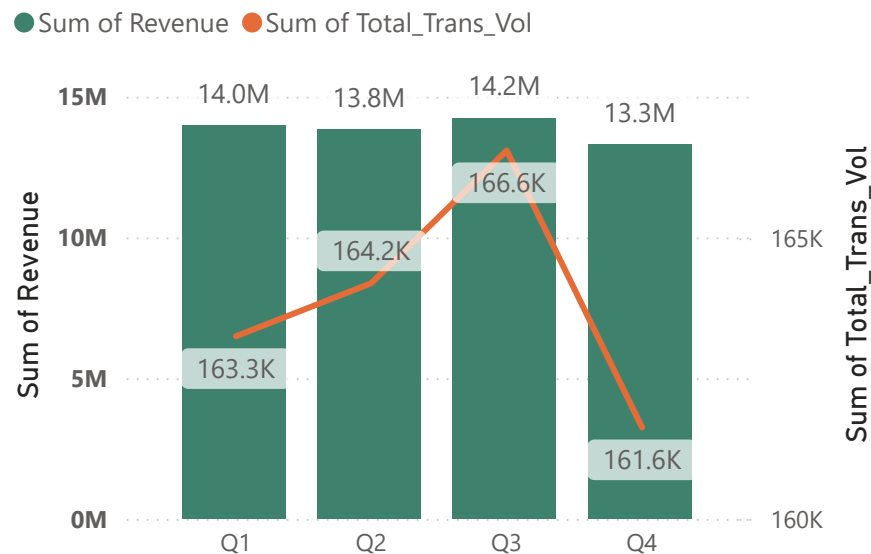
Total Interest

656K

Trans Count

Card_Category	Sum of Revenue	Sum of Total_Trans_Amt	Sum of Interest_Earned
Blue	4,61,39,397.74	36957875	6495888
Silver	55,86,332.28	4586746	812081
Gold	24,54,072.16	2024078	373784
Platinum	11,35,608.05	953314	161629
Total	5,53,15,410.23	44522013	7843382

QTR Revenue and Total Trans Count



Week_Start_Date

All

F

M

Silver

Gold

Blue

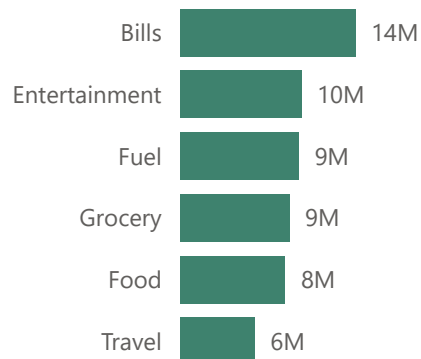
Platinum

Med

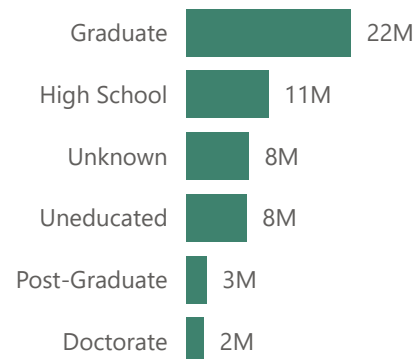
Low

High

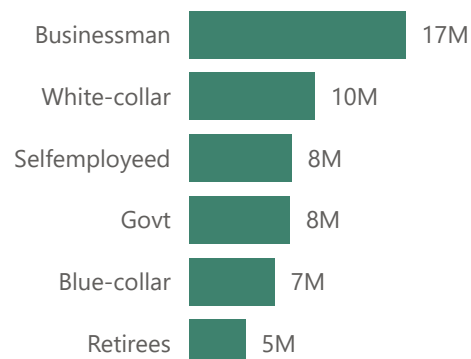
Revenue by exp_type



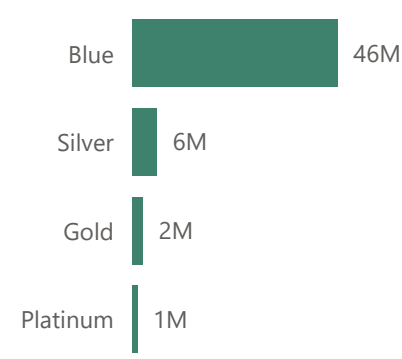
Revenue by edu_lev



Revenue by cust_job



Revenue by card_cat



Revenue by use_chip

